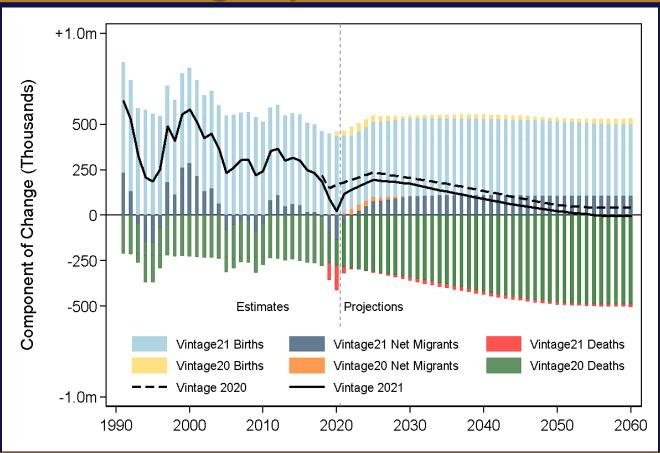


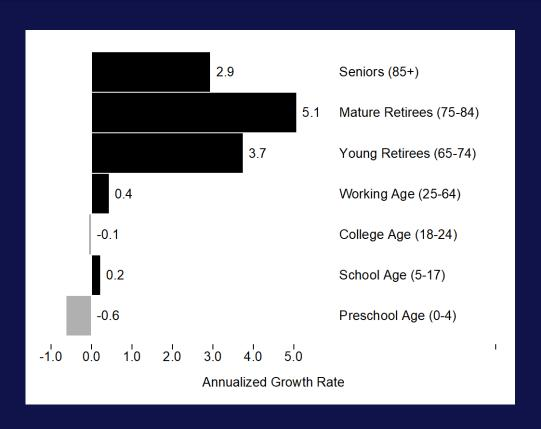
Population Projections and Trends: Components of Change

Walter Schwarm
Chief Demographer

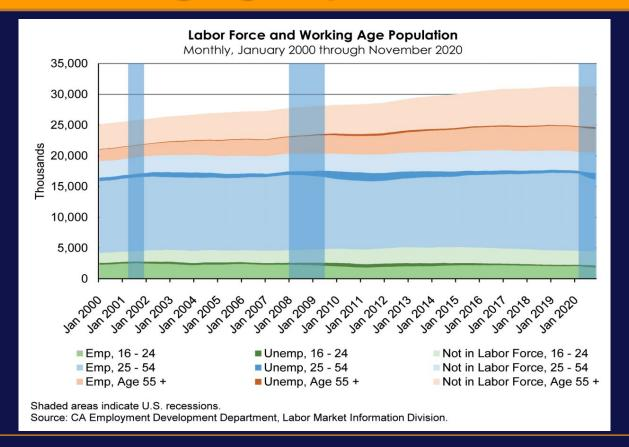
Slowing Population Growth



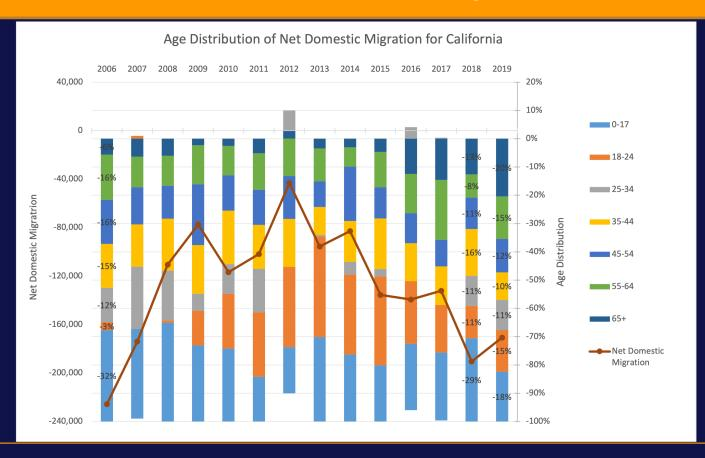
Population Growth 2020-2025



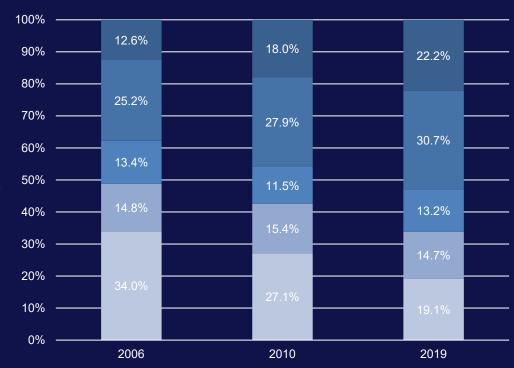
Aging Population



Age Distribution of Net Domestic Migration for California

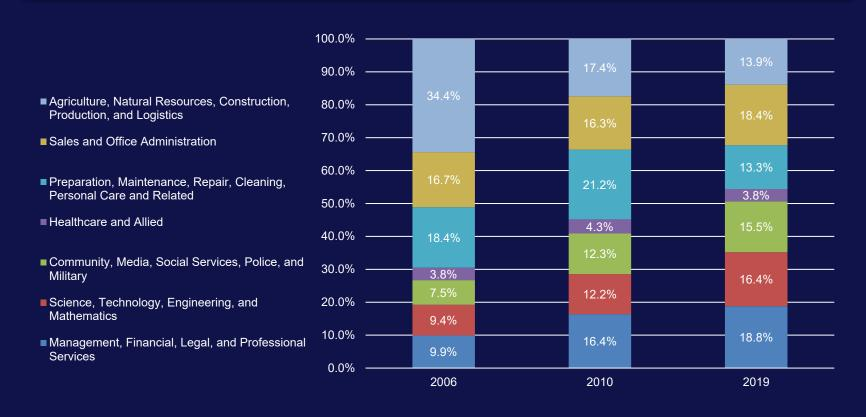


Educational Attainment of CA immigrants Age 25+ 2006, 2010, 2019



- Doctoral/professional degree
- Bachelor degree
- Some college/Associate degree
- High school graduate/GED
- ■Less than high school

Occupations of CA immigrants Age 16+ in Workforce: 2006, 2010, 2019



Population Growth

- Has slowed throughout the 2010s
- Will continue to be below historical norms
 - Fertility declines
 - Mortality increases
 - Immigration?

- COVID-19 effects
 - Negative growth for the first-time year-over-year
 - Excess deaths and immigration processing halt

Pandemic

- Many data sources disrupted by pandemic
 - March CPS (ASEC)
 - ACS follow-up interviews
 - DMV operations
 - DLAC and MVR
 - K-12 enrollment ? And no Average Daily Attendance
 - Effect of stimulus on LF participation.
 - Early/forced retirements

Census 2020 and Differential Privacy

- Demographic Research Page: <u>DRU Discloure Avoidance Page</u>
- Census Page: Census Bureau link



Thank You!

Walter.Schwarm@dof.ca.gov