# Public Health Working Group

March 30, 2017

Rye Baerg
Active Transportation and Special Programs



## Welcome

- Name
- Agency or Organization
- Your favorite
   healthy activity in
   three words or less



## **2017 Working Group Outlook**

- Summer/Fall 2017 Listening Sessions
- Winter 2017 Draft Public Health
   Framework
- Winter 2017/Spring 2018 Local Input Process
- Spring 2019 Official RTP/SCS Outreach

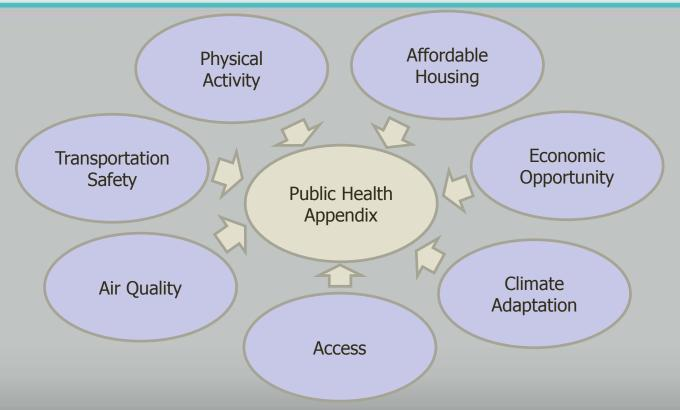
## **Public Health Framework**

- Broad document summarizing Working Group Feedback
- Used for as a base for future outreach with regional stakeholders including sub-regions and county agencies
- Highlight focus areas for SCAG to begin early data collection and analysis

# **Listening Sessions**

- Thematic review of focus areas in the plan
- Discussion of new possible analysis related to each area and identification of data needs
- Discussion of how the Health Analysis in the RTP/SCS can be improved as a planning tool for local jurisdictions and stakeholders

# 2016 RTP/SCS: Public Health Plan Analysis Focus Areas



# **Listening Session Schedule**

- March Economy and Housing
- Summer Climate and Air Quality
- Fall Access and Physical Activity
- Winter Draft Framework

# **Regional Transportation Plan**

- Integrated Land-Use and Transportation Plan
- Developed through "bottoms-up" process that respects city control
- Aims to meet state-adopted GHG reduction targets for 2020, 2035
- First RTP/SCS adopted April 2012
- 2016 RTP/SCS adopted April 2016





# **Public Health Appendix**

- 2016 First time public health was called out in its own section of the plan
- Used existing performance measures
- Relied heavily on statewide data and policy frameworks



## **Health in All Polices**

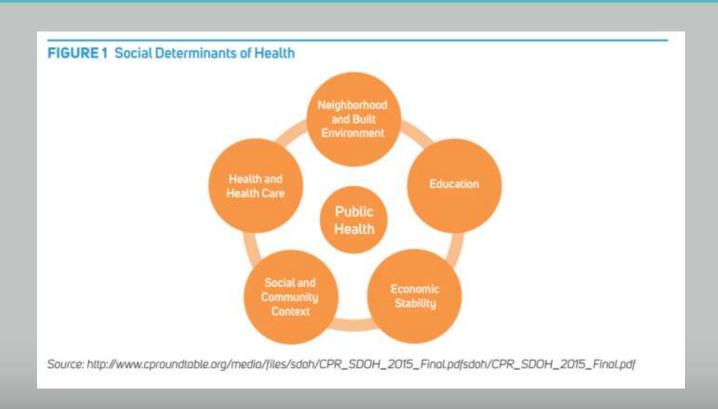
Health in All Policies is a collaborative approach to improving the health of all people by incorporating health, sustainability and equity considerations into decision-making across sectors and policy areas.



Health in All Policies: A Guide for State and Local Governments

Public Health Institute

#### **Public Health Appendix**



## **Performance Measures**

Relevant Performance Measures		Public Health Focus Areas						
Maria.	Date Source	Accessitions	Affordated Heading	Al Golfy	Dinute Adaptation	Tantonia Ventoria	Physical Activity	Sees
Additional jobs supported by improving competitiveness.	Regional Economic Middle REMI					130		
Additional jobs supported by transportation investments	Regional Economic Model REMI					×		
Net consideranto Gross Regional Product	Regunal Economic Model RENE					*		
Criteria poliutant and greenfourse gas emosters	Travel Demand Model/ARS EMEAC Model			×	K1			
Share of grounds in High Guelling Transit Areas (HOTAs)	HTP/SCS sacts-economic small even data	×	×					
Average distance for work and ron- work traps	Travel Charmond House	*						
Percent of class less than 3 miles	Travel Demand Model:	ä					30	
Ware Trip Length Duration	Travel Dismund Model	ж						
Land Consumption	Scenario Planning Model				83			
Mode share of walking and Sicuriting	Travel Demand Hinde							

# **Economic Opportunity**

TABLE 8 Plan Performance - Economic Opportunity\*

Metric	Result of Plan			
Medic	2040 Plan			
Additional annual jobs supported by improving competitiveness	351,000+			
Additional annual jobs supported by transportation investments	188,000+			
Household Savings: Transportation Costs (fuel + auto)	13% less than 2040 Baseline			
Household Savings: Utilities (energy + water)	9% less than 2040 Baseline			

<sup>\*</sup>Please see the Performance Measures Appendix for more information on data sources and methodology used to calculate these outcomes.

# **Affordable Housing**

#### TABLE 5 Plan Performance - Affordable Housing\*

Performance Measures	2040 Plan		
Per Household Transportation Costs (fuel + auto)	13% less than 2040 Baseline		
Per Household Utilities (energy + water)	9% less than 2040 Baseline		
Multifamily homes as percentage of all new home construction	67% Multifamily		

<sup>\*</sup>Please see the Performance Measures Appendix for more information on data sources and methodology used to calculate these outcomes.

# Rye Baerg baerg@scag.ca.gov



# The Social Determinants of Health

March 30, 2017

Meredith Lee, MPH

California Department of Public Health, Office of Health Equity



















#### Overview

- Drivers of Health and Equity
- Health in All Policies
- Opportunities for engagement: State Grants, Programs, Plans, and Guidance





















#### Factors Responsible for Population Health



Health status is determined by:

Health care: 20%

Behaviors: 30%

Social circumstances: 40%

Environment: 10%

Booske et. al. 2010. Different Perspectives for Assigning Weights to Determinants of Health



















## **Drivers of Health and Equity**





















#### Health in All Policies

A collaborative approach to improving the well-being of all people by incorporating health, equity, and sustainability considerations into decision-making across sectors and policy areas.



























## **Health in All Policies**



#### California Health In All Policies Task Force













































#### **Process:**

- Consensus decision-making
- Focus on co-benefits
- Facilitated by California Department of Public Health, in partnership with Public Health Institute





















### Opportunities for Engagement

#### Data, Models, and Analysis

- Integrated Transport and Health Impact Model (<u>ITHIM</u>)
  - Statewide Model Report
- CalBRACE Climate Change and Health Profile Reports
- Healthy Communities Data and Indicators Project (<u>HCI</u>)

#### **Grant Programs**

- Active Transportation Program (Caltrans)
- <u>Transformative Climate Communities</u> (Strategic Growth Council)
- Affordable Housing and Sustainable Communities (Strategic Growth Council)
- <u>Urban Greening Grants Program</u> (CalFIRE)



















### Opportunities for Engagement

#### Guidance

- <u>Title V</u> (California Department of Education)
  - Tuesday, April 4 9am-12pm Fresno
  - Thursday, April 6 1pm-4pm Riverside
- <u>Statewide Housing Assessment</u> (Housing and Community Development

#### **Plans**

- Health in All policies Task Force Active Transportation Action Plan
- 2017 Climate Change Scoping Plan Update: the Proposed Strategy for Achieving California's 2030 Greenhouse Gas Target
- <u>Safeguarding California</u> (Climate Adaptation Plan) (Natural Resources)

#### **Meetings**

- CA Climate Action Team Public Health Workgroup
- Office of Health Equity Advisory Committee Meetings



















# HiAP Task Force Active Transportation Action Plan

#### **Purpose:**

- Support state goals of increasing opportunities for safe and accessible active transportation for <u>all</u> people.
- Reduce GHG emissions
- Promote health and equity

#### **Approach:**

- Multi-agency commitments (15+)
- No new programs improves existing work



















# HiAP Task Force Active Transportation Action Plan Highlights

- 1. Grant-making
- 2. Long-range planning documents
- 3. Disseminate materials
- 4. School environments
- 5. State employees
- 6. Metrics and statewide goal



















#### For more information

Meredith Lee, MPH

Office of Health Equity California Department of Public Health Meredith.lee@cdph.ca.gov



**HiAP Task Force website** 

http://sgc.ca.gov/s hiap.php

Health in All Policies: A Guide for State and Local Governments

http://www.phi.org/resources/?resource=hiapguide



















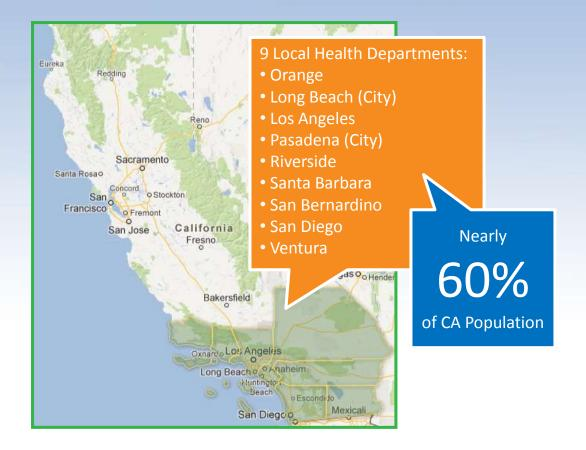
# Economic Opportunity and Health

**Will Dominie** 

3/30/17

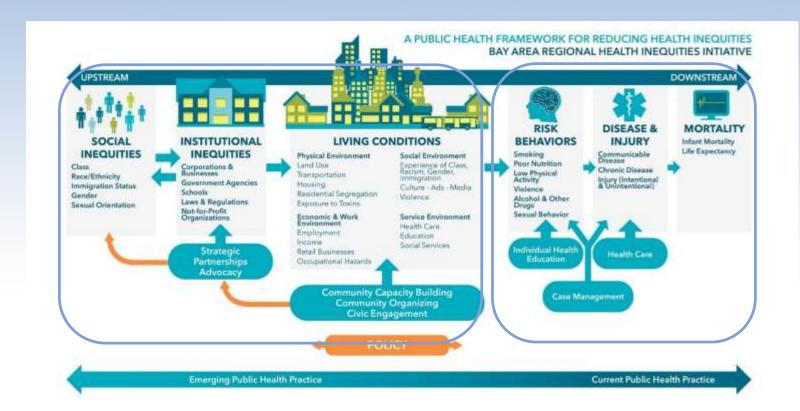
SCAG Public Health Workgroup





#### Public Health Alliance Vision

All Southern California communities are healthy, vibrant and sustainable places to live, work and play.



### **Priority Initiative Partners**

### Healthy Transportation

#### **Initiative Activities**

- Monthly working group calls
- Policy review and guidance
- Best practice establishment and collaboration

- SCAG: Southern California
   Association of Governments
- SANDAG: San Diego
   Association of Governments
- Caltrans
- Metro: Los Angeles
   Metropolitan Transportation
   Agency
- WRCOG: Western Riverside Council of Governments
- OPR: Governor's Office of Planning and Research

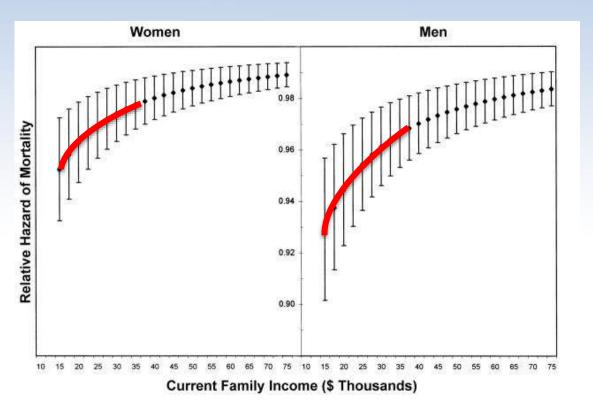
## Economic Opportunity and Health

 Access to income and wealth is one of the most important predictors of a person's health, influencing overall health status, life expectancy, birth weights, cardiovascular diseases, asthma, lead-poisoning, obesity, overweight diabetes and other conditions.

These impacts are especially strong near poverty

## Mortality and Income:

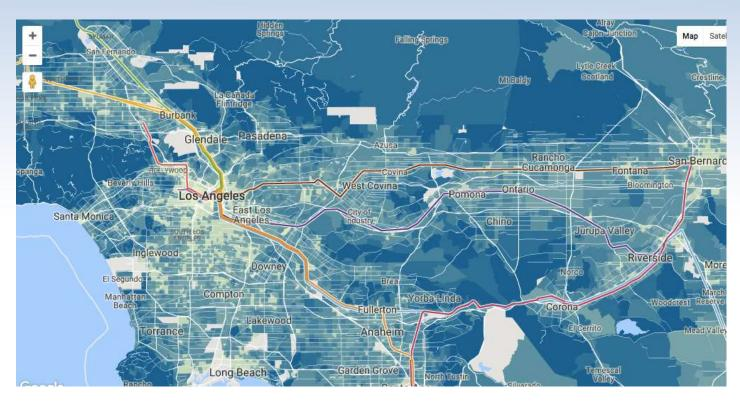
Low-Wage Workers




### Economic Opportunity and Health

- **Basic Resources:** Reliable access to goods and services, including medical care, healthy food, quality housing, and education that help provide opportunities for the future.
- **Stress and Trauma:** Economic opportunity helps people avoid the trauma and chronic stressors of poverty, such as violence and insecure housing, employment and food.
- Stability and Control: Job insecurity can cause depression, anxiety and overall poor health. Workplace control and participation have been linked to better health outcomes.
- **Healthy Activity:** Time to engage with community, cook healthy meals, spend time with family and friends, go to medical appointments, and participate in physical activity and other healthy activities.
- **Healthy Places:** Economic opportunity can make it possible to afford living in places with health-supportive amenities like parks, good schools, employment, clean air, and safe streets.

## The Built Environment and Economic Wellness: Housing and Transportation Cost Burden



## The Built Environment and Economic Wellness: Job Accessibility



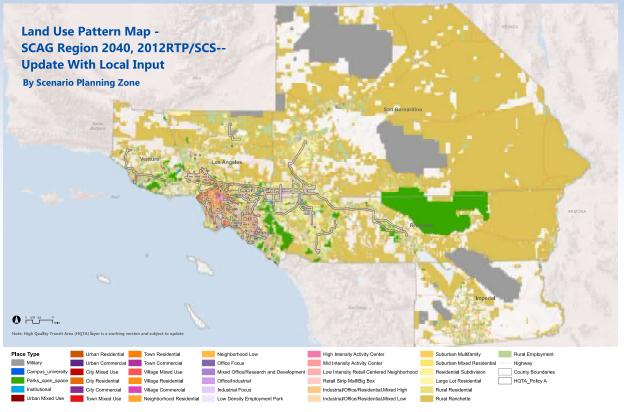
Source: Data Source: US Census 2000 Tiger Line Files, US Census 2000 CTPP Part 2

# The Built Environment and Economic Wellness: Transit Job Creation



Source: Omnitrans

# The Built Environment and Economic Wellness: Industrial and Commercial Jobs



Source: SCAG

# Contact Information:

Will Dominie

Wdominie@PHASoCal.org

510.529.1122

PHASoCal.org

# Affordable Housing is Good for Your Health

Presented by Julie Bornstein
Executive Director
Coachella Valley Housing Coalition







## WHAT IS AFFORDABLE HOUSING?



The government says housing is "affordable" if a family spends no more than 30% of their income to live there.

### WHO NEEDS HOUSING THAT'S AFFORDABLE?



HOUSEHOLDS BELOW POVERTY LEVEL

**Less than** \$13,450

For an individual

People living below poverty level including the elderly and people with disabilities who live on fixed incomes such as Social Security



LOW-WAGE WORKERS

**Less than** \$22,400

For an individual

Childcare providers, nurses aides, bus drivers, retail service people, cashiers, cooks, custodians, farmworkers



LOW-INCOME FAMILIES

\$35,800 -\$51,100

For a family of four

Medical assistants, bookkeepers, social workers, elementary school teachers, electricians, plumbers, paralegals, teachers' aides



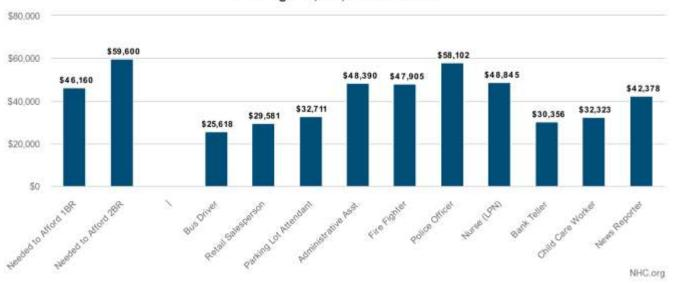
MODERATE-INCOME FAMILIES

> \$51,100 -\$67,500

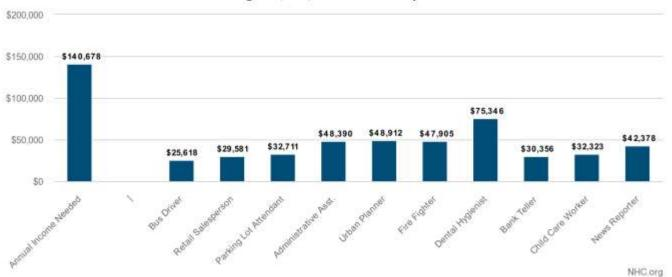
For a family of four

Teachers, public safety workers, architects, physical therapists, computer programmers, dental hygienists

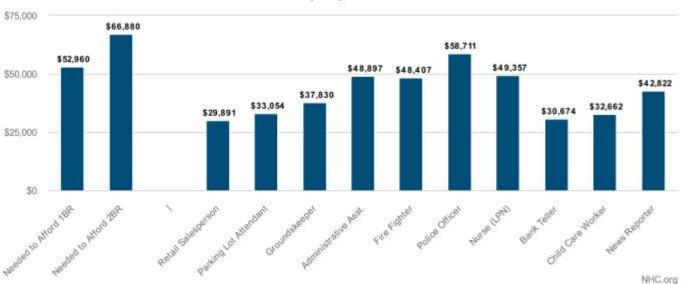
#### Los Angeles, CA, Rental Market



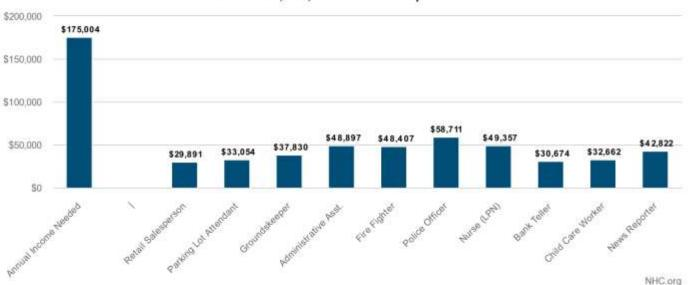
#### Los Angeles, CA, Homeownership Market



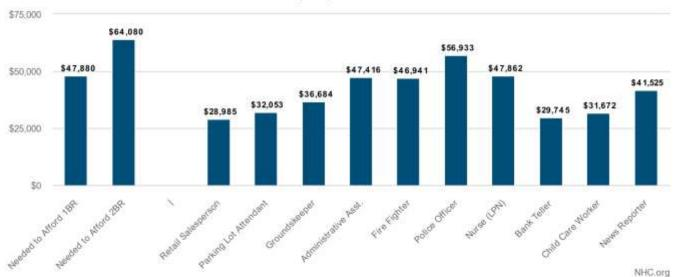
#### Santa Ana, CA, Rental Market



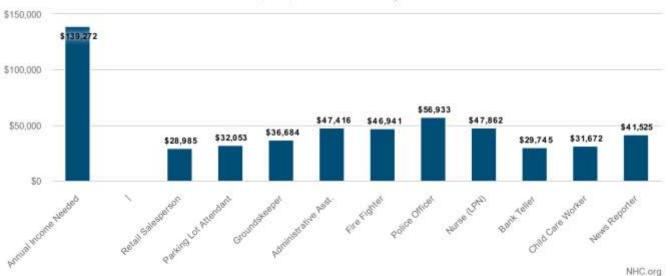
#### Santa Ana, CA, Homeownership Market



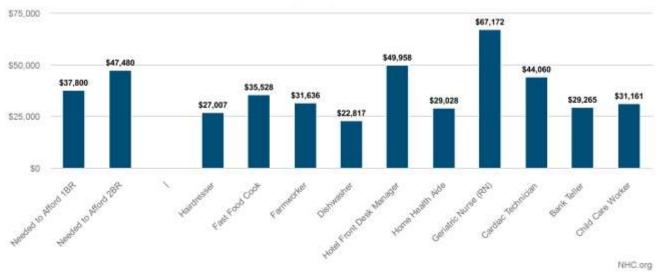
#### Oxnard, CA, Rental Market



#### Oxnard, CA, Homeownership Market



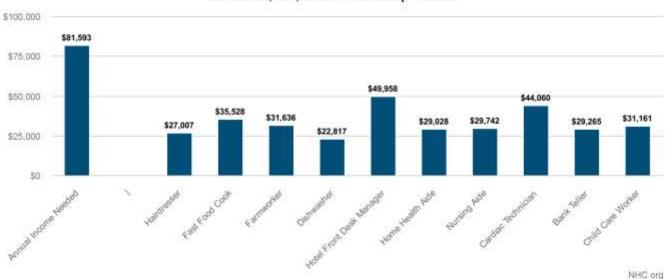




California's minimum wage is: \$10.50 per hour

A full-time worker earning minimum wage in California makes \$21,840 in 52 weeks.

#### Riverside, CA, Homeownership Market



# HOW DO WE MEET THE HOUSING NEEDS OF LOW-INCOME HOUSEHOLDS?

California

3rd

Highest Housing Wage in the nation

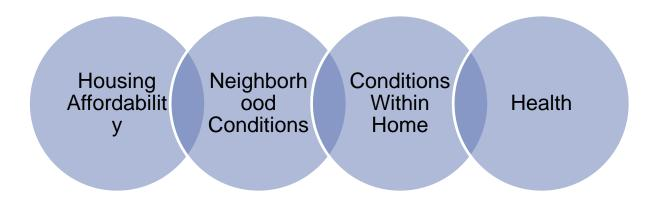
\$28.59/hr

Required to afford a 2 BDR Unit

114<sub>/wk</sub>

Hours of work needed at the minimum wage (to afford 2 BDR Unit)

### HOUSING INFLUENCES HEALTH IN MANY WAYS



#### THE IMPACTS OF AFFORDABLE HOUSING ON HEALTH

 Affordable housing can improve health outcomes by freeing up family resources for nutritious food and health care expenditures

By providing families

greater residential

stability, affordable

housing can reduce

stress and related


adverse health

outcomes

and individuals with

- Well-constructed and well-maintained affordable housing can reduce health problems associated with poor-quality housing
- By alleviating crowding, affordable housing can reduce exposure to stressors and infectious disease
- Stable, affordable housing may improve health outcomes for individuals with chronic illnesses by providing an efficient platform for health care delivery
- Access to affordable housing allows survivors of domestic violence to escape abusive homes, which can improve mental health and physical safety

# OTHER INTER-RELATED ASPECTS OF AFFORDABLE HOUSING AND ITS LINK TO HEALTH



- ■Physiological health (e.g., lead, radon, mold, extreme temperatures),
- ■Psychological health (e.g., noise, inadequate light), and safety (e.g., falls, fires).
- ■Physical neighborhood attributes affect health by facilitating (or impairing) walkability/bike-ability, proximity to traffic, and access to public transportation, parks and fresh fruits and vegetables.
- ■Social and community attributes, such as segregation and the concentration of poverty, also have an impact on health.

#### HOUSING AFFORDABILITY + HEALTH

### Affordability of housing has clear implications for health:

- The shortage of affordable housing limits families' and individuals choices about where they live, often relegating lower-income families to substandard housing in unsafe, overcrowded neighborhoods with higher rates of poverty and fewer resources for health promotion
- The financial burden of unaffordable housing can prevent families from meeting other basic needs including nutrition and health care
- High housing payments, along with rising utility costs, force some families to choose between heating, cooling, eating, and filling prescriptions.



Substandard housing conditions such as water leaks, poor ventilation, dirty carpets and pest infestation can lead to an increase in mold, mites and other allergens associated with poor health.

# Multi-Family Housing Development

- 34 apartment communities developed
- More than 2,600 rental units provide housing for more than 7,500 people



Wolff Waters Place Apartments La Quinta, CA



Villa Hermosa Apartments
Indio. CA

## **Our Multi-Family Housing Communities**



Coyote Run Apartments
Palm Springs, CA
Completed 1993
140 units
Large Families



Geel Place Apartments
Riverside, CA
Completed 2004
45 units
Special Needs

# Single-Family Housing Development

More than 1,904
 single-family homes
 have been completed
 to date through the
 Mutual Self-Help
 Housing Program



Sunset Springs
Desert Hot Springs, CA


## **Single-Family Housing Communities**





The Mutual Self-Help Housing Program builds communities based on a shared commitment of hard work, mutual support, and lifelong bonds of community.

# Homeownership through the Mutual Self-Help Housing Program



A group of 10 to 12 families working together for 10-12 months, for 40 hours per week or 1,600 hours

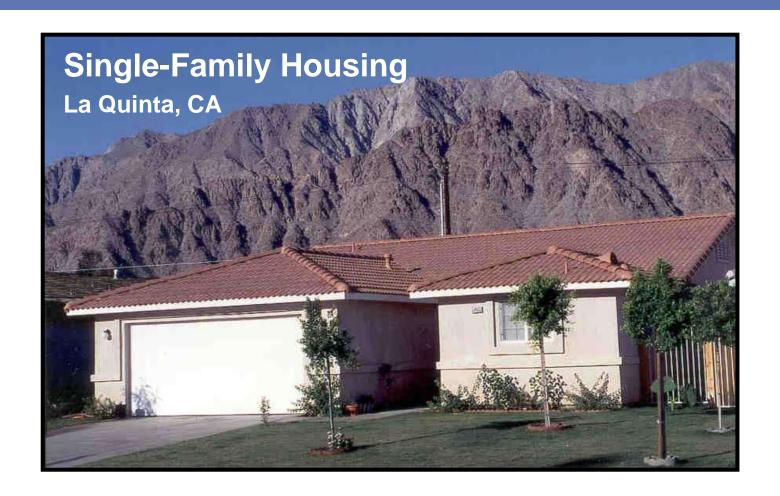
**Sweat Equity Equivalent to Down Payment** 

Benefits
Sense of community pride



Families frame, roof, install windows, paint, and landscape, acquiring valuable construction skills that may come in handy if they ever need to undertake minor home improvements.





# **Resident Services**

CVHC also connects its residents to a pipeline of Resident Services programs by partnering with the best providers in the field in an effort to bring a myriad of opportunities that enrich the lives of the people living in its housing.

## -- Resident Services





- 8 Early Childhood Education Centers
- 11 After-School Kids Clubs
- 6 STEM Lego Robotics Programs
- 10 Computer Instruction + Technology Centers
- Ballet Folklórico Dance Instruction
- Mariachi Music Instruction
- Summer Youth Tennis Camp
- High School Diploma + GED Program for Adults
- ESL Classes + Community Gardens
- Housing Counseling + Financial Education
- Credit/Debt Counseling + Credit Report Reviews
- Civic Engagement
- Field Trips
- **■**Community Gardens
- ■Wellness for Youth and Seniors

# John F. Mealey College Scholarship Fund

scholarships for undergraduate and graduate students







Breaking the cycle of poverty through education and scholarship support

# WAYS IN WHICH CVHC STRIVES TO MEET THE HOUSING NEEDS OF LOW-INCOME HOUSEHOLDS

#### THROUGH EXPERTISE

- Real Estate Acquisition
- New Construction
- Rehabilitation & Preservation
- Inclusionary Housing
- Energy Efficient Housing

#### **VARIOUS HOUSING TYPES**

- Homeownership
- Rental Housing
- Migrant Farmworker
- Farmworkers
- Housing for Seniors
- Veterans
- Special Needs

#### **RESIDENT SERVICES**

- High School Diploma Program
- Community Gardens
- Playgrounds + Parks
- Wellness for Seniors
- Cultural Music + Dance Classes
- English as a Second Language

#### **HUMAN DEVELOPMENT**

- After School Programs
- Homework Assistance
- Tutoring & Life Skills
- Computer Technology
- Physical Recreation
- Head Start + Pre-School Centers
- Full-Day Child Care

#### **ECONOMIC SELF-SUFFICIENCY**

- Financial Education/Literacy
- Asset-building Tools
- Pathway to Homeownership
- Credit Repair
- Financial Capability
- Online Credit/Homeownership Education

# HOW DO WE MEET THE HOUSING NEEDS OF LOW-INCOME HOUSEHOLDS?

- Plan appropriately: The housing element of the General Plan; the Housing Elements of each city; density bonuses, inclusionary zoning
- Land Contributions: vacant land, abandoned properties, adaptive reuse
- Permitting concessions: process, fees, waivers
- Financial investments: Remaining RDA, CDBG funds, Bonds, Sales tax set-asides
- Collaboration: Health Care, School Districts, Transportation partnerships



## Connect with us!

www.cvhc.org www.facebook.com/CVHousing

(760) 347-3157

45701 Monroe Street, Suite G Indio, CA 92201



# **Department of Public Health Community Outreach and Innovation**

## Vision2BActive

Scott Rigsby Public Health Program Manager March 30, 2017



### **Countywide Vision**

- What is the Countywide Vision?
- Create and amazing place to live, work, and play
- 10 Elements or Focus Areas




- Public Health is charged with implementing the wellness element Countywide Vision
- Healthy Communities and Community Vital Signs (CVS)
- CVS was specifically created to support this

- Most County adults and youth are not receiving the recommended amount of physical activity
- County Administrative Office in partnership with Public Health



## **Promote Physical Activity**:

- Provides long term health benefits
- Helps Prevent
  - Strokes
  - High blood pressure
  - Heart disease
- Increases mental health
- Decreases anxiety





#### BE ACTIVE IN SAN BERNARDINO COUNTY

Most San Bernaedico County adults and youths don't get the recommended amount of physical activity.

150 minotes a week for adults and 60 minutes a day for youths. Regular physical activity can produce a waterly of long term health benefits for people of all ages, backgrounds and abilities. Vision2BActive is a campaign designed to help improve wellness shroughout San Bernardino County by encouraging residents to increase their physical activity and connecting them to many opportunities to be active. Visit www.Vision2BActive.com.







# **Thank You!**

