

IMPACT OF COVID-19 ON THE CALIFORNIA **ECONOMY**

Somjita Mitra California Department of Finance 31st ANNUAL DEMOGRAPHIC WORKSHOP

ACCELERATING PLANNING TO CATCH UP TO 215T CENTURY DEMOGRAPHICS

PART 1

THURSDAY, JUNE 11, 2020

PART 2

THURSDAY, JUNE 18, 2020



June 18, 2020

California's Economic Outlook in January



Unemployment at record lows



Almost 10 years of consecutive job growth



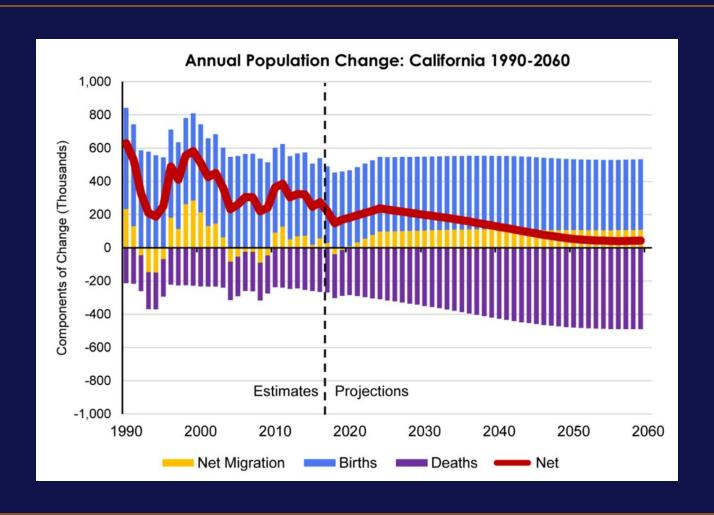
1 out of 7 new U.S. jobs in California

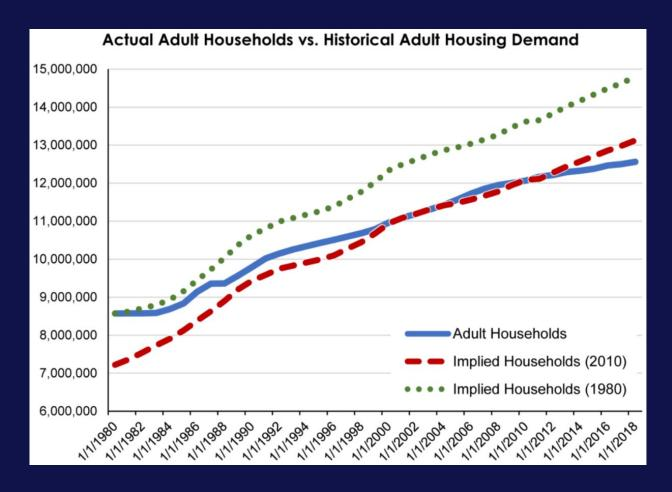


5th largest economy in the world



Projected budget surplus \$5.6 billion





COVID-19



January 20, 2020 -- first U.S. case



January 26, 2020 -- first California case



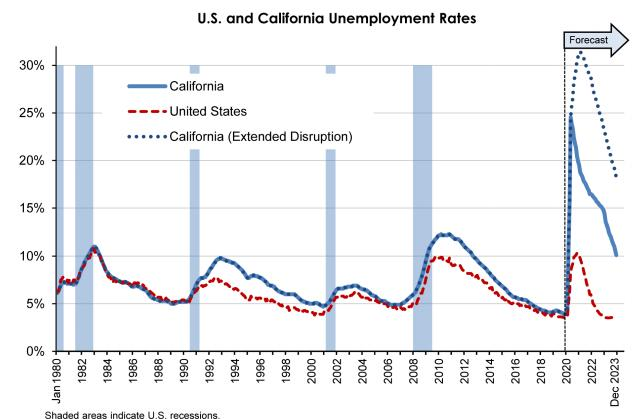
March 11, 2020 -- global pandemic declared by WHO



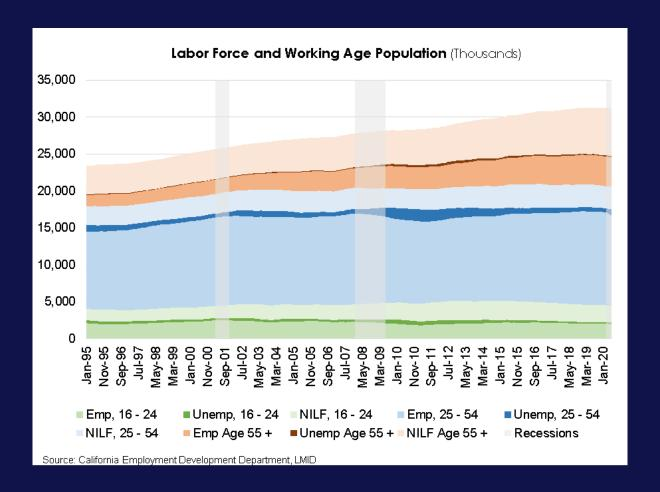
March 19, 2020 – California stay-at-home order

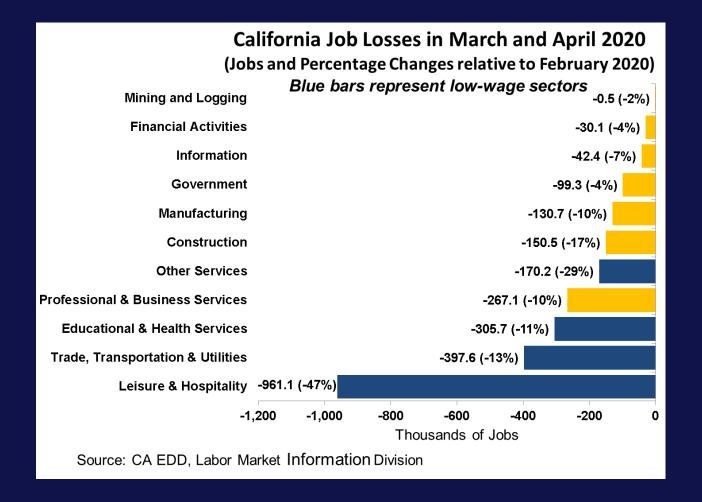


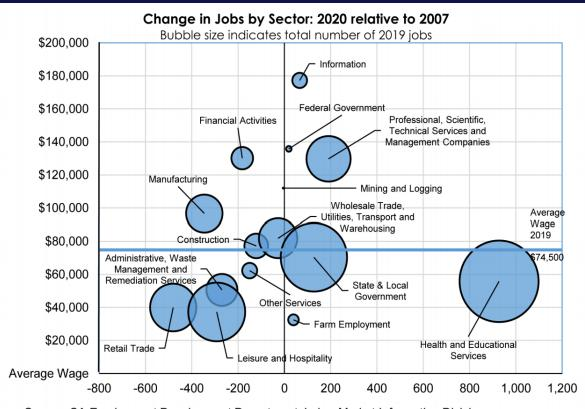
Through June 15, 2020 – 2.2M cases in the U.S. with over 118K deaths (over 150K cases and 5K deaths in California)



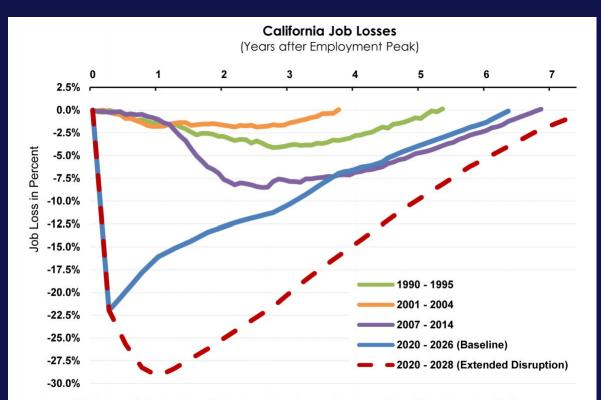
Source: U.S. Bureau of Labor Statistics; CA Employment Development Department, Labor Market Information Division; CA Department of Finance, May Revision Forecast.



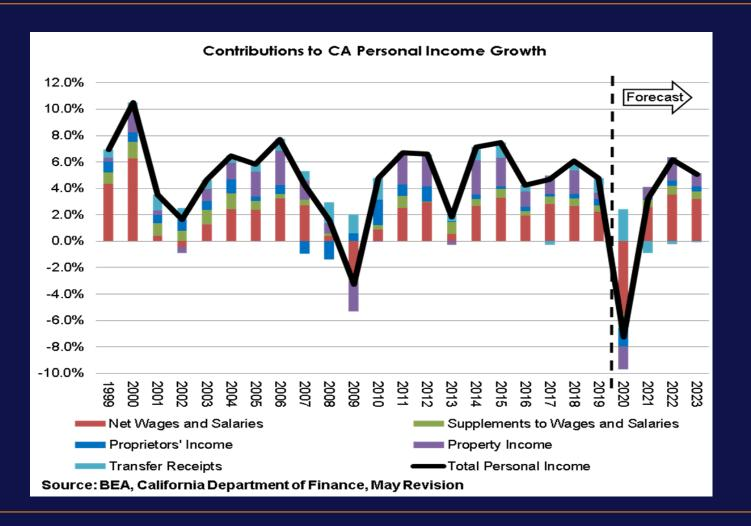




Source: CA Employment Development Department, Labor Market Information Division; CA Department of Finance, May Revision Forecast.



Source: U.S. Bureau of Labor Statistics; CA Employment Development Department, Labor Market Information Division; CA Department of Finance, May Revision Forecast.



Long-Term Revenue Forecast — Three Largest Sources

(General Fund Revenue — Dollars in Billions)

							Average Year-Over-Year
	2018-19	2019-20	2020-21	2021-22	2022-23	2023-24	Growth
Personal Income Tax	\$99.2	\$94.8	\$76.8	\$76.8	\$81.4	\$87.7	-1.9%
Sales and Use Tax	\$26.1	\$24.9	\$20.6	\$23.7	\$24.6	\$25.4	0.0%
Corporation Tax	\$14.1	\$13.9	\$16.6	\$15.9	\$16.0	\$14.9	1.6%
Total	\$139.4	\$133.6	\$114.0	\$116.4	\$122.0	\$128.0	-1.4%
Growth	6.4%	-4.2%	-14.6%	2.1%	4.8%	4.9%	

Note: Numbers may not add due to rounding.

Source: California Department of Finance, May Revision Forecast

Key Conclusions for Forecast



Recovery is gradual, measured and restrained

Fundamental changes in business operations

- Continuing Risks
- Extended Shutdown Scenario

Thanks!

somjita.mitra@dof.ca.gov