PRB INFORM EMPOWER ADVANCE

2020 Census Undercount Risk

Beth Jarosz @DataGeekB

June 11, 2020

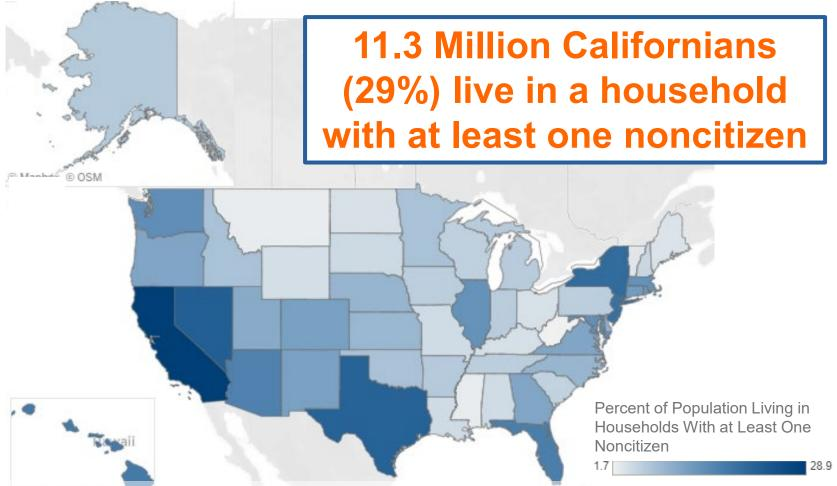
POPULATION REFERENCE BUREAU | www.prb.org



Today is a good day to be counted! Share this with folks who have demonstrated for justice.

Not being included in the #2020Census is where disinvestment starts. Voting without the \$\$ for programs or the power to pick our leaders. If we ignore it, well..

Citizenship question controversy raised undercount risk.



Source: PRB: "Citizenship Question Risks a 2020 Census Undercount in Every State, Especially Among Children." https://www.prb.org/citizenship-question-risks-a-2020-census-undercount-in-every-state-especially-among-children/

of houby the Marshal of the a success District (or Territory) of the publication



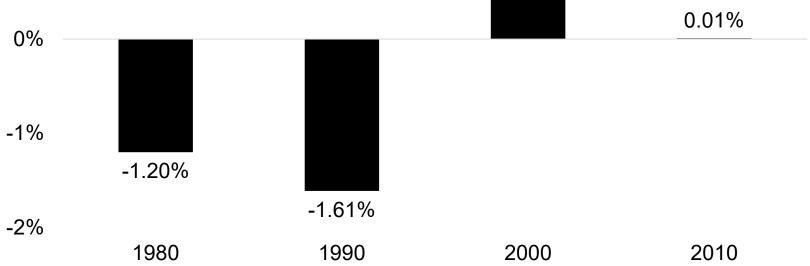
		1000	1	d-12-43	SLA	VES.	-	100	is as a m	of Miss	NE THIN	(13/2)	, KIRTH	的7.1%	PR	EE C	OLOR	ED P	ERSO	NS.		177		100000	WHITE	PER	soxs inclu	ded in the	SLAVES AND C	OLORED PER-
MALES.				FEMALES.						MALES.					FEMALES.						1	•	1 1	4 2	5 5	\$ 5				
Under ten years of	Of ton and under streenly-four.	Of twenty-four and under thirty-six.	Of thirty-six and under sity-five.	Of fifty-five and un- der one hundred.	Of one headred and upwards.	Under ten years of age.	Of ten and under twenty-four.	Of twenty-four and under thirty-six.	Of thirty-six and under fifty-five.	Of fifty-five and un- der one hundred.	Of one hundred and upwards.	Under ten years of age.	Of ten and under twenty-four.	Of twenty-four and under thirty-six.	Of thirty-six and under fifty-five.	Of fifty-fire and up- der one hundred.	Of one hundred and operards.	Under ten years of age.	Of ten and under twenty-four.	Of twenty-four and under thirty-six.	Of thirty-six and under fifty-five.	Of fifty-five and un- der one hundred.	Of one hundred and upwards.	TOTAL.	he are Deaf and Demb, under fearlests years of age.	age of fourteen and under twenty-free	to are Deaf and Danis, of treatly-free and operation	JENS Presigners not many rational	to are Beaf and Brank, of the age of featreen and under twenty-fire. The are Beaf and Danak, under baseless years of age.	he are blind. are deaf and Bouch, of the age of twenty-free and up-
ier 10	10 to 24	24 10 36	39 10 33	33 to 100	100, &c.	under 10	10 to 24	24 to 36	36 to 55	55 to 100	100, &c.	under 10	10 to 24	24 to 36	36 to 55	55 to 100	100,&c.	under 10	10 to 24	84 to 36	36 to 55	55 to 100	100, &c.	F 1 - 14 (48)	undr 14 1	4 to 21	25, &c		undr 14 14 to 25	25, hc.
	1	1				100	1		mar.		,		1745		100								1	9	13	-			many.	
4	3	1	2			2	,	,		- 1					/-									11	2					
	1	3							1			,				1 1							•	5						
						-			1								- 1							100					2017	
	1					1			3		12						1	1			1.			8			No.	1	1900	
	/		1.	1		2	3			Y	1			1				212			1	1		14		5	1	de	mail.	
				X					3	in.		2								1		1		4	6	10	and a	mile	121	
							(1)																	3			1	N.	1	
-												2			1	5.		3			1			7						1
																								7						
1	,																						1	10		Tage of the same o	1	1	E 123	
4	3	,				5	4	,	,															28			TOTAL SECTION			
4			N. Arrest			-	7	1	1.			2								0				8			1000	1	1	1
1				1			/		0		0.00	1913								1		5		8		3		1	in the	
		di in	1 13					127.77	354.5	103			100	85.3	SETTION	3.2		T. IV	C	- 2		- N	1					250		2

1830 Census records

Image: https://www.census.gov/history/www/through_the_decades/questionnaires/1830_2.html

Where are we today? Goal is complete count. Overall accuracy has improved.

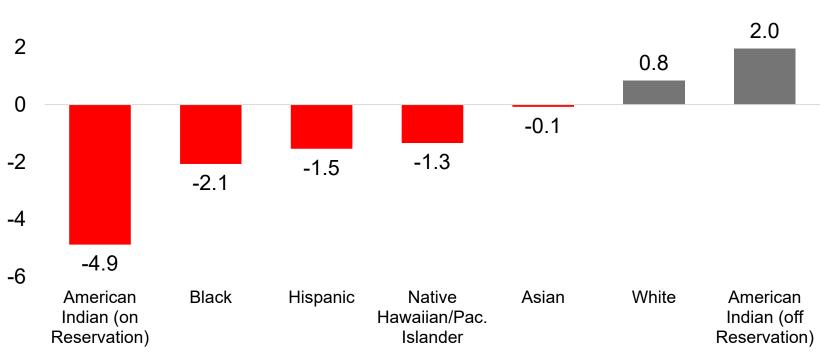




Source: U.S. Census Bureau. Census Bureau Releases Estimates of Undercount and Overcount in the 2010 Census: https://www.census.gov/newsroom/releases/archives/2010_census/cb12-95.html

Despite systems to ensure complete count, communities of color are disproportionately undercounted.

2010 Census Net Undercount Rate, Nationwide



Source: U.S. Census Bureau. "Census Coverage Measurement Estimation Report" https://www.census.gov/coverage_measurement/pdfs/g01.pdf

A disproportionate share of young Black and Latinx children (ages 0-4) live in census tracts with very-high-risk of undercount

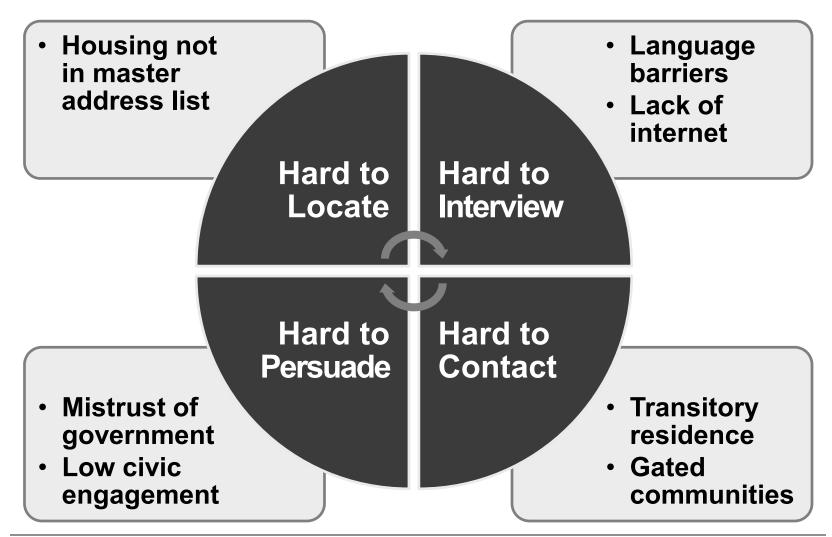
	Percent in census tracts with a very high risk of undercounting
All children	young children 25
Hispanic/Latino	38
Black alone	48
Asian alone	28
American Indian/Alaska Native alone	31
Native Hawaiian and Other Pacific Islander alone	31
Non-Hispanic White alone	9
Two or more races	22

Notes: The percentage shown includes all children living in counties with at least 5,000 children under age 5 in the 2010 Census and in tracts within those counties with at least 25 children under age 5 in the 2013-2017 American Community Survey. Regarding "Hispanic/Latino," Hispanics can be of any race, so they are also included in the other racial categories with the exception of White alone.

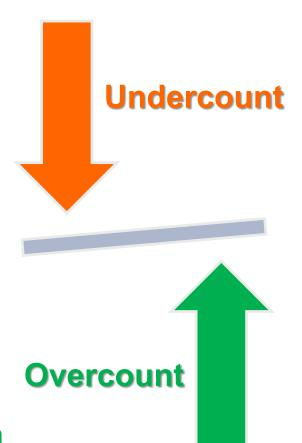
Sources: PRB analysis of data from the U.S. Census Bureau; Revised 2018 Experimental Demographic Analysis Estimates; and 2013-2017 and 2014-2018 American Community Surveys.

More info: https://www.prb.org/why-are-so-many-young-children-undercounted-in-the-u-s-census/

What may increase undercount risk?

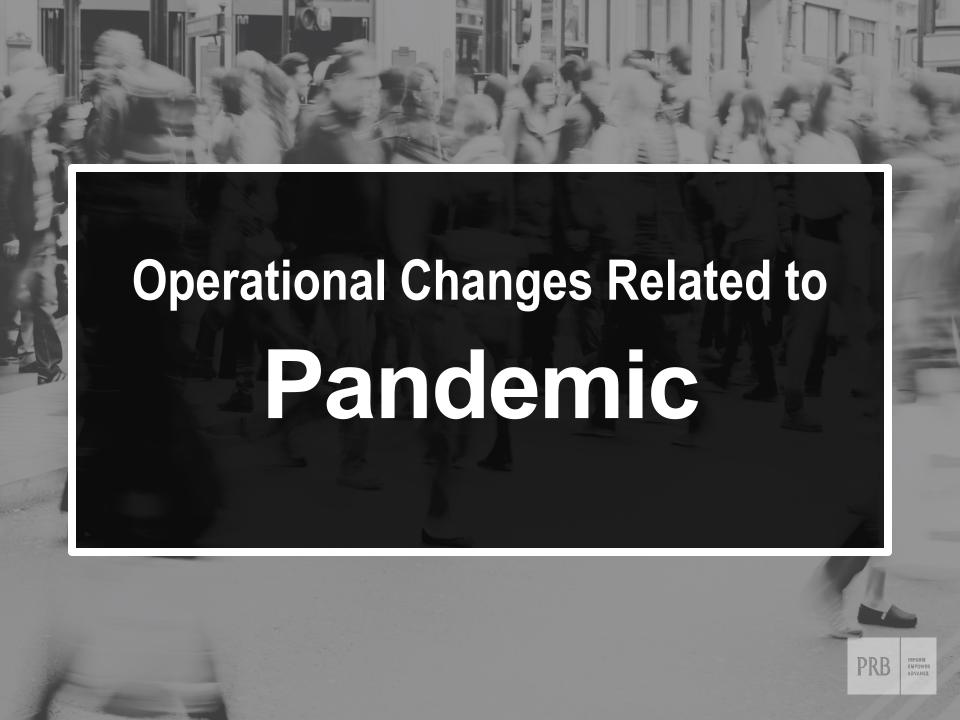


(A few) Ways to reduce undercount and overcount:



- Complete Count Committees
- Community partnerships
- Advertising
- Language assistance
- Enumerating at known unsheltered locations

- Clear instructions
- Deduplication



2020 Census operations have changed









College students missed? Double-counted? Counted in wrong place? Decreased funding?

Complete count efforts have been affected.

- In-person events postponed or cancelled
- Less contact with trusted voices
- More targeted marketing via social media (and maybe(?) more eyes on that marketing)



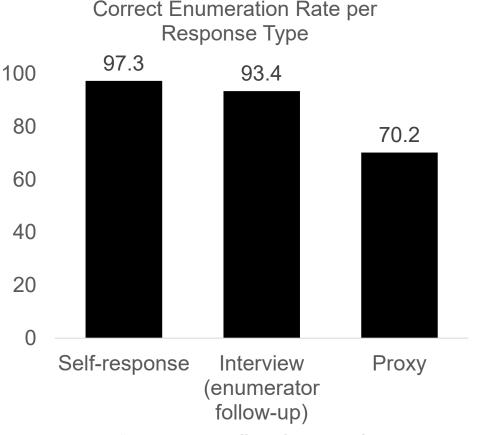
How will household self-response be affected?

- Will more households self-respond online, over the phone, or by mail because they are under "stay at home" orders?
 - Could reduce nonresponse followup workload
 - Could improve data quality
 - Or will fewer self-respond?
 - Could result in less coverage, higher undercount rates, and lower data quality

Quality declines if household does not self-respond.

If household does not self-respond:

- Enumerator attempts interview
- Enumerator tries to collect proxy response (from neighbor)
- Impute characteristics for whole household



Source: J.Brown M.Heggeness S.Dorinski L.Warren M.Yi. 2019. "Predicting the Effect of Adding a Citizenship Question to the 2020 Census." https://www.census.gov/content/dam/Census/newsroom/press-kits/2019/paa/20190405%20journal%20paper%20presentation.pdf

Nonresponse Followup (NRFU) has been delayed.

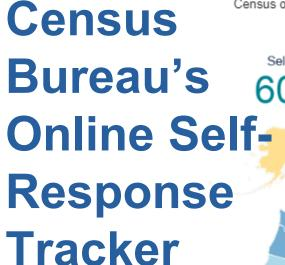
- High unemployment may increase potential pool of workers
 - Will people be afraid to work as enumerators?
 - Will people open their doors to enumerators even with masks and other protective measures?

2020 Census Self-Response by State

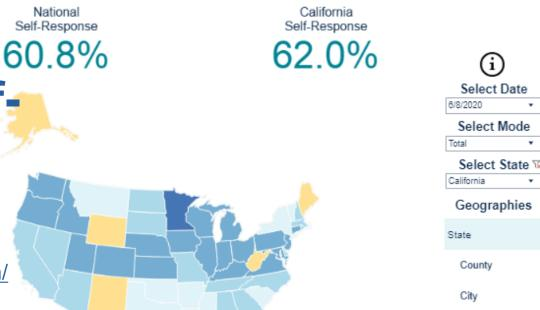
Click icon to open or close the share menu

> Congressional District Town and Township Tribal Area

This map features self-response rates from households that responded to the 2020 Census online, by mail, or by phone. Rates can be viewed in <u>rankings here.</u>



https://2020census.gov/en/response-rates.html

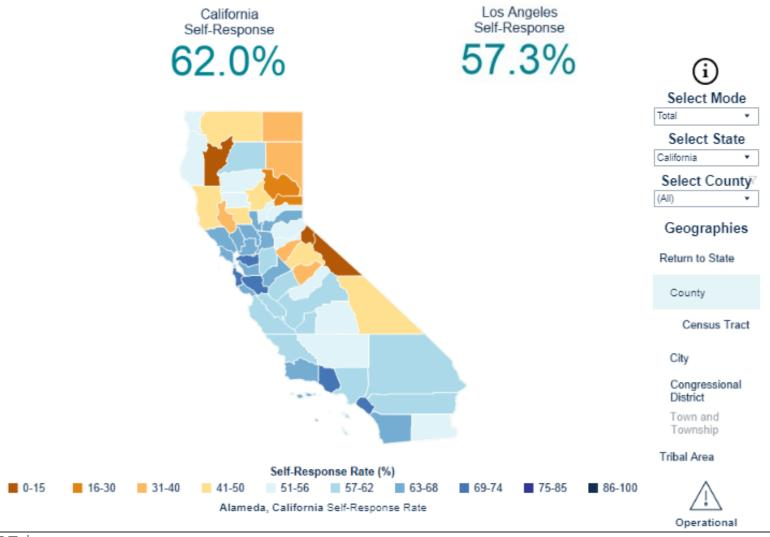




Self-Response by County

Click icon to open or close the share menu

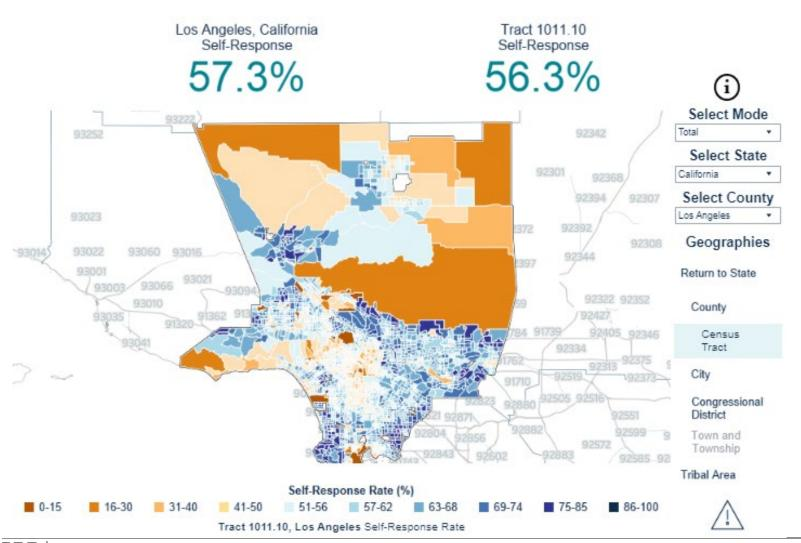
This map features self-response rates from households that responded to the 2020 Census online, by mail, or by phone. Rates can be viewed in <u>rankings here.</u>



Self-Response by Census Tract

Click icon to open or

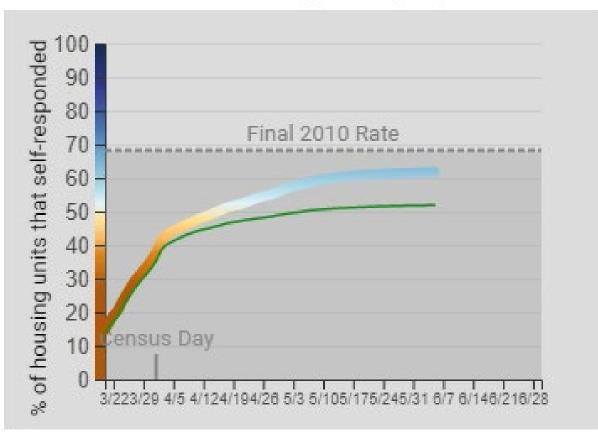
This map features self-response rates from households that responded to the 2020 Census online, by mail, or by phone. Rates can be viewed in <u>rankings here.</u>



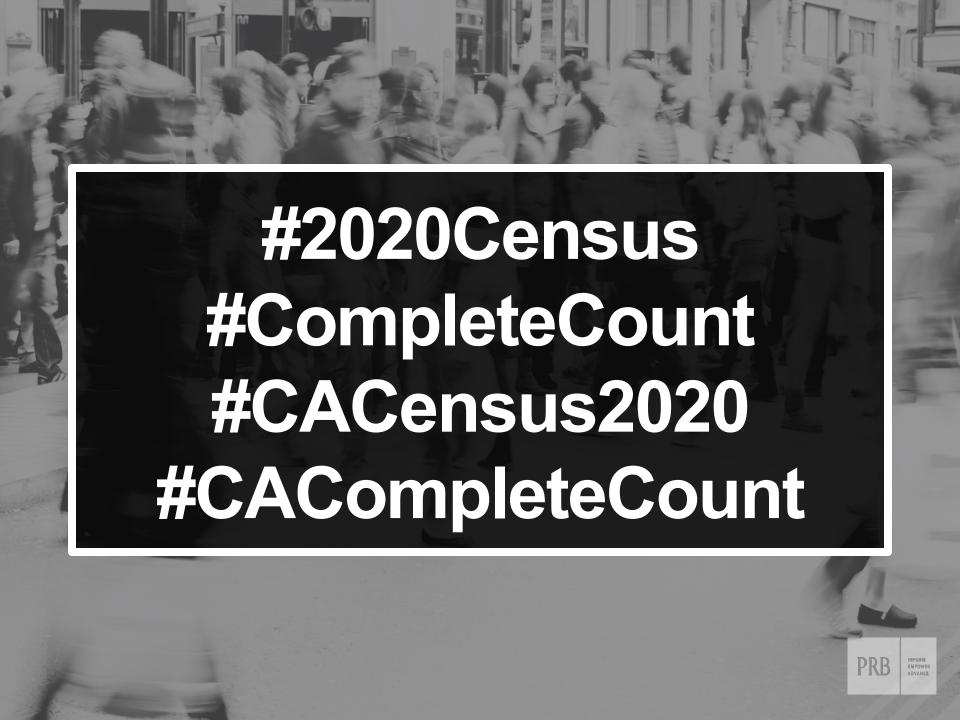
California response rate:

61.8% 68.2% (as of 6/5/2020) (2010 final self-response)

2020 Self-Response by Day



Data on real-time response rates, historical response rates, and undercount risk (incl PRB's child undercount risk assessment).
Source: CUNY Mapping Service at the Center for Urban Research, CUNY Graduate Center https://www.censushardtocountmaps2020.us/





Where People Are Counted



What about people who have more than one address? Or no address?

People who are...

- Military
- In correctional institutions
- Students
- Temporarily away from home on April 1
- Children/youth in joint custody arrangements
- Owners of vacation/second homes
- Homeless or unsheltered

General rule of thumb...

Where do you live and sleep most of the time?

General rule of thumb...

Where do you live and sleep *most of the time*?

If there is no "most," where are you on April 1, 2020?

ALL the details...

2020 Census Residence Rules

https://www.census.gov/content/dam/Census/programssurveys/decennial/2020-census/2020-Census-Residence-Criteria.pdf

Brief explainer

https://www.prb.org/how-does-the-u-s-census-bureau-count-peoplewho-have-more-than-one-address/

Residence Rules:

Correctional Facilities

Prisoners and Juveniles in correctional Residential Placement (still) counted at place of incarceration Group quarters data will be distributed for redistricting



Image: https://flic.kr/p/daGQCN

Residence Rules:

Colleges and Boarding Schools

Even if on break on April 1, 2020, students...

- In university-run housing = count at their dorm/housing
- Living in off-campus residence = count at that off campus residence
- Living with parent/guardian = count at that address
- Studying abroad = overseas, not counted

Boarding school students count at parental home.

Residence Rules:

More Than One Address

- Adult Residential Treatment Centers
- Multiple-residence populations
 - Children/youth in joint custody
 - Vacation homes and seasonal residences
 - Etc...

General rule of thumb...

Where do you live and sleep *most of the time*?

If there is no "most," where are you on April 1, 2020?

- Housing Units Self Response
 - Invitation letter or letter plus census form
 - Online, over the phone, by mail
 - At mobile locations with or without Census ID
- Housing Units Nonresponse Followup (NRFU)
 - In-person visit from enumerator
 - Filling in based on info from neighbors

"Nudges" to Help Count Everyone

How many people were living or staying in this house, apartment, or mobile home on April 1, 2020?							
Num	ber of people =						
	ere there any <u>additional</u> people staying here on April 1, 2020 at you <u>did not include</u> in Question 1?						
М	ark 🗶 all that apply.						
	Children, related or unrelated, such as newborn babies, grandchildren, or foster children						
	Relatives, such as adult children, cousins, or in-laws						
	Nonrelatives, such as roommates or live-in babysitters						
	People staying here temporarily						
	No additional neonle						

- Housing Units
- Group Quarters
 - University-run housing
 - Electronic response
 - Paper list delivered to enumerator
 - Individual Census Questionnaires to students
 - Nursing Homes, etc.
 - Electronic Response Data Transfer (eResponse)
 - Paper Response Data
 - Facility Self-Enumeration
 - Drop-Off/Pickup of Questionnaire
 - In-Person Interview

- Housing Units
- Group Quarters
- Homeless/unsheltered

- Homeless/unsheltered
 - Service-based enumeration
 - Outdoor locations (under bridges, parks, etc.)
 - Transitory locations (campgrounds, hotels, etc.)



Image: https://flic.kr/p/DHqxfL