The Show Must Go On: LAUSD Planning and Response During COVID-19

Afternoon Roundtable Presentation USC/SCAG 31st Annual Demographic Workshop

"The Show Must Go On: LAUSD Planning and Response During COVID-19"

Mary Ehrenthal Prichard, Demographic Research and Planning Analyst II

LAUSD Master Planning and Demographics Unit Vincent Maffei, Interim Director June 18, 2020

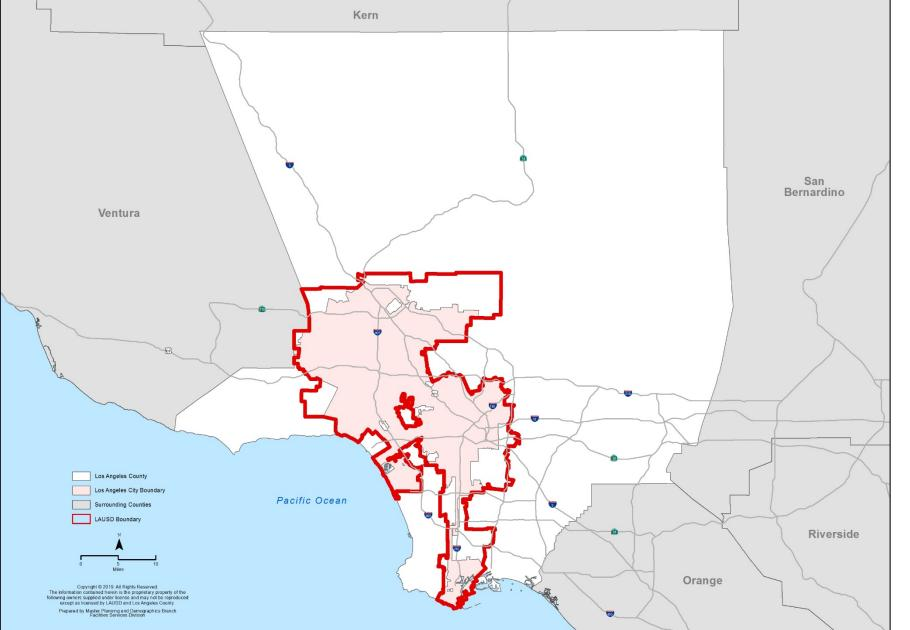


Los Angeles County, Los Angeles Unified School District and Surrounding Counties








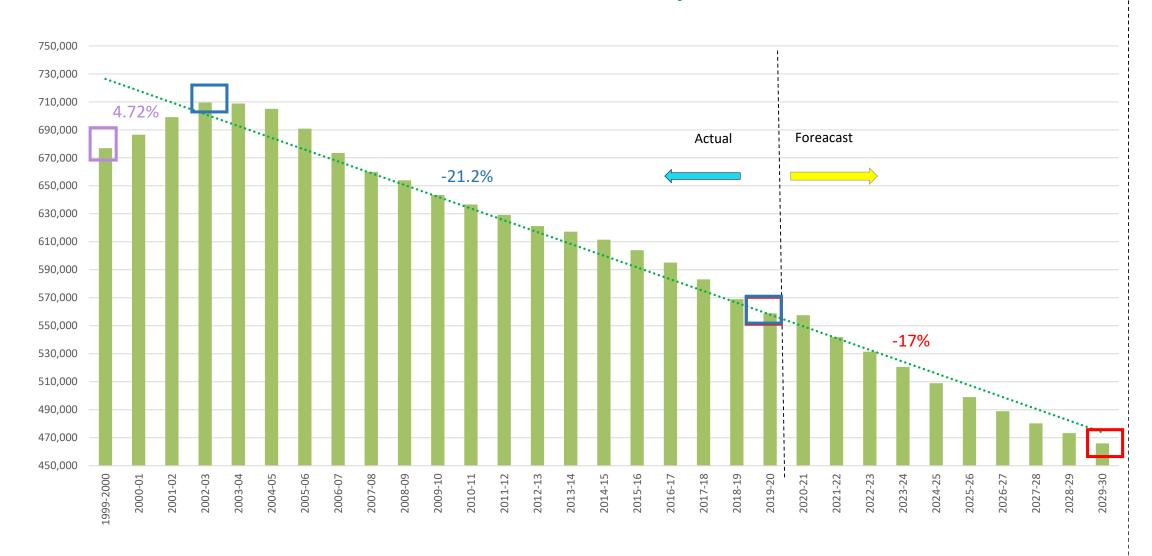




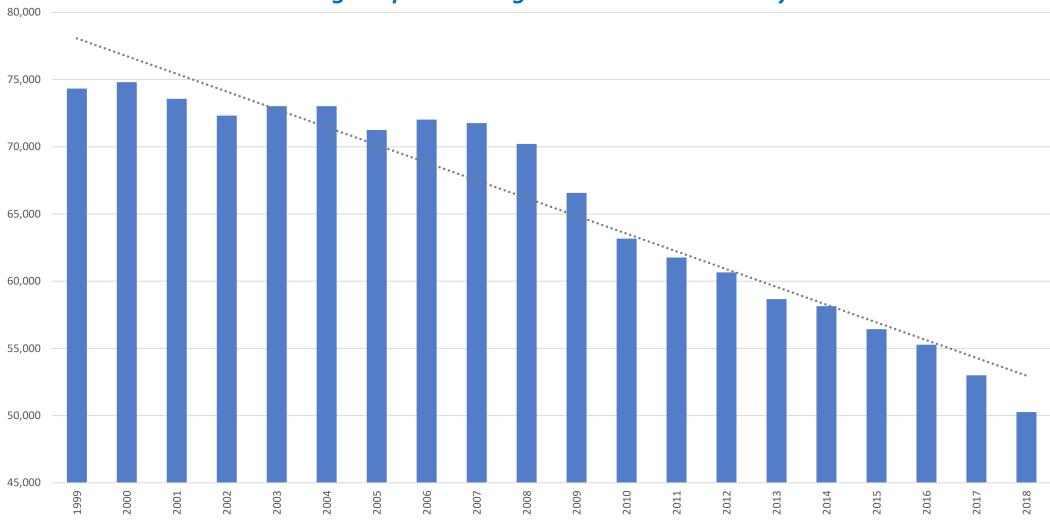




LAUSD K-12 Graded Enrollment: History & Forecast



Live Births Among People Residing Inside LAUSD Boundary



California Department Public, Health Center for Health Statistics and Informatics (CHSI), Live births by Residential Address. Processed by Master Planning and Demographics, LAUSD.



Electronic School Enrollment Forecast Process

Table A: Fall 2019 Norm Day Enrollment

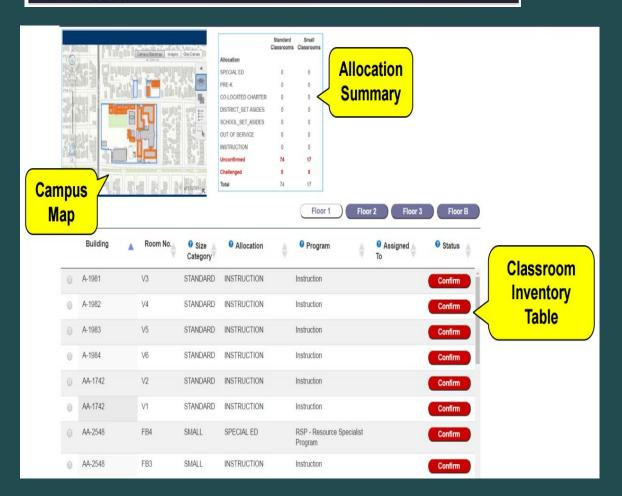
| | RPO | | | | TRAVELER | | | | | | |
|-------|------------|----------|--------|----------------|----------|-----|-------|-------|---------------|-------|-------|
| Grade | Resident 0 | Permit 0 | Open 0 | RPO Subtotal 0 | PWT 0 | CAP | SAT 0 | PSC 0 | TRAV Subtotal | UNK 0 | Total |
| TK | 0 | 0 | 0 | 0 | 0 | 0 | 0 | 0 | 0 | 0 | 0 |
| KG | 19 | 3 | 3 | 25 | 0 | 0 | 0 | 0 | 0 | 0 | 25 |
| 1 | 18 | 6 | 1 | 25 | 0 | 0 | 0 | 0 | 0 | 0 | 25 |
| 2 | 16 | 2 | 0 | 18 | 0 | 0 | 0 | 0 | 0 | 0 | 18 |
| 3 | 30 | 3 | 0 | 33 | 0 | 0 | 0 | 0 | 0 | 0 | 33 |
| 4 | 26 | 4 | 1 | 31 | 0 | 0 | 0 | 0 | 0 | 0 | 31 |
| 5 | 22 | 4 | 2 | 28 | 0 | 0 | 0 | 0 | 0 | 0 | 28 |
| 6 | 19 | 3 | 1 | 23 | 0 | 0 | 0 | 0 | 0 | 0 | 23 |
| Total | 150 | 25 | 8 | 183 | 0 | 0 | 0 | 0 | 0 | 0 | 183 |

Table B: Forecast for Fall 2020 Norm Day Enrollment

| | | | | TRAVELER | | | | | | |
|-------|-------------------|------|------------|----------|-----|-----|-----|---------------|-----|-------|
| Grade | Non-OE/Non-Trav 0 | Open | Subtotal 0 | PWT | CAP | SAT | PSC | TRAV Subtotal | UNK | Total |
| TK | 0 | 0 | 0 | 0 | 0 | 0 | 0 | 0 | 0 | 0 |
| KG | 22 | 0 | 22 | 0 | 0 | 0 | 0 | 0 | 0 | 22 |
| 1 | 16 | 3 | 19 | 0 | 0 | 0 | 0 | 0 | 0 | 19 |
| 2 | 21 | 1 | 22 | 0 | 0 | 0 | 0 | 0 | 0 | 22 |
| 3 | 16 | 0 | 16 | 0 | 0 | 0 | 0 | 0 | 0 | 16 |
| 4 | 31 | 0 | 31 | 0 | 0 | 0 | 0 | 0 | 0 | 31 |
| 5 | 30 | 1 | 31 | 0 | 0 | 0 | 0 | 0 | 0 | 31 |
| 6 | 21 | 2 | 23 | 0 | 0 | 0 | 0 | 0 | 0 | 23 |
| Total | 157 | 7 | 164 | 0 | 0 | 0 | 0 | 0 | 0 | 164 |



Electronic Capacity Assessment Review Process





LAUSD COVID-19 Los Angeles County Cases

TOTAL CASES/DEATHS

UNITED STATES (ESTADOS UNIDOS)

CONFIRMED

2,063,812

▲ 25,468 Since Yesterday

DEATHS

115,271

▲ 646 Since Yesterday

CALIFORNIA

CONFIRMED

148,855

▲ 3,212 Since Yesterday

DEATHS

5,063

▲ 74 Since Yesterday

LA COUNTY (CONDADO DE LA)

CONFIRMED

DEATHS

▲ 3 Since Yesterday

69,382

▲ 18 Since Yesterday

*Los Angeles County Cases Only-

*Los Angeles County Cases Only-



TOTAL CASES BY DATE CONFIRMED CASES BY AGE RANGES 180,000 May Cumulative Cases (Cases) New Cases (Nuevos cases) TOTAL DE CASOS POR FECHA CASES DEATHS TESTS CONFIRMED CASES BY AGE RANGES C18 years old 6.26% CASOS CONFIRMADOS POR RANGOS DE EDAD *Los Angeles County Cases Only-excluding Long Beach and Pasadena AGE RANGES

LA COUNTY CASES BY CITY/COMMUNITY

City of Agoura Hills

Total Cases (Total de casos): 38

City of Alhambra

Total Cases (Total de casos): 286

City of Arcadia

Total Cases (Total de casos): 106

City of Artesia

Total Cases (Total de casos): 59

City of Azusa

Total Cases (Total de casos): 273

City of Baldwin Park

Total Cases (Total de casos): 494



LAST UPDATED AS OF

6/14/2020, 6:30 PM

ÚLTIMA ACTUALIZACIÓN A PARTIR DE

Source (Fuente): CDC.gov, COVID19.ca.gov, Los Angeles County

Department of Public Health

*These numbers are subject to change based on further investigation (Estos

Resident School Identifier

Instructions:

In the search field below, please enter a question. Please be sure to include the A applicable (i.e. St, Ave, Blvd, etc.); Suffix example of this suggested formatting wo include the appropriate ordinal suffix (i.e. fractions added to the house number. If y address, please try this alternative searc

To identify the LAUSD Board District you re For questions regarding Resident School Idea

1414 w Vernon

1414 W Vernon Ave, Los Angeles, CA, 9006

1414 W Vernon St, Bells, TX, 75414, USA

1414 W Vernon Ave, Joliet, IL, 60435, USA

1414 W Vernon Rd, Farwell, MI, 48622, USA

1414 W Vernon Church Rd, Winston Salem.

Results for address: 1414 W Vernon Ave, Los Angeles, California, 90062

If the above search result is not the intended address, please select the 'Show more results' link, if displayed within the map area. Additionally, please verify your search entry following the instructions listed above.

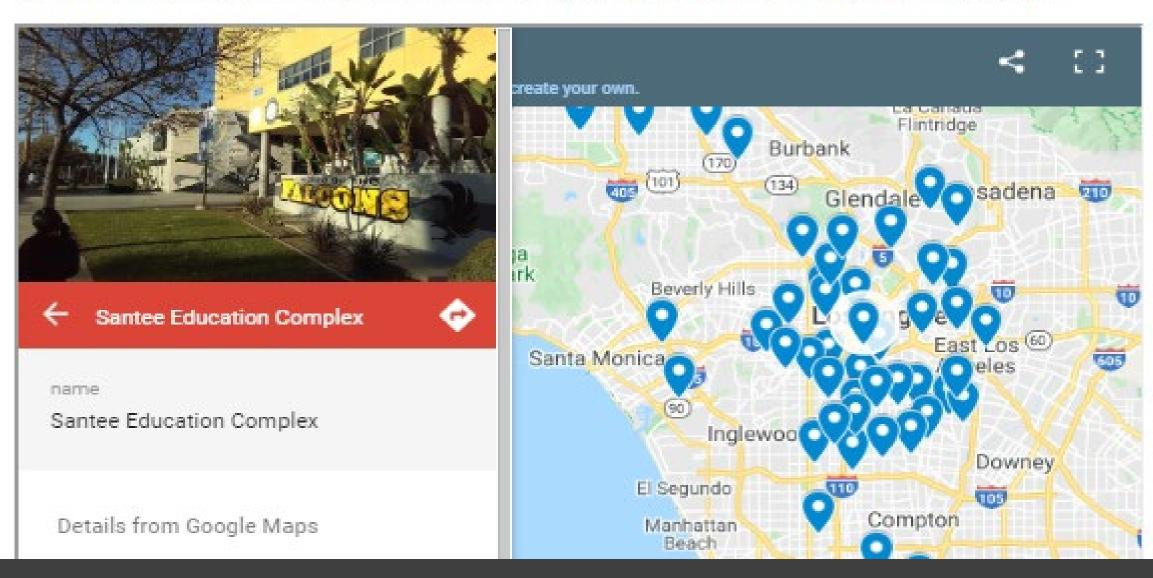
The resident LAUSD School assignments listed below are in effect for this school year and are applicable to students currently eligible to enroll. School attendance boundaries are subject to change as warranted by shifts and growth in student population, by opening of new schools and the reopening of closed schools, and as deemed necessary by LAUSD. Information about schools with boundary changes effective in the upcoming school year and the areas affected by the changes is available on the <u>Boundary Change Information Page</u>.

| CAMPUS | LOCN | SCHOOL NAME | GRADES | | LOCAL DISTRICT | BOARD DISTRICT | ADDRESS | PHONE |
|--------|------|--|--------|---|-------------------|-------------------|--|--------------|
| | 2819 | Normandie Avenue Elementary DL Two-Way Im Spanish | K-5 | SCHOOL IN CHOICE AREA SEE NOTE(S) BELOW ²¹⁸ | C | 1 | 4505 S RAYMOND AVE, LOS ANGELES, CA 90037 | 323-294-5171 |
| Α | 6868 | Barack Obama Global Preparation Academy | 6-8 | ASSIGNED RESIDENT SCHOOL | С | 1 | 1700 W 46TH ST, LOS ANGELES, CA 90062 | 323-421-1700 |
| В | 5630 | Normandie Avenue Elementary | K-5 | ASSIGNED RESIDENT SCHOOL | С | 1 | 4505 S RAYMOND AVE, LOS ANGELES, CA 90037 | 323-294-5171 |
| С | 8743 | Manual Arts Senior High | 9-12 | ASSIGNED RESIDENT SCHOOL | С | 1 | 4131 S VERMONT AVE, LOS ANGELES, CA 90037 | 323-846-7300 |

²¹⁸Normandie Avenue Elementary offers a Two-Way Spanish Language Immersion program. For further information regarding program availability and enrollment policies, please contact the school directly.

MENUL

To find the closest Grab & Go Food Center, see the map below or check the list of centers on this page.



Summary

- A fundamental question for the District is how to "put on the show"- to provide equitable access to education safely and effectively in these times of COVID-19 and with social distancing and other safety measures in place.
- MPD is working with District decision-makers to respond to the pandemic by: developing alternative service delivery methods; delivering current and relevant data-driven enrollment and capacity analysis; creating GIS-based mapping and analysis; and managing accurate source data underlying District applications.
- MPD has to also be open for "business as usual". This includes producing enrollment and birth projections (demand), analyzing operational capacity at school sites (supply), attendance boundary and resident area analysis and management, and GIS analysis and mapping.
- The LAUSD is only one of the many public agencies tasked with the responsibility to unwaveringly provide the people of California with essential services. Most especially in times such as these, we as public servants must serve the public good by making sure that "The Show Must Go On"!