

# Quick-Build Projects for Roadway Safety and Complete Streets

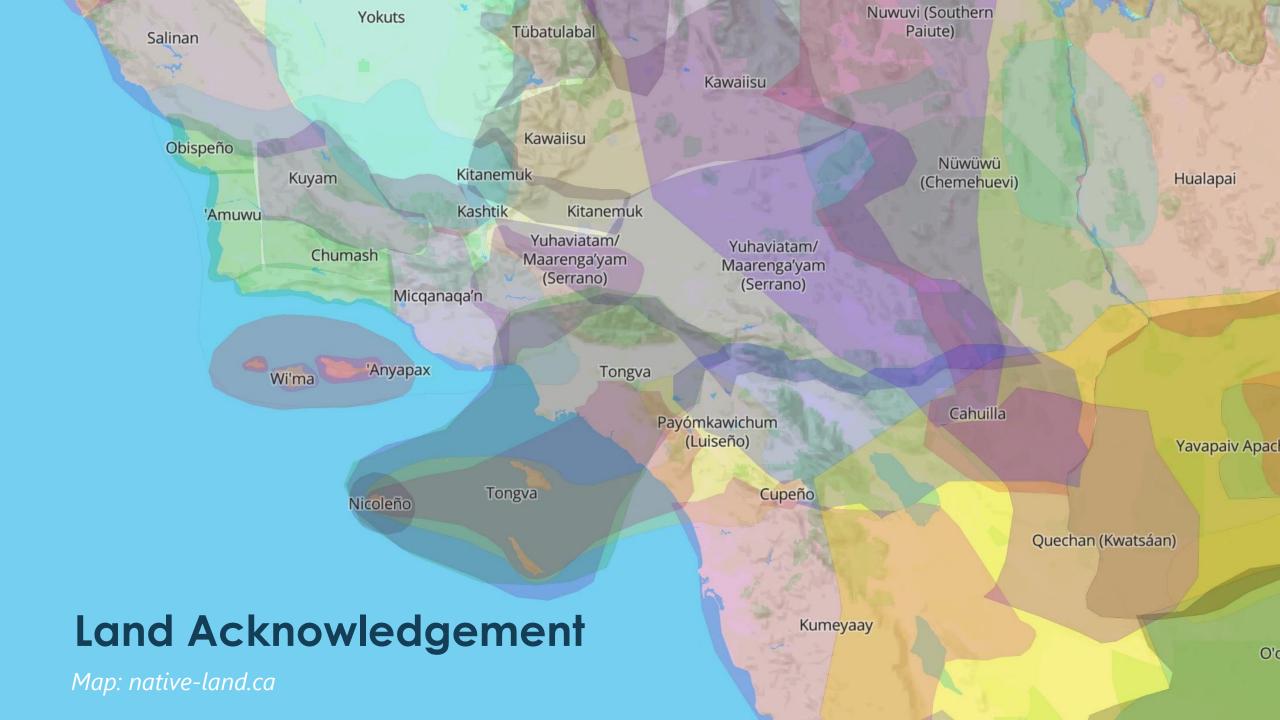
8/20/2024



WWW.SCAG.CA.GOV

# **Session Logistics**

- This session is scheduled for 1.5 hour.
- This meeting is being recorded.
- Closed captioning is available by clicking "Live Transcript" at bottom of screen.
- All participant lines will be muted.
- If you have a question during the Q&A portions, please type it into the chat box or press the "raise hand" function.
- We will log all questions and cover as many as time permits.
- A recording of this webinar and the presentation slides will be available on the SCAG website. We will send a link to everyone who has registered after the event.



# Agenda

- 1 Quick-Build Project Overview and Lessons Learned
- 2 City of Pasadena: Allen Avenue
- 3 City of Long Beach Quick-Build Projects
- 4 Caltrans Quick-Build Guidance and Partnership Opportunities
- 5 Upcoming Funding Opportunity
- 6 Q&A



# POLL

What best describes the type of organization you are representing today?

Where best describes where you are today?



# **Quick-Build Implementation**

Projects, Materials, Timeline, Lessons Learned

Southern California Association of Governments (SCAG) | Toolbox Tuesday Tuesday, August 20, 2024



- What is a Quick-Build Project
- Typical Materials
- Timeline and Life Cycle
- Go Human Kit-of-Parts Integration
- Lessons Learned

# **ABOUT KOA**

# 35+ YEARS OF SERVING COMMUNITIES



ACTIVE TRANSPORTATION



**PLANNING** 



**ENGINEERING** 



SAFETY ASSESSMENTS



& MANAGEMENT







# COMPLETED QUICK-BUILD PROJECTS

- City of Los Angeles
  - Little Street/Esperanza Elementary Westlake/MacArthur Park
  - Shatto Place/Young Oak Kim Academy Koreatown
  - Orchard Avenue/Magnolia Elementary Pico Union
  - 11th Street/Leo Politi Elementary Pico Union
- City of Pasadena Allen Avenue
- City of El Monte Mountain View Road/Five-Points Intersection
- City of Glendale North Brand Avenue
- City of Calexico Rockwood Avenue (Downtown Calexico)

# WHAT IS A QUICK-BUILD?

Quick-Build projects implement near-term bicycle, pedestrian, or traffic safety improvements using durable, low- to medium-cost materials and can be easily changed or removed



# MATERIALS AND ELEMENTS







Long Beach



El Monte

# **Protected Bike Lane**

Separation via planters, parking, k-rail, or plastic posts

# Neighborhood Traffic Circle

Rubber curbs, plastic posts, signage

# MATERIALS AND ELEMENTS







Glendale

Los Angeles

## **Enhanced Pedestrian Infrastructure**

Paint & Post Curb Extensions

Speed Cushions & Student Drop-Off/Pick-Up Area

Calexico

# Promenade/Plaza Space

Pavement paint, k-rail, planter box trees, string lights

# TIMELINE AND LIFECYCLE

Outreach & Initial Design

6 to 12 months

**Implementation** 

Several days to weeks

**Evaluation** 

1 month to 3 years

Permanent
Project or
Removal

**Modify Design** 


1 month to 5 years


# KIT OF PARTS - ENGAGEMENT





# KIT OF PARTS - ENGAGEMENT





### LESSONS LEARNED

- Ideally Quick-Build Project is Part of a Plan or Ongoing Program
- Re-Engage and Engage Again....and Again!
- Design approval and contractor procurement timeline x2
- Identify additional internal support
- Allow for contingencies due to cost overruns
- Allow for ongoing redesign/adjustments
- Order extra materials to ease replacement

Q&A

Please raise your hand to ask a question or write your question into the chat.



# **Activate Allen Avenue**

August 20, 2024

SCAG Sustainable Communities Program
City of Pasadena





Activate Allen Avenue

 Project Feedback & Lessons Learned

 Incorporating Quick-Build into Future Projects





- Improve First/Last Mile Transit Access
  Limited walking and biking connections to transit station
- Add Safety Enhancements
   History of crashes at major intersections
- Active Transportation Access
   Opportunity to connect to major destinations (ex. Pasadena City College) and local stores





# Allen Avenue Project History

#### Department of Transportation

Community Led Process to Plan, Evaluate, and Build Permanent Safety and Accessibility Improvements



Evaluate Improvements with Quick-build Applied for and successfully obtained grant funding to install and evaluate accessibility and safety improvements with quick-build materials on Allen Avenue. Evaluation informed by community surveys, walk audits, community touchpoints, and

by Community and Technical Advisory Committees.



Planning, Engagement, and Concept Development Engagement with the community to develop concept improvements for Allen Avenue between Villa Street and Colorado Boulevard.



Permanent Improvements (In Process)

Permanent safety and accessibility improvements

will be installed based on input and quick-build

evaluation.



**Community Workshops** 



Community Walk Audits



**Community Presentations** 



# Activate Allen Avenue

#### Department of Transportation

 SCAG Grant Program Sustainable Communities

- Opportunity to Test Improvements and Gather Community Feedback
- Add Quick-Build to the City's Project Toolkit







**Enhanced Crosswalks** 

**Curb Extensions** 

Bicycle Lanes







Pedestrian Accessibility
Enhance connections to the Metro A Line
Allen Transit Station by adding high visibility
continental style crosswalks

Pedestrian Improvements
Shorten crossing distances, improve visibility, and moderate vehicle turning speeds at corners with curb extensions

Bicyclist Improvements
Create safer bike connections with buffered bike lanes and green crossing markings

# Project Engagement

#### Department of Transportation

- Community Outreach
  - > Surveys
  - > Community Meetings
  - > Door to Door Conversations
- "Having more visibility crosswalks, curb extensions, bike lanes, etc.
  ... has dramatically improved my experience on Allen. As a transit
  user and pedestrian, I would not feel safe without these
  improvements."
- "Yes! Very smart use of funds. Try before you buy."



# Permanent Improvements

#### Department of Transportation

- Affordable Housing & Sustainable Communities (AHSC) Grant
- Important Feedback from Community
  - > Adjust Size of Curb Extensions
  - More Educational Materials Needed to Explain Safety Features





# Using Quick-build in the Future

#### Department of Transportation

### Purpose

#### Allows More Rapid Deployment

Quick to install materials are used to test out the project



#### Facilitates Community Feedback

Community can see, experience, and provide input on the project



#### Allows Robust Evaluation

Allows the project to be evaluated before more permanent installation

### Process

1

#### Planning to Establish Community Vision

Transportation projects begin by engaging with the community to establish a planning vision and goals. This planning is further refined by developing specific projects and design concepts. Quick-build can be a useful tool to quickly test different concepts and ideas that are identified as part of the planning process.

2



Quick-build traffic circle that could later be converted to a permanent design

#### Engagement & Evaluation of Planning Concepts with **Quick-Build**

Less expensive and quick to install material can be used to test out and evaluate transportation safety and improvements before installing the designs with more permanent materials. Quick-build allows the community to see, experience, and evaluate improvements before committing to a permanent design.

(3



Traffic circle built with permanent materials with plantings

#### Quick-Build Informs Final Project Implementation

Community input and evaluation from the quick-build deployment is used to inform the design of permanent improvements. Permanent improvements typically are built out of concrete or other durable materials and can include additional aesthetic improvement such as plantings.



# Quick-build Options

#### Department of Transportation

#### **Quick-build Options**

City Interested in Trying Out Different Quick-build Treatments in Different Contexts

#### Traffic Circle



Moderating Traffic Speeds
Mitigates vehicle speeding and
reduces conflicts; significantly
reduces broadside traffic crashes

#### Pedestrian Median



Enhancing Pedestrian Crossings
Improves crossing conditions and allows
person walking to cross in two phases by
providing a refuge area

#### Hardened Centerline



Upgrading Turning Safety Moderates left turn speeds and guides vehicles to make safer and more predictable turns

#### Protected Bike Lane



Protecting Road Users
Establishes separated protected lanes
for road users creating safer and more
comfortable travel conditions

#### Protected Intersection



Creating Safer Intersections
Creates protected intersection corners
for bicyclists to reduce conflicts
between people biking and driving

#### **Traffic Diverter**



Calming Neighborhood Traffic Reduces neighborhood vehicle cut-thru traffic while allowing people walking and biking to cross safely

#### **Curb Extension**




Improving Intersections
Reduces crossing distance, improves
visibility for road users by 'daylighting'
corners, and moderates vehicle turning
speeds



- Thanks to SCAG for developing and funding this program.
- Lessons learned from quick-build program will allow the City deliver projects faster and gather more robust community feedback.

Contact
Rdilluvio@cityofpasadena.net
Scjohnson@cityofpasadena.net



Q&A

Please raise your hand to ask a question or write your question into the chat.





# City of Long Beach | Quick-Build Safety Improvements

Ricardo Light, *Transportation Planner III*Department of Public Works

# Why Quick-Build?

### **Some Upsides**

- Cost
- Less Time for Design and Construction; Fewer stormwater or Civil conflicts.
- Faster build out of bike/ped network, "Foothold" improvements.
- Temporary; Can be modified as needs change or lessons are learned.
- Easily incorporated into regular paving projects.



#### **Downsides?**

- Aesthetics
- Maintenance and Replacement of materials.
- "Paint isn't Infrastructure"; Compromises
   Comfort for Lower Cost & Time Saving

### **Quick-Build Elements**

### **Common Types of Projects**

- High-Visibility Crosswalks
- Bulb-Outs (Curb Extensions)
- Buffered Bike Lanes
- Parking-Protected or Curb-Separated Bike Lanes
- Traffic Circles
- Roundabouts
- Bus Platforms



#### **Primary Materials**

- Striping (Paint or Thermo)
- Bollards or Flex Posts
- Concrete Separator
- Rubberized Platforms or Curb Stops (e.g., ZICLA)



# **Parking-Protected Bike Lanes**

### **Considerations**

- Offset right turns
- Buffer width
- Educational signage
- ADA-access (especially mid-block)
- Street sweeper access








# **Curb-Separated Bike Lanes**

- Used on existing "No Parking/Stopping" segments
- Protection on high-speed roads
- Cost comparable to plastic bollards/rubber curbs



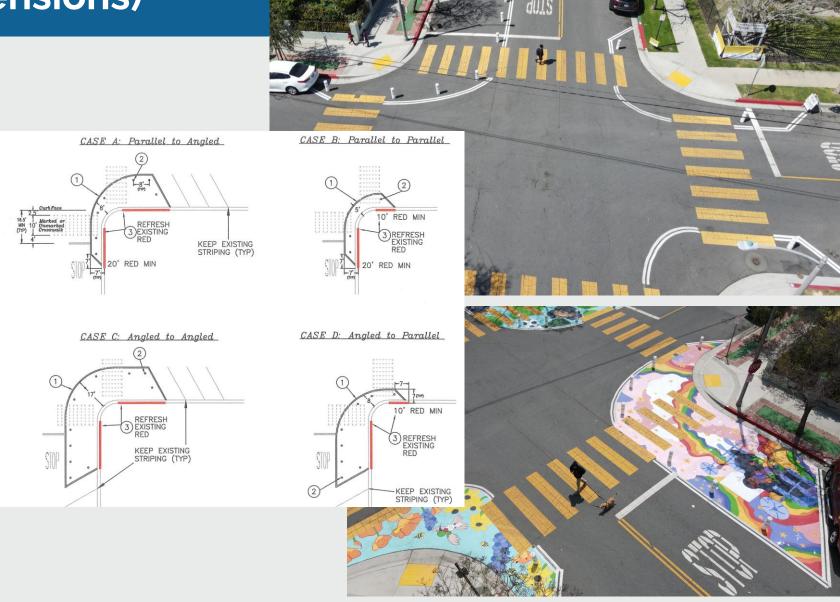







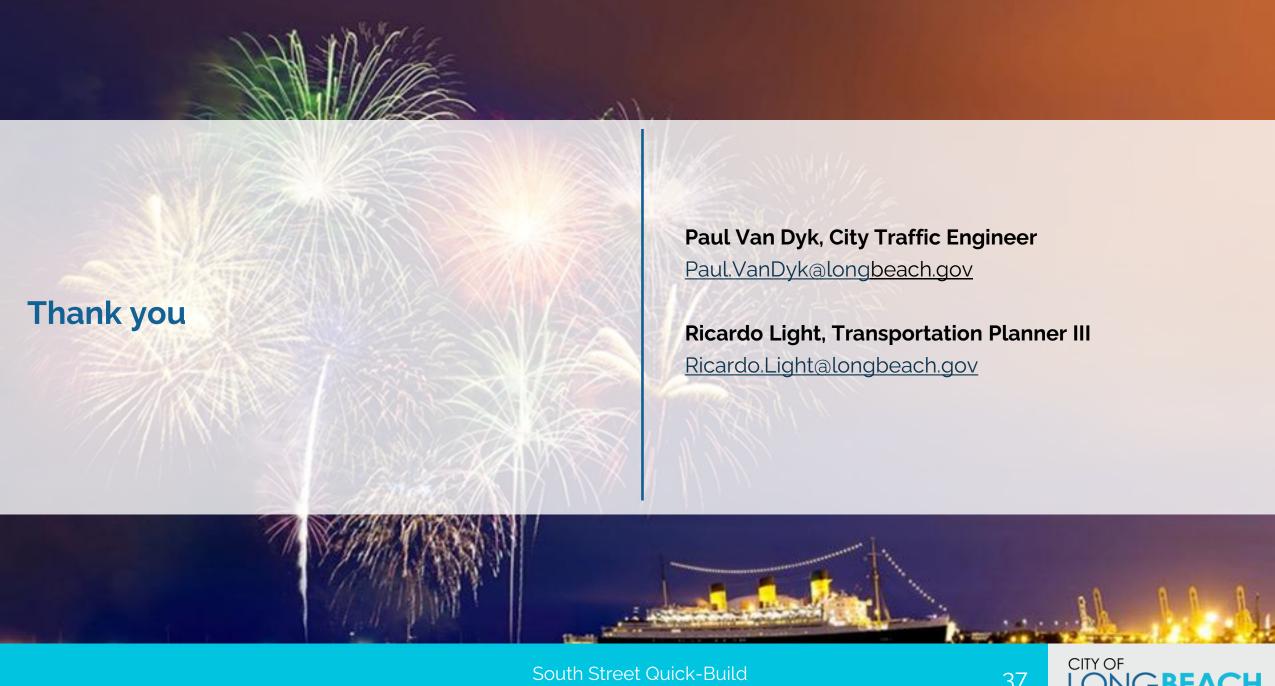
### **Bulb-Outs (Curb Extensions)**

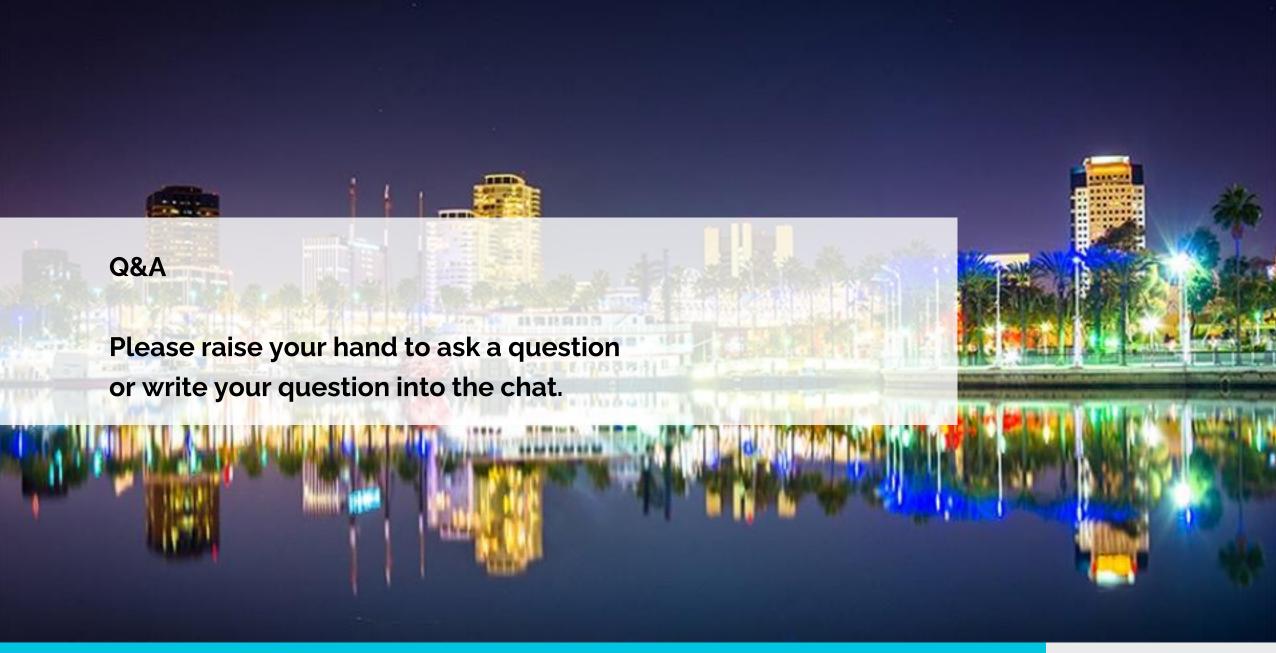
- Relatively inexpensive
- Reduced vehicle speeds & turning speeds
- Reduced crosswalk distance
- Creates space for art
- Self-enforcing Daylight zones
- Community ownership –
  nieghbors are more likely
  to reinforce social norm
  of parking outside of the
  mural.



### **Roundabouts & Traffic Circles**







# Caltrans District 8 QUICK-BUILD



SCAG TOOLBOX TUESDAY

Reyna Baeza-Oregel, Alexa Pok, Cuong Trinh | August 20, 2024



#### **Presentation Outline**


- Caltrans and Quick-Build: Plans and Policies Alignment
- Smart Growth America
  - Lessons Learned
- D8 Quick-Build Guidance
  - Objectives and Outcomes
  - Implementation by Others
- Guidance Challenge Areas
  - Quick-Build Materials
  - Maintenance Concerns
- Future of Quick-Builds on the State Highway System



## Caltrans & Quick-Build Plans and Policies Alignment

- Strategic Highway Safety Plan (SHSP)
- Active Transportation
   Program (ATP) Quick Build
   Pilot Program
- Complete Streets Action Plan (CSAP)





## Smart Growth America (SGA)

- SGA Complete Streets Leadership Academy
  - HQ, D4 effort & District 8 participation
  - Encroachment Permit Process
  - On SHS
  - Berkeley
  - San Leandro
  - South San Francisco





## Smart Growth America (SGA)

- Berkeley
- South San Francisco
- San Leandro





#### **SGA Lessons Learned**

- Opportunities to improve the Caltrans approval process
- Communication between parties is critical
- Leverage available transportation funding resources

## QB Guidance – Objectives & Outcomes

#### Objectives

- District Guidance and Process for Quick-Build Implementation
- Materials List
- Quick-Build Funding Opportunities
- Promote robust and meaningful engagement

#### Outcomes

- Interim strategies leading to viable implementable solution
- Will lead to implementation of a permanent installation

## QB Guidance – Implementation by Others

- Locally-sponsored projects on the SHS
- Encroachment Permit Process
- Maintenance Agreement
- Maintenance Plan



Separated bikeway, SR-33/Maricopa Hwy Ojai, CA. Caltrans D7

## Guidance Challenge Area



#### **Quick-Build Materials**

- Limited approved materials
- New materials require review & approval process
- Design flexibility
- Engineering judgement



## Guidance Challenge Area



#### **Maintenance Concerns**

- Material durability
- Temporary installations
- Specialized maintenance equipment
- Resource allocation
- Maintenance Plan and Maintenance Agreements



## The Future of Quick Builds

#### SCAG & Caltrans – Regional QB Coordination

- SoCal Region
- Multi-district focus Districts 7,8,11 & 12
   (Los Angeles, Ventura, San Bernardino, Riverside, Orange, San Diego, Imperial Counties)
- Potential coordination efforts
- Explore partnership opportunities for QB projects
- Focus on the SHS / Caltrans facilities



Reyna Baeza-Oregel – D8 Sustainability Manager

Alexa Pok – D8 Complete Streets Coordinator

Cuong Trinh – D8 Active Transportation Portfolio Manager

Please send Quick Build feedback to:



D08.Sustainability@dot.ca.gov





### Q&A

Please raise your hand to ask a question or write your question into the chat.



## 2024 SCP Active Transportation and Safety

- Funds projects that primarily help advance the Connect SoCal 2024 mobility policies under:
  - Complete Streets
  - Transit and Multimodal Integration
  - Safety
- \$6.3 million available across two project types:
  - Quick-Builds
  - Community / Areawide Plans



## **Project Types**



## **Community / Areawide Plans**

Maximum Award: \$500,000

#### **Eligibility requirements:**

- ✓ Community Plans must encompass, be located in, or overlap with a disadvantaged community
- ✓ Areawide Plans must encompass at least one disadvantaged community



#### **Quick-Build Projects**

Maximum Award: \$900,000

#### Projects must:

- ✓ Engage the community before and after implementation
- ✓ Be in place for at least six months before conducting evaluation
- \* Quick-Build projects are not required to be located in a disadvantaged community

## Eligible Applicants

- Local or Regional Agency
- Caltrans
- Transit Agencies
- Natural Resources or Public Land Agencies
- Public schools or school districts
- Tribal Governments
- Private nonprofit, tax-exempt organizations that are responsible for the management of public lands

## Application Resources

- All resources are linked in the Applicant Resources section of the SCP website
  - Guidelines
  - Templates
  - Evaluation Criteria
  - Workshop recordings
  - Office hours appointments

#### **Applicant Resources**

- Program Guidelines
- SCP-Active Transportation and Safety Factsheet
- Online Application ∃
- Application Resources
- M Application Questions and Evaluation Criteria
- Application Questions and Evaluation Criteria
- X Scope of Work
- xì Budget Template

## **Application Timeline**

**July 2024** 

Call Opens
Application Workshops
Office Hours

December 5, 2024

Project Recommendations and Awards

Summer/Fall 2025

**Project Initiation** 

**September 27, 2024** 

Call Closes Evaluation **June 2025** 

Final Award Announcements



Q & A

Please raise your hand to ask a question or write your question into the chat.



## THANK YOU!

For more information, please visit:

https://scag.ca.gov/sustainable-communities-program

https://scag.ca.gov/toolbox-tuesday