

Final OVERALL WORK PROGRAM

Fiscal Year 2024-25

Table of Contents

Section I	Regional	Prospectus
-----------	----------	------------

Section II	Programs,	Projects,	Tasks

Program	Number	Project Name	Page
010	SYSTEM PLANNI	NG	1
	SCG0170	Regional Transportation Plan (RTP)	1
	0170.01	RTP Amendments, Management and Coordination	1
	0170.09	Performance-Based Planning and Programming Improvement	3
	SCG1631	Congestion MGMT./Travel Demand MGMT.	5
	1631.02	Transportation Demand Management (TDM) Planning	5
	1631.04	Congestion Management Process (CMP)	6
	1631.08	Transportation System Management and Operations	8
	SCG2106	System Management and Preservation	9
	2106.02	System Management and Preservation	10
015	TRANSPORTATIO	ON FINANCE	12
	SCG0159	Transportation Finance	12
	0159.01	RTP Financial Planning	12
	SCG4907	Research Design Framework for Transportation Pricing and Incentives Pilots	14
	4907.01	Researh Design Framework for Transportation Pricing and Incentives Pilots	14
	SCG4909	Regional Transportation Plan Technical Support	15
	4909.01	Regional Transporation Plan Technical Support	15
020	ENVIRONMENTA	AL PLANNING	18
	SCG0161	Environmental Compliance	18
	0161.04	Environmental Compliance, Coordination & Outreach	18
	0161.05	Intergovernmental Review (IGR)	20
025	AIR QUALITY AN	D CONFORMITY	22

Program	Number	Project Name	Page
	SCG0164	Air Quality Planning and Conformity	22
	0164.01	Air Quality Planning and Conformity	22
030	FEDERAL TRANS	PORTATION IMPROVEMENT PROGRAM (FTIP)	25
	SCG0146	Federal Transportation Improvement Program	25
	0146.02	Federal Transportation Improvement Program	25
	0146.03	Federal Project Selection, Monitoring, and Management	27
045	GEOGRAPHIC IN	FORMATION SYSTEM (GIS)	30
	SCG0142	Application Development	30
	0142.12	Enterprise GIS (EGIS) Implementation - Maint. & Support	30
	0142.26	Regional ATDB Development and Enhancements (Capitalized)	32
	SCG0694	GIS Development and Applications	33
	0694.01	GIS Development and Applications	33
	0694.03	Professional GIS Services Program Support	35
	0694.04	GIS Modeling and Analytics	36
050	ACTIVE TRANSP	ORTATION PLANNING	39
	SCG0169	Active Transportation Planning	39
	0169.01	Complete Streets: RTP/SCS Active Transportation Development & Implementation	39
	0169.06	Complete Streets: Active Transportation Program	41
	0169.10	RTP/SCS Active Transportation Development & Implementation	42
	0169.11	Active Transportation Program	44
	SCG4920	Go Human Planning & Engagement	46
	4920.01	Go Human Evolution	46
055	REGIONAL FORE	CASTING, SOCIOECONOMIC TECHNICAL & POLICY ANALYSIS	48
	SCG0133	Integrated Growth Forecasts	48
	0133.06	University Partnership & Collaboration	48
	SCG0704	Region Wide Data Collection & Analysis	50

Program	Number	Project Name	Page
	0704.02	Region-Wide Data Coordination	50
	SCG1531	Southern California Economic Growth Strategy	52
	1531.01	Southern California Economic Growth Strategy	52
	1531.02	Economic Analysis of Transportation Planning Activities & Investments	54
	SCG4856	Scenario Planning & Local Input: Pathways to the 2020 RTP/SCS	56
	4856.01	Regional Growth and Policy Analysis	56
	SCG4916	Census and Economic Data Coordination	58
	4916.01	Census and Economic Data Coordination	58
060	CORRIDOR PLAN	INING	60
	SCG0124	Corridor Planning	60
	0124.01	Multimodal Corridor Planning	60
	0124.02	Multimodal Research and Planning Tools	61
065	SUSTAINABILITY	PROGRAM	63
	SCG0137	Sustainability Program	63
	0137.08	Sustainability Recognition Awards	63
	SCG4092	GHG Adaptation Framework	65
	4092.01	Adaptation Analysis	65
	SCG4853	Greenhouse Gas Reduction Fund (GGRF) Technical Assistance	67
	4853.01	Greenhouse Gas Reduction Fund (GGRF) Technical Assistance	67
	SCG4858	Regional Resiliency Analysis	67
	4858.01	Regional Resiliency Analysis	68
	SCG4876	Priority Agricultural Lands	70
	4876.01	Priority Agricultural Lands	70
	SCG4878	Natural & Agricultural Lands Policy Development & Implementation	72
	4878.01	Natural & Agricultural Lands Policy Development & Implementation	72

Program	Number	Project Name	Page
	SCG4918	Priority Development Area Strategy Implementation	74
	4918.01	Priority Development Area Strategy Implementation	74
070	MODELING		76
	SCG0130	Regional Transp. Model Development and Maintenance	76
	0130.10	Model Enhancement and Maintenance	76
	0130.12	Heavy Duty Truck (HDT) Model Update	78
	0130.13	Activity-Based Model (ABM) Development and Support	80
	SCG0132	Regional and Subregional Model Coordination/Outreach	82
	0132.01	Subregional Model Development , Coordination and Outreach	82
	0132.04	Regional Modeling Coordination and Modeling Task Force	83
	0132.08	Model Data Distribution and Support	84
	SCG0147	Model Application & Analysis	86
	0147.01	RTP/FTIP Modeling, Coordination and Analysis	86
	0147.03	Special Planning Studies Modeling and Analysis	87
	SCG2665	Scenario Planning and Growth Forecasting	89
	2665.01	Scenario Planning and Modeling	89
	2665.02	Growth Forecasting - Development, Outreach, and Collaboration	90
080	PERFORMANCE A	ASSESSMENT, MONITORING & STRATEGY	93
	SCG0153	Performance Assessment & Monitoring	93
	0153.04	Regional Assessment	93
	0153.05	Environmental Justice Outreach and Policy Coordination	95
090	PUBLIC INFORM	ATION & COMMUNICATIONS	98
	SCG0148	Public Information and Communication	98
	0148.01	Public Information and Communication	98
	0148.02	Media Support for Planning Activities	100
095	REGIONAL OUTF	REACH AND PUBLIC PARTICIPATION	103

Program	Number	Project Name	Page
	SCG1533	Regional Transportation Plan Development Outreach	103
	1533.01	Regional Transportation Plan Outreach	103
	1533.02	Regional Planning & Policy Intern Program	105
	SCG1633	Regional Outreach and Public Participation	107
	1633.01	Public Involvement	107
	SCG4906	Tribal Government Engagement	109
	4906.01	Tribal Government Engagement	109
100	INTELLIGENT TR	ANSPORTATION SYSTEM (ITS) AND SMART CITIES	111
	SCG1630	Intelligent Transportation Systems Planning	111
	1630.02	Intelligent Transportation Systems (ITS) Planning	111
	1630.04	Regional ITS Architecture Update - Phase 2	112
	SCG4901	Broadband Program	114
	4901.01	Broadband Planning	114
	4901.02	CPUC LATA Last Mile Services	117
	SCG4911	Smart Cities & Mobility Innovations	118
	4911.01	Smart Cities Strategic Plan	118
	4911.02	Transportation User Fee - Planning Groundwork Project Phase II	120
	4911.03	SB743 Mitigation Support	122
	4911.04	Supporting Infrastructure for Zero-Emission Medium and Heavy-Duty Truck Study	123
	4911.05	Express Travel Choices Phase III	125
	4911.06	Innovative Clean Transit Regional Assessment	127
	SCG4937	SCAG Digital Equity Program	128
	4937.01	SCAG Digital Equity Program	128
	4937.02	SCAG Digital Equity Program (Management and Administrative)	130
115	CLEAN TECHNOI	LOGY PROGRAM	132
	SCG4912	Clean Technology Program	132

Program	Number	Project Name	Page
	4912.01	Clean Technology Program	132
	4912.03	AI-Based Mobility Monitoring System and Analytics Demonstration Pilot	133
120	OWP DEVELOPM	IENT AND ADMINISTRATION	135
	SCG0175	OWP Development & Administration	135
	0175.01	OWP Development & Administration	135
130	GOODS MOVEM	ENT	137
	SCG0162	Goods Movement	137
	0162.02	Regional Partner Agency Collaboration	137
	0162.18	Goods Movement Planning	138
	0162.19	Curb Management & Integrated Strategies to Catalyze Market Adoption of Evs	140
	0162.20	Comprehensive Sustainable Freight Plan	141
	0162.21	Last Mile Freight Program Phase 2	143
	0162.22	Aleternative Technology Assessment for Freight	144
140	TRANSIT AND R	AIL PLANNING	146
	SCG0121	Transit and Rail Planning	146
	0121.01	Transit Planning	146
	0121.02	Passenger Rail Planning	148
	0121.08	Transit Performance Monitoring and Target Setting	150
230	REGIONAL AVIA	TION AND AIRPORT GROUND ACCESS PLANNING	153
	SCG0174	Aviation System Planning	153
	0174.05	Regional Aviation Program Development and Implementation in Support of RTP/SCS	153
235	LOCAL INFORMA	ATION SERVICES PROGRAM	156
	SCG4900	Local Information Services Team (LIST)	156
	4900.01	LIST - General Plan Technical Assistance, RDP Technical Assistance, or Local Data Exchange Technical Assistance	156
	4900.02	Local Technical Assistance and Toolbox Tuesdays	158
303	ECONOMIC EMP	OWERMENT	161

Program	Number	Project Name	Page
	SCG4917	Economic Empowerment - New Funding and Partnerships	161
	4917.01	Economic Empowerment - New Funding and Partnerships	161
310	PLANNING STRA	ATEGY DEVELOPMENT & ADMINISTRATION	163
	SCG4874	Planning Strategy Development and Implementation	163
	4874.01	Connect SoCal Development	163
	4874.02	Connect SoCal 2024 Implementation Strategies	165
	4874.03	Planning Studios	166
	4874.04	Connect SoCal Performance Measurement & Monitoring	168
	SCG4883	Transportation Safety	170
	4883.01	Complete Streets: Transportation Safety	170
	4883.02	Transportation Safety	169
Section III	Special Grants		
156	CLIMATE ADAPT	ATION PLANNING	1
	SCG4939	The Soboba Tribal Climate Change Adaptation Plan	1
	4939.01	The Soboba Tribal Climate Change Adaptation Plan	1
225	SPECIAL GRANT	PROJECTS	3
	SCG3564	So. Calif. Active Transportation Safety & Encouragement Campaign	3
	3564.14	SCAG 2019 Local Demonstration Initiative	3
	3564.19	FY24 OTS - Pedestrian and Bicycle Safety Program	5
	356420	SCAG Transportation Safety Predictive Modeling and Analysis Platform	6
	SCG4955	Safe Streets and Roads for All	8
	4955.01	Safe Streets and Roads for All	8
267	CLEAN CITIES PR	ROGRAM	10
	SCG1241	Clean Cities Coalition	10
	1241.04	SCAG and DOE/NETL Clean Cities Coalition Coordination	10
275	SUSTAINABLE CO	OMMUNITIES PROGRAM	12

Program	Number	Project Name	Page
	SCG4823	Sustainability Planning Grant Program	12
	4823.08	Connect SoCal Implementation Call for Projects (SCP Call 4) (FY24 SB 1 Formula)	12
	4823.09	2024 Sustainable Communities Program (FY25 SB 1 Formula)	14
	SCG4882	Sustainable Communities Program (SCP) - Project Delivery	15
	4882.03	Sustainable Communities Program (SCP) - Project Delivery (FY24 SB 1 Formula)	15
	4882.04	Sustainable Communities Program (SCP) - Project Delivery (FY25 SB 1 Formula)	16
	SCG4892	Sustainable Communities Program - 2020 Call 1 (FY22 SB 1 Formula)	18
	4892.02	Sustainable Communities Program - 2020 Call 1 (ATP Cycle 5)	18
	SCG4893	Mobility as a Service (MaaS) and Transit Pilot Feasibility (FY 23 SB 1 Formula)	19
	4893.01	Mobility as a Service (MaaS) and Transit Pilot Feasibility (FY 23 SB 1 Formula)	20
	SCG4895	Sustainable Communities Program - 2020 Call 3	21
	4895.02	Sustainable Communities Program - 2020 Call 3 (FY23 SB1 Formula)	21
	SCG4923	Highways to Boulevards Regional Study	22
	4923.01	Highways to Boulevards Regional Study (FY23 SB 1 Formula)	23
280	FUTURE COMMU	UNITIES INITIATIVE	25
	SCG4832	Regional Data Platform	25
	4832.08	Regional Data Platform Management and Enhancement (FY25 SB 1 Formula)	25
	SCG4945	Activity-Based Model (ABM) Development and Support (FY25 SB 1 Formula)	27
	4945.01	Activity-Based Model (ABM) Development and Support (FY25 SB 1 Formula)	27
290	RESEARCH, PLAN	NNING AND ENGAGEMENT FOR SUSTAINABLE COMMUNITIES	29
	SCG4827	Mobility Innovations & Incentives – Revealed Preference Demonstration Study	29
	4827.03	Mobility Innovations & Incentives Study	29
	SCG4862	Open Space Strategic Plan	31
	4862.04	Regional Planning for Open Space Strategic Plan (FY24 SB 1 Formula)	31
	4862.05	Regional Advance Mitigation and Conservation Planning (FY25 SB 1 Formula)	32
	SCG4871	Connect SoCal Implementation	34


Program	Number	Project Name	Page
	4871.04	Connect SoCal Implementation (FY24 SB 1 Formula)	34
	4871.05	Connect SoCal Implementation (FY25 SB 1 Formula)	36
	SCG4896	Regional Resiliency Analysis	37
	4896.02	Regional Resiliency Analysis (FY23 SB 1 Formula)	37
	4896.03	Regional Resiliency Analysis (FY23 SB 1 Formula)	38
	SCG4913	Civic Spark Climate Fellows	40
	4913.02	Civic Spark Climate Fellows (FY24 SB 1 Formula)	40
	4913.03	Civic Spark Climate Fellows (FY25 SB 1 Formula)	42
	SCG4914	Land Use Alternatives Development	43
	4914.01	Land Use Alternatives Development (FY23 SB 1 Formula)	43
	4914.02	Land Use Alternatives Development (FY25 SB 1 Formula)	44
	SCG4915	Connect SoCal - Development of Land Use Strategies	46
	4915.02	Connect SoCal - Development of Land Use Strategies (FY24 SB 1 Formula)	46
	4915.03	Connect SoCal - Development of Land Use Strategies (FY25 SB 1 Formula) Connect SoCal-Development of 15-Minute Community Strategies (FY23 SB 1	47
	4915.04	Formula)	49
	SCG4919	Regional Advanced Mitigation Program Development	50
	4919.01	Regional Advanced Mitigation Program Development (FY23 SB 1 Formula)	50
	SCG4924	Regional Housing Program	52
	4924.01	Regional Housing Program	52
	SCG4931	SCAG Regional Travel Survey	53
	4931.01	SCAG Regional Travel Survey (FY24 SB1 Formula)	54
	4931.02	SCAG Regional Travel Survey (FY25 SB1 Formula)	54
	SCG4946	Connect SoCal Performance Measurement & Monitoring (FY25 SB 1 Formula)	57
	4946.01	Connect SoCal Performance Measurement & Monitoring (FY25 SB 1 Formula)	57
	SCG4947	Regional Partner Agency Collaboration (FY25 SB 1 Formula)	58
	4947.01	Regional Partner Agency Collaboration (FY25 SB 1 Formula)	58
	SCG4948	Scenario Planning and Modeling (FY25 SB 1 Formula)	59
	4948.01	Scenario Planning and Modeling (FY25 SB 1 Formula)	59

Program	Number	Project Name	Page
	SCG4949	Connect SoCal Development (FY25 SB 1 Formula)	61
	4949.01	Connect SoCal Development (FY25 SB 1 Formula)	61
	SCG4951	CBO Strategy	62
	4951.01	CBO Strategy (FY25 SB 1 Formula)	62
300	REGIONAL EARL	Y ACTION PLANNING (REAP) GRANTS PROGRAM - AB 101	64
	SCG4891	REAP Administration (AB 101)	64
	4891.01	Reporting and Invoicing (AB 101)	64
305	REGIONAL EARL	Y ACTION PLANNING (REAP) GRANTS PROGRAM- REAP 2.0	66
	SCG4925	REAP 2.0 - Programs to Accelerate Transformative Housing (PATH)	66
	4925.01	REAP 2.0 - Programs to Accelerate Transformative Housing (PATH)	66
	SCG4926	REAP 2.0 - Transportation Partnership Program	68
	4926.01	REAP 2.0 - Transportation Partnership Program	68
	SCG4927	REAP 2.0 - Early Program Initiatives	70
	4927.01	REAP 2.0 - Early Program Initiatives	70
	4927.02	REAP 2.0 Early Program Initiatives - DMTTA	71
	4927.03	REAP 2.0 Early Program Initiatives - SCP Call 4	73
	4927.04	REAP 2.0 Early Program Initiatives - SRP 2.0	74
	SCG4928	REAP 2.0 - Program Development and Outreach	76
	4928.01	REAP 2.0 - Program Development and Outreach	76
	SCG4929	REAP 2.0 - Project Administration	78
	4929.01	REAP 2.0 - Project Administration	78
315	LAST MILE FREIG	GHT PROGRAM	80
	SCG4898	Last Mile Freight Program	80
	4898.01	Last Mile Freight Program (MSRC)	80
320	INCLUSIVE ECON	IOMIC RECOVERY STRATEGY (IERS) IMPLEMENTATION GRANT	83
	SCG4902	Inclusive Economic Recovery Strategy (IERS) Implementation Grant	83
	4902.01	Inclusive Economic Recovery Strategy (IERS) Implementation Grant	83
325	REGIONAL PILOT	T INITIATIVES	86

C - Glossary

D - CTCs Planning Activities

Program	Number	Project Name	Page
	SCG4950	Regional Pilot Initiative (RPI)	86
	4950.01	Regional Pilot Initiative (RPI)	86
Section IV	Budget Revenu	e Report	
Section V	Budget Expend	iture Report	
Section VI	Sustainable Tra	nsportation Planning Grant Program	
Section VII A - Certifica B - Resolution	Appendices tions and Assuranc	res	





Final OVERALL WORK PROGRAM Fiscal Year 2024-25



SECTION I

REGIONAL PROSPECTUS

Table of Contents

I.	Introduction	3
II.	Significant Regional Characteristics & Issues	4
A.	Disruptive Data, Trends, & Context for Connect SoCal 2024 Implementation	5
B.	Emerging Trends for Connect SoCal 2024 Implementation	8
III.	Implementation of Connect SoCal & FTIP	10
IV.	Regional Transportation Needs, Planning Priorities, & Goals	11
A.	Planning Strategy	11
1)	Performance Monitoring, Equity, & Environmental Justice	11
2)	Transportation Safety	12
3)	Environmental Planning & Compliance	13
4)	Local Information Services	14
B.	Mobility Planning & Goods Movement	15
1)	Goods Movement	15
2)	Regional Transit & Passenger Rail Planning	17
3)	Active Transportation	18
4)	Reconnecting Communities	18
5)	Clean Technology	19
6)	Broadband	20
7)	Intelligent Transportation Systems	20
8)	Smart Cities and Mobility Innovations	21
C.	Integrated Planning & Programming	22
1)	Transportation Programming	22
2)	Congestion Reduction	23
3)	Infrastructure Financing	24
4)	Aviation & Airport Ground Access	25
D.	Housing	25
E.	Sustainable & Resilient Development	26
F.	Inclusive Economic Growth	27
G.	Regional Demographic Forecasting & Policy Analysis	27
H.	Modeling & Forecasting	29
1)	Data & Visualization	29
2)	Small Area Forecasting & Modeling Support	29
3)	Modeling	30

V.	Federal Performance-based Planning & Programming	3
VI.	Overview of Public Participation & Consultation	32
A.	Public Participation Plan (PPP)	37
B.	Equity & Social Justice	3
C.	SCAG Regional Offices	34
D.	Native American Tribal Governments Consultation	34
E.	Federal Land Management Agencies Consultation	3
VII.	SCAG Organizational Structure and Decision-Making Steps	3

SOUTHERN CALIFORNIA ASSOCIATION OF GOVERNMENTS

I. Introduction

The Southern California Association of Governments (SCAG), founded in 1965, is a Joint Powers Authority under California state law, established as an association of local governments and agencies that voluntarily convene as a forum to address regional issues. Under federal law, SCAG is designated as a Metropolitan Planning Organization (MPO) and under state law serves as the Multicounty Designated Transportation Planning Agency for the six (6) county Southern California region. Through SCAG, city and county governments throughout Southern California come together to develop solutions to common problems in transportation, housing, air quality, and other issues.

Under the guidance of the Regional Council and in collaboration with its partners, SCAG's mission is to foster innovative regional solutions that improve the lives of Southern Californians through inclusive collaboration, visionary planning, regional advocacy, information sharing, and promoting best practices.

SCAG's primary responsibilities include the development of the Regional Transportation Plan and Sustainable Communities Strategy (RTP/SCS); the Federal Transportation Improvement Program (FTIP); the annual Overall Work Program (OWP); and transportation-related portions of local air quality management plans. Under the federal Clean Air Act, SCAG is responsible for determining if regional transportation plans and programs are in conformity with the purpose of applicable federal regulations and state air quality plans. SCAG's additional functions include intergovernmental review of regionally significant development projects, and periodic preparation of a Regional Housing Needs Assessment (RHNA).

In addition to the six counties and 191 cities that make up the SCAG region, there are six County Transportation Commissions (CTCs) that hold key responsibilities for programming and implementing transportation projects, programs, and services in their respective counties and five local air districts that are responsible for air quality planning and management within their respective jurisdictions. SCAG also operates via a number of critical partnerships at the local, state and federal levels. In addition to its federal and state funding and review partners – Federal Highway Administration (FHWA), Federal Transit Administration (FTA), Federal Aviation Administration (FAA), California Transportation Commission (CATC), California Department of Transportation (Caltrans), California Air Resources Board (CARB), etc. – SCAG's planning efforts are closely coordinated with regional transit operators, Tribal Governments and fifteen sub-regional

Councils of Governments (COGs or Subregions) or joint power agencies that represent SCAG's cities and counties.

This Overall Work Program (OWP) identifies the work which will be accomplished during the fiscal year of July 1, 2024, through June 30, 2025 (FY 2024-25). It discusses the planning priorities, the needs of the region, and the specific programs to meet those needs. It serves as a management tool for SCAG's main governing body, the Regional Council, as well as its policy committees, working groups and staff. It additionally provides local and state agencies a focal point for improving regional coordination and reducing duplication of work efforts at all levels.

The work contained in this OWP complies with federal and state requirements, including requirements under the federal Fixing America's Surface Transportation Act (FAST Act), the Moving Ahead for Progress in the 21st Century (MAP-21), and the Infrastructure Investment and Jobs Act (IIJA); and under California State Senate Bill 375 (SB 375). The work contained within this OWP reflects a concentrated focus on the implementation of the newly adopted Connect SoCal 2024, which includes efforts related to congestion reduction, financial planning, system preservation, and performance monitoring – areas identified as important by SCAG and the U.S. Department of Transportation (U.S. DOT). In FY 2024-25, work will concentrate on data analysis, refining implementation of the next Connect SoCal, and early research to support development of Connect SoCal 2028.

II. Significant Regional Characteristics & Issues

Southern California has experienced some of the worst congestion in the country for the past two decades. The region also suffers from a chronic lack of affordable housing. With the regional population expected to grow by approximately two million people by the year 2050, and the projection of smaller households, there will be additional demands placed on existing transportation infrastructure, which already strains to provide efficient accessibility to all users. In order to provide for the mobility needs of the future while continuing to enhance the region's sustainability and economic prosperity, regional solutions and an unprecedented level of regional cooperation will be essential.

Southern California is also a national gateway for trade, with 35 percent of all international containerized goods entering and exiting our regional seaports. Many of these goods are destined for other parts of the country. The movement of goods through Southern California's seaports, airports, land ports, and extensive roadway and rail system and warehouse facilities provides a substantial economic base to the region. Goods movement contributes to the SCAG region's economy and supports a diversity of jobs in transportation and logistics, manufacturing, wholesale

and retail trade and construction, generating over one-third of all jobs in the region.

While substantial growth in trade is anticipated – including an approximate doubling of containerized imports through the San Pedro Bay Ports – the region will be unable to reap the associated economic benefits without sufficient investment in freight infrastructure (i.e., rail, highway, airport, and marine facilities). Moreover, significant challenges arising from the growth in trade will require appropriate mitigation of already substantial environmental, public health, and community impacts. Addressing these needs will require new, more flexible financial instruments that combine the best features of public and private sector management, as well as the establishment of new institutional administrative structures.

Southern California also has the worst air quality in the nation. Without an infusion of sufficient funding, the region may not be able to demonstrate attainment of health-based national ambient air quality standards and regional public health and economic growth outcomes may suffer as a result.

A. Disruptive Data, Trends, & Context for Connect SoCal 2024 Implementation

During the development of Connect SoCal 2024, the SCAG region witnessed several changes and disruptions to how we live, work, and learn due to the economic and social responses to the COVID-19 pandemic. While there was, and still is, uncertainty about the longer-term trajectory of these current trends, SCAG staff continues to monitor and assess these trends and their relationship to long-term planning and implementation of Connect SoCal 2024. The following outline represents a listing of these disrupted trends and our current understanding:

Demographics and Growth Forecast – Connect SoCal 2024 projects about half of the population growth by the plan horizon (2050) as was projected in the prior plan. Even before the pandemic, new data suggested the optimistic growth outlook in Connect SoCal 2020 was no longer likely, and downward revisions were merited. Fewer births, more deaths, interstate migration, and temporary pause of foreign immigration from the pandemic will result in a few years of near-zero or even negative population growth. Connect SoCal 2024 integrated brand new 2020 Census data and taken a deep, expert-driven dive into these challenges to deliver the most robust forecast for 2050.

Transportation Finance - The cost of a multimodal transportation system that will serve the region's projected growth in population, employment and demand for travel surpasses the

projected revenues expected from existing sources, including the gas tax, our historic source of transportation funding. The purchasing power of our gas tax revenues is decreasing and will continue on a downward trajectory while transportation costs escalate. Projected revenues will continue to decline as fuel efficiency improves and the number of alternative-fuel and alternative-powered vehicles continues to grow with the passage of Advanced Clean Cars II. To backfill limited state and federal gas tax revenues, our region has continued to rely on local revenues to meet transportation needs. In fact, 61 percent of the region's core revenues are from local sources. Efforts are underway to explore how we can transition from our current system based on fuel taxes to a more direct system based on user fees. In addition to generating revenues, user fees are among the most impactful vehicle miles traveled and greenhouse gas (GHG) emission reduction strategies for the transportation sector. However, a sensible system of user fees must be designed with policies that address fairness and equity concerns.

Vehicle Miles Traveled (VMT) - The stay-at-home orders issued in March 2020 led to huge short-term reductions in VMT. Weekly freeway VMT in the SCAG region fell nearly 11 percent in April 2020 (as compared to analogous weeks in 2019), before beginning to rise again in mid- 2020 to approach pre-pandemic levels by March 2021. The rebounding VMT alongside the continued higher telework rates highlight the multitude of factors that influence longer-term forecasts of VMT. Additionally, SCAG will need to continue to monitor and assess how travel behavior and patterns have changed in order to prioritize effective solutions for reducing regional VMT.

Transit - The pandemic exacerbated an existing trend of transit ridership decline in the SCAG region, driven primarily by increasing auto ownership particularly among historically transit dependent groups. Overall, the region's bus ridership levels are currently 21 percent below what they were pre-pandemic. For Los Angeles Metro, bus and rail ridership have recovered at a similar level when comparing October 2019 to October 2023 (down by 20 and 24 percent, respectively). The issue with rail ridership recovery extends to Metrolink whose ridership is currently 48 percent lower than it was pre-pandemic at this time. These transit/rail ridership declines have resulted in reduced farebox recovery and impacts to operations budgets. There is concern that transit/rail operators are approaching a fiscal cliff when federal pandemic operational support will be fully expended and unrenewed and financial shortfalls hit. Though some transit/rail operators are optimistic that higher gas and vehicle prices and worsening traffic congestion may motivate more ridership, driver shortages present an immediate challenge, and most remain uncertain of what the longer-term future normal may look like, particularly if hybrid work remains a norm for discretionary riders who tend to take rail.

Safety - Each year, on average, nearly 1,600 people die and 140,000 people are injured, with about 7,000 sustaining serious injuries, in traffic collisions in the six-county SCAG region. The numbers and rates of fatalities and serious injuries due to roadway collisions have continued to climb since the pandemic. In Southern California, traffic collisions increased by approximately 11 percent between 2020 and 2021, while collisions resulting in fatal or severe injury increased by about five percent. Over that same one-year period, vehicle miles traveled (VMT) in the SCAG region increased by about four percent, and by an additional 1.9 percent between 2021 and 2022.

Goods Movement - The pandemic and other geopolitical issues have continued to have an impact across different freight modes and components of the global supply chain. This has presented significant issues for the SCAG region as freight supply chains have dealt with multiple impacts for more than three years running across the region's facilities and system. Demand for retail goods has exponentially increased from comparable baseline months in 2019 resulting from sustained consumer demand and federal stimulus policies that have transcended the region's supply chain relationships. Current trends have displayed increasing pressure on consumers as inflation has weighed while freight activity and volatility has remained, impacting the entirety of the SCAG region goods movement system operations, throughput, and efficiency.

Rethinking the Workplace - Based on data provided by the 2021 American Community Survey, the number of SCAG region workers that reported working from home increased by 192 percent since 2019. Regional plans must consider how to balance the needs of remote workers, who are largely in higher-wage occupations, and the needs of commuting, on-site workers, who are more likely in low-wage occupations. The significant rise of working from home due to the pandemic, and the associated changing travel patterns, underscore the importance of pursuing strategies that offer more transportation options for non-work trips, in particular. Ongoing analysis is needed to better understand this changing trend and how it may impact long-term decisions, including choice of housing location.

Water Resources - Continuing drought raises concerns for economic growth in the region. The region needs to continue to invest in adaptation actions, infrastructure improvements, nature-based solutions, and water conservation to build economic resilience. In addition, the region may need to increase and improve water storage in Southern California to heighten water supply reliability and economic resilience.

Income Stagnation - Inflation-adjusted median household income has been stagnant in the SCAG region (and the U.S. as a whole) since the late 1980s. Recent inflationary pressures have further exacerbated income stagnation. Between 2019 and 2022, real median household income

in the SCAG region increased by less than one percent, suggesting that wage gains observed in 2022 were merely keeping up with inflation. To better monitor the labor market dynamics, SCAG is building a Job Quality Index that will help guide policy for improving labor market opportunities.

Housing Production - Housing production, as measured by permit data, still lags behind long-term historical levels. This is due to several factors, including downzoning land, labor and material shortages, the rising cost of land, and increased difficulty in obtaining building permits. While many jurisdictions have implemented measures to streamline the permit process, in other cases residential projects are denied or require alterations that would reduce the number of units or render the project infeasible.

In recent years, State housing law has made it easier to increase housing production through various tools that can be implemented by a developer or homeowner. Tools such as by-right development allow for projects to receive a ministerial permit provided they meet certain requirements. Split-lot development allows for homeowners to increase the number of units on their property without the need for a discretionary permit. There have also been new incentives to upzone or rezone land through the State's RHNA reform and 6th cycle Housing Element process, coupled with funding to support cities and counties to implement these changes and facilitate housing production. While the laws and tools are recent, it is expected that more cities, counties, projects, and property owners will use them to increase housing production in the SCAG region.

B. Emerging Trends for Connect SoCal 2024 Implementation

In addition to the changes to regional trends previously described, SCAG also identified multiple priority areas, based on emerging trends, which needed to be addressed in Connect SoCal 2024.

Equity - In July 2020, SCAG's Regional Council made a commitment to advancing justice, equity, diversity, and inclusion throughout Southern California through the adoption of the Racial Equity Early Action Plan and subsequent implementation actions, including the Racial Equity Baseline Conditions Report and the 2021 adopted Inclusive Economic Recovery Strategy (IERS), centered on racial equity.

In FY 2024-25, SCAG will also leverage the recommendations from the Regional Council Subcommittee on Racial Equity and Regional Planning to inform racial equity centered policies, strategies, and implementation actions in Connect SoCal. The Call for Civic Engagement, Equity, and Environmental Justice grant program was approved by the Regional Council in 2023 and advances partnerships between public agencies and community-based organizations. In addition,

in FY 2024-25, SCAG will pursue the development of an agencywide Community Based Organization (CBO) Partnering Strategy.

SCAG staff also shifted from an environmental justice analysis to a more robust equity analysis for Connect SoCal 2024. Staff developed a definition for a new equity area, Priority Equity Communities. which highlights populations and areas in the SCAG region that have been historically marginalized and are susceptible to inequitable outcomes according to statutory requirements and several socioeconomic and geographic factors. This new direction is grounded in best practices and aims to meaningfully evaluate inequities in the region and strategies for addressing the resulting issues. SCAG staff are also working together to ensure alignment with the equity and performance monitoring elements of Connect SoCal 2024.

Resilience - The pandemic underscored the importance of planning for a more resilient region that has the capacity within our built, social, economic, and natural systems to anticipate and respond to changing conditions, acute shocks, and chronic stressors. Within the SCAG region, an estimated 1.8 million people live in very high fire hazard severity zones and over six million people live in areas subject to extreme heat health events. In addition, in 2021, five of the six counties within the SCAG region (Los Angeles, Orange, Imperial, San Bernardino, and Riverside) experienced the driest year on record.

To help the region plan and prepare for a changing climate as well as potential near- and long-term disruptions to Southern California, such as earthquakes, extreme weather, drought, wildfires, pandemics and economic shocks, SCAG has been developing a Regional Resilience Framework. In FY 2022-23, SCAG received guidance from a Special Subcommittee on Resilience & Conservation for direction on inclusion of resilience policies for SCAG's work areas. The interim findings from this Special Subcommittee and subsequent framework document will help to shape the discussions and policy development on the topics of climate adaptation, water resilience, conservation, agriculture, and natural hazards for Regional Council and Policy Committees.

The Economy – In its post-pandemic recovery, the SCAG region economy continues to show resilience despite historically high inflation and aggressive interest rate hikes. Since the pandemic, the regional economy has overcome challenges including tech layoffs, inflation, rising interest rates, labor disputes and vacant office buildings. The post-pandemic momentum in the SCAG region economy is driven by a strong labor market, continued transportation, housing and commercial development, a revitalized tourism sector, and increased foreign trade. However, job growth is expected to moderate in the coming year as persistent inflation and high lending costs take their toll on consumers and businesses. SCAG has been following emerging economic issues

relevant to long-term planning including remote work, housing development, and sustainable, inclusive and equitable growth.

III. Implementation of Connect SoCal & FTIP

Connect SoCal 2020 has been the governing long range Regional Transportation Plan and Sustainable Communities Strategy (RTP/SCS) for the SCAG region since its adoption in 2020. The newly adopted Connect SoCal 2024 will now become the new governing plan. Connect SoCal 2024 reflects a continuum of progress across each planning cycle, not just in the technical capabilities of our state-of-the-art modeling tools or advancements in data but in building upon local agencies progress completing projects—and through the stewardship and policy leadership of special subcommittees. It encompasses a holistic approach to programs and strategies that support success of the RTP/SCS, such as workforce development, broadband and mobility hubs.

Implementation of Connect SoCal 2024 will add 181,200 new miles of transit revenue service, 4,000 new miles of bike lanes and 869 new miles to the Regional Express Lane Network. More importantly, the Plan includes investments and strategies to better manage these and past investments, including an Intelligent Transportation System and policies for Transportation Demand Management. Sixty-seven percent of new households and 55 percent of new jobs between 2019–2050 will be located in Priority Development Areas, either near transit or in walkable communities. SCAG's work helps facilitate implementation, but the agency does not directly implement or construct projects. The policies and strategies laid out in Connect SoCal 2024 materialize only in collaboration with local, county, state, federal and private partners.

SCAG partnered with local, county, regional, state, and federal partners to implement Connect SoCal 2020 through multiple strategies and providing regional funding and technical assistance programs including the Regional Early Action Planning Grants 1.0 (REAP 1.0), Sustainable Communities Program (SCP) Calls for Applications, and others. As SCAG looks ahead towards FY 2024-25, the agency is focused on implementation of Connect SoCal 2024 and continuing to engage with local, county, state, federal and private partners, as well as providing resources through REAP 2.0 to fund transformative planning and implementation activities that support implementation of the region's RTP/SCS.

The Federal Transportation Improvement Program (FTIP) is a federally mandated four-year program of all surface transportation projects and programs that will receive federal funding or are subject to a federally required action. The FTIP is a key programmatic tool that helps to implement the RTP/SCS. The 2023 FTIP was federally approved for transportation conformity on December 16, 2022, and the 2025 FTIP is anticipated to be federally approved for transportation

conformity in December 2024. The FTIP is structured to incrementally implement the programs and projects in the RTP/SCS in accordance with federal and state requirements. The FTIP is amended on an on-going as needed basis, thereby allowing projects consistent with the RTP/SCS to move forward toward implementation.

IV. Regional Transportation Needs, Planning Priorities, & Goals

As part of the annual budget development planning process, SCAG has an obligation to incorporate the federal planning factors identified in the federal regulations for the development and implementation of regional transportation planning activities where federal funding is involved. The federal planning factors identified in the legislation are:

- 1. Support the economic vitality of the metropolitan area, especially by enabling global competitiveness, productivity, and efficiency.
- 2. Increase the safety of the transportation system for motorized and non-motorized users.
- 3. Increase the security of the transportation system for motorized and non-motorized users.
- 4. Increase the accessibility and mobility of people and for freight.
- 5. Protect and enhance the environment, promote energy conservation, improve the quality of life, and promote consistency between transportation improvements and State and local planned growth, housing, and economic development patterns.
- 6. Enhance the integration and connectivity of the transportation system, across and between modes, for people and freight.
- 7. Promote efficient system management and operation.
- 8. Emphasize the preservation of the existing transportation system.
- 9. Improve resiliency and reliability of the transportation system and reduce or mitigate storm water and reduce or mitigate storm water impact of surface transportation.
- 10. Enhance travel and tourism.

A. Planning Strategy

1) Performance Monitoring, Equity, & Environmental Justice

SCAG continuously monitors the performance of the region through the collection and analysis of a wide range of socio-economic, transportation, demographic, land use, and environmental data. Connect SoCal identifies a set of regional goals and performance objectives, along with a corresponding set of specific quantitative performance measures, which are used to assess progress being made toward achieving the regional goals defined in the Plan.

The SCAG equity program is founded upon Presidential Executive Order 12898 (1994), which established that transportation agencies need to disclose to the general public the benefits and burdens of proposed projects on minority populations; and California Government Code Section 11135, which forbids state agencies to unlawfully deny access and benefits of projects to any person based on "race, national origin, ethnic group identification, religion, age, sex, sexual orientation, color or disability." Therefore, SCAG is required to conduct an environmental justice (EJ) analysis on regional plans, including Connect SoCal, to determine whether implementation of the Plan will result in disproportionately adverse impacts on low-income and minority groups.

SCAG staff continues to convene Equity Working Group (EWG) meetings to provide a platform for stakeholders to discuss new and relevant equity topics, showcase local equity efforts in the SCAG region, and shifted to a more robust equity analysis for Connect SoCal 2024 which includes a new methodology to define Priority Equity Communities (previously Environmental Justice Areas, Communities of Concern, and SB535 Disadvantaged Communities), which are populations and areas in the SCAG region that have been historically marginalized and are susceptible to inequitable outcomes, and consolidated and enhanced equity performance measures. As part of SCAG's Racial Equity Early Action Plan, staff also continued to hold quarterly equity focused Toolbox Tuesday educational events. SCAG staff released an update to the Racial Equity Baseline Conditions Report in 2022 and is committed to publishing new updates every four years.

In FY 2024-25, performance monitoring activities planned include continuing to monitor regional goals through Connect SoCal performance measures and completing statutory requirements. SCAG staff will also focus on developing ways to report progress on equity measures in the region and provide current and historical conditions of equity indicators for the region with data and visualizations that stakeholders can apply in their work.

2) Transportation Safety

SCAG's Transportation Safety Program is focused on reducing traffic-related fatalities and serious injuries on the regional multimodal transportation system, promoting the full integration of safety into the regional transportation planning process, and supporting local actions to implement Connect SoCal.

SCAG established the region's 2024 annual safety performance targets in December of 2023, which are scheduled for adoption by the SCAG Regional Council in February 2024. SCAG continues to coordinate with stakeholders to support development of local safety plans that help advance Connect SoCal safety strategies and actions.

In FY 2024-25, SCAG will continue to work on developing safety modeling and analysis tools, data, visualizations, all of which will support local data-driven decision-making. SCAG will also continue to engage stakeholders via its Safe and Active Streets Working Group; serve on the Strategic Highway Safey Plan (SHSP) Steering Committee; work with local jurisdictions to implement safety planning projects and strategies; establish annual regional transportation safety targets using macro level regional safety models; and monitor the regional progress toward meeting safety goals and targets.

Also in FY 2024-25, SCAG will mark the 10-year anniversary of its Go Human safety campaign. To date, Go Human has exceeded one billion impressions of its traffic safety advertisement campaign, distributed over \$1.2 million in grants to local community organizations, and facilitated over 100 pop-up demonstrations of safety infrastructure. In recognition of the program's achievements and to address the region's future needs, SCAG will pursue an ambitious 5-year plan of expanded activities, funded by the Safe Streets and Roads for All (SS4A) program. Also marking this anniversary, SCAG will refresh Go Human advertisements with new messaging and imagery.

In October 2023, SCAG was awarded \$887,976 in funding through the California Office of Transportation Safety (OTS) grant program to provide the capacity for SCAG and regional partners to analyze historic and real-time travel safety data on the regional High Injury Network (HIN) to proactively assess roadway segments and intersections that are at highest risk for future safety incidences. The proposed regional transportation safety predictive modeling and data analysis project will also have the capacity to predict safety outcomes using various scenarios and recommend appropriate mitigation actions.

3) Environmental Planning & Compliance

The Environmental Analysis program oversees and ensures regional compliance with the federal Clean Air Act, the California Environmental Quality Act (CEQA), and the Presidential Executive Order on intergovernmental review (IGR) including the required environmental analyses and documentation.

In FY 2023-24, SCAG adopted and received federal final approval of the transportation conformity determination for Connect SoCal 2024. SCAG collaborated with local, state, and federal air agencies to address 13 active and anticipated highway sanction clocks due to SIP deficiencies in the SCAG region. SCAG held eleven Transportation Conformity Working Group (TCWG) meetings to facilitate federally required interagency consultation on critical regional and project-level transportation conformity issues. SCAG transmitted to SCAQMD the Final 2024 South Coast Air Basin PM2.5 SIP Appendix IV-C Regional Transportation Plan/Sustainable Communities Strategy

and Transportation Control Measures (anticipated). In addition, SCAG certified the Final Connect SoCal 2024 PEIR (anticipated).

In FY 2024-25, SCAG will develop, adopt, and obtain federal final approvals of required regional transportation conformity analyses for RTP/SCS, FTIP, and their amendments including 2025 FTIP and 2024 Connect SoCal Consistency Amendment; oversee, perform, and/or support the related air quality planning, rulemaking, analyses, and policy development; proactively address significant issues that may lead to highway sanctions or conformity failures; fulfill and facilitate federally required interagency consultation via TCWG; ensure timely implementation of transportation control measures; and participate in the development and implementation of Mobile Source Air Pollution Reduction Review Committee (MSRC) work programs. SCAG will also prepare and adopt environmental documentation for the 2024 Connect SoCal Consistency Amendment and SCAG's programs or projects, as necessary. Finally, SCAG will serve as a clearinghouse for regionally significant projects and prepare comment letters as appropriate.

4) Local Information Services

SCAG has established the Local Information Services Program to provide education, information, and technical assistance to local jurisdictions and stakeholders in the region as well as bridging local and regional planning objectives such as local General Plan updates and Connect SoCal. Specifically, the program strives to (1) Improve internal and external collaboration, education, and engagement, (2) promote SCAG's available tools and resources, (3) conduct personalized one-on-one technical assistance to local jurisdictions, and (4) enhance internal and external staff on planning knowledge and technical capabilities. Subsequent projects—Toolbox Tuesday Technical Webinar, Regional Data Platform, GIS Training Services, and Local Information Services Team—have purposedly developed to satisfy the goals set forth for the program.

During FY22 and FY 23, the program supported the regionally significant initiatives and projects shown below:

- Development of Regional Data Platform to provide a revolutionary system for collaborative data sharing and planning designed to facilitate better and more efficient planning at all levels, from cities and counties of all sizes up to the region as a whole
- Coordinating and conducting technical assistance services to support local jurisdictions'
 Housing Element and Safety Element update process
- Coordinating, training, managing, tracking, and conducting technical assistance services

to support the Local Data Exchange process for the development of Connect SoCal

In FY24, the program continued to provide valuable education, information, and technical assistance to our local jurisdictions and stakeholders through the above mentioned projects. The Toolbox Tuesday coordinated with internal and external subject matter experts and provided 12 sessions on various emerging planning topics related to equity, sustainability, transportation, big data, community engagement, and housing to approximately 750 participants. In addition, the Local Information Services Team continued worked with local jurisdictions and stakeholders to provide various technical assistance sessions such as responding to data/tool inquiries, demonstrating RDP applications, and assisting with spatial analyses and map creation. The program completed roughly 40 technical assistance requests from local jurisdictions, academia, private sector, and non-profit organizations so far.

New GIS Training Services, which aim to elevate local jurisdiction's GIS knowledge and capability by providing multi-day GIS training sessions at various levels. The project assisted SCAG to build local jurisdictions' social and human capital, enhance the quality of planning data and build strong regional and local planning relationships. Another component was to conduct a survey related to GIS, RDP, LDX, and technical assistance as well as the technical challenges that may prohibit local jurisdictions from doing their planning projects. The training provided to all local jurisdictions across six counties in the region through a hybrid setting.

In FY25, the program will continue to provide education, information, and technical assistance to local jurisdictions and stakeholders in the region through its subsequent abovementioned projects. The goal is to increase the usage of SCAG's RDP, technical assistance request, GIS capacity, and Connect SoCal implementation.

B. Mobility Planning & Goods Movement

1) Goods Movement

SCAG's goods movement program integrates freight transportation strategies and policies into regional transportation planning. SCAG continues to work with diverse transportation stakeholders to build support for a comprehensive program of investment in freight infrastructure and associated emissions reductions as reflected in Connect SoCal.

Recent research initiatives have included:

- Evaluation and analysis of the regional goods movement system (including an assessment
 of last mile deliveries to better gauge intra-regional movement of freight and challenges
 associated with last mile deliveries)
- Recommendations for potential application of new technologies and operational strategies including further assessment of global, national, regional, and local supply chains
- Assessment of path forward for the advancement of zero emission technologies

In FY 2023-24, SCAG continued to advance efforts that promoted the efficient movement of goods through the region and provide effective environmental mitigation as well as developing the goods movement component of Connect SoCal 2024.

SCAG has continued to manage the Last Mile Freight Program, funded in partnership with the Mobile Source Air Pollution Reduction Committee (MSRC). The LMFP is a grant program focusing on the commercial deployment of zero-emission (ZE) or near-zero emission (NZE) heavy- and/or medium-duty on road trucks (including ZE/NZE equipment and supporting infrastructure). Continuing through FY 2024-25, SCAG will support ongoing analyses of numerous planning and technical development, working in coordination with partner agencies and private sector stakeholders to evaluate the region's supply chain and goods movement system to enable greater efficiencies while reducing emissions. These efforts will support the development of an update to the Comprehensive Regional Goods Movement Plan and Implementation Strategy in FY 2024-25 that will serve as a foundational report to inform the next Connect SoCal.

SCAG also collaborated closely with regional stakeholders to provide input into state and federal grant processes. Specifically, SCAG coordinated responses to competitive federal and state discretionary grant funding opportunities.

SCAG also continued to support the aims of the Southern California National Freight Gateway Collaboration, a group comprised of key local, regional, state, and federal representatives formed to address infrastructure, environmental, and community quality of life challenges presented by the unprecedented growth in goods movement.

SCAG will also continue work on approaches for integrating clean fuels technology, including a study focused on developing a regional blueprint for medium- and heavy-duty truck zero-emission supporting infrastructure, and other mitigations for neighborhood truck intrusions in port-adjacent disadvantaged and Environmental Justice (EJ) communities.

2) Regional Transit & Passenger Rail Planning

During FY 2024-25, SCAG will continue coordinating with transit operators in its planning efforts, as required by the Federal regulations for metropolitan transportation planning, and pursuant to the Memoranda of Understanding (MOUs) between SCAG and transit operators in the region that was updated and executed in FY 2017-18. SCAG will accomplish this through ongoing meetings of the Regional Transit Technical Advisory Committee (RTTAC) and direct one-on-one engagement with transit agencies.

Staff will continue to implement the Federal performance-based planning requirements regarding transit safety and transit asset management (TAM), including updating performance targets and integrating the operators' Public Transportation Agency Safety Plans (PTASPs) and TAM Plans into the planning process. In FY 2023-24, SCAG worked with transit operators to finalize the regional transit safety and TAM targets to be included in the 2024 RTP/SCS. In FY 2024-25, SCAG will report on transit safety and TAM performance in the FTIP.

SCAG, in coordination with the RTTAC, had previously updated its methodology for identifying high quality transit corridors and major transit stops, consistent with SB 375, SB 743, and CA Public Resources Code. The methodology is documented in the Connect SoCal 2024 Mobility Technical Report. In FY 2022-23, SCAG began updating its assessment of high-quality transit corridors and major transit stops as part of Connect SoCal development. In FY 2023-24, SCAG finalized an updated assessment of high-quality transit corridors and major transit stops for incorporation into Connect SoCal. In FY 2024-25 SCAG will publish an interactive HQTC map for stakeholders.

SCAG's Mobility as a Service (MaaS) Feasibility White Paper evaluated the feasibility of implementing a MaaS system in the region. This whitepaper included the concept of mobility hubs, which were defined simply as locations where there are a range of transportation options that interact and connect with each other. In developing Connect SoCal, SCAG staff conducted additional research and developed a regionwide baseline network of mobility hubs. In FY 2023-24, SCAG staff secured the support of a consultant to develop mobility hub design and implementation guidance. In FY 2024-25, SCAG will support the implementation of mobility hubs across the region.

SCAG's Integrated Passenger and Freight Rail Forecast study was the first comprehensive and coordinated assessment of the future regional rail network. In FY 2022-23, SCAG leveraged the study findings to support the Connect SoCal update, and in FY 2023-24 continued to support the advancement of Metrolink's Southern California Optimized Rail Expansion (SCORE) program, a \$10 billion capital improvement program — grade crossing, station and signal improvements, as

well as track additions and work that accelerates progress towards Metrolink's zero-emissions future.

3) Active Transportation

SCAG's Active Transportation Program works to integrate active transportation into the regional transportation planning processes and support local actions to implement the regional plan. During FY 2023-24, SCAG continued to work with a wide variety of active transportation stakeholders to develop plans, conduct analysis, and access funding to advance policies adopted in Connect SoCal. Staff coordinated regular meetings of the Safe and Active Streets Working Group to facilitate regional collaboration on the policies included in the RTP/SCS as well as share best practices. SCAG collaborated with the Active Transportation Resource Center (ATRC) and UC Berkeley Safe Transportation Research and Education Center (SafeTREC) to transfer, expand, and enhance the SCAG regional Active Transportation Database (ATDB) so that it can function as a userbase for the entire State of California (under Caltrans' oversight). In FY 2024-25, SCAG will continue to work with a variety of active transportation stakeholders to develop plans, conduct analysis, and access funding to further the aims of Connect SoCal.

SCAG also continued to collaborate with the County Transportation Commissions (CTCs) on the Regional Active Transportation Program (ATP). SCAG represents the large MPOs on the statewide Active Transportation Program Technical Advisory Community and facilitates ongoing discussions with the CTCs and other regional stakeholders to enhance the selection, delivery, and evaluation of ATP projects. Staff attended State CTC meetings to comment on ATP Cycle 7 funding levels and guidelines and convey concerns of our member jurisdictions. In FY 2024-25, SCAG will work with the state and our partners to identify and recommend competitive projects for ATP Cycle 7 statewide and regional funding.

As part of SCAG's Transportation Safety Program, *Go Human* addresses the safety of people who walk and bike, who are disproportionately harmed by traffic-related injuries and fatalities. SCAG's *Go Human* resources support delivery of projects awarded funding through the California Active Transportation Program (ATP) More information about *Go Human* is detailed in the Transportation Safety section, beginning on page 12.

4) Reconnecting Communities

In FY 2021-22, SCAG received federal funding to develop a Highways to Boulevards Regional Study, which will identify opportunities to reconnect communities by removing, retrofitting, or mitigating transportation facilities such as highways or railways that create barriers to community

connectivity. The Highways to Boulevards Regional Study furthers Connect SoCal's vision for a more resilient and equitable future. In FY 2023-24, SCAG secured consultant support for work on the Study. SCAG anticipates engaging stakeholders in the Study through April 2025. Work will include reviewing existing conditions as well as all ongoing highways-to-boulevards, freeway caps and railroad conversion projects in the region; establishing a framework and a set of metrics for the identification of transportation facilities to reconnect communities; identifying and evaluating projects in the region that are potentially viable candidates for future improvements for reconnecting communities, particularly those intersecting with Priority Equity Communities; developing conceptual designs for a subset of priority projects; and creating a guide for jurisdictions to mitigate the negative impacts of transportation facilities.

5) Clean Technology

In FY 2023-24, SCAG continued its Clean Technology Program work efforts to create a holistic and coordinated approach to de-carbonizing or electrifying passenger vehicles, transit, and goods movement vehicles. As part of this program, SCAG continues to conduct planning studies addressing passenger vehicles and medium and heavy-duty trucks; supporting implementation of Connect SoCal through outreach and technical assistance; and finalizing the clean technology strategies of the 2024 Connect SoCal final plan. SCAG also supports the federal Department of Energy (DOE) Clean Cities Program and several related grants. The following accomplishments occurred in FY 2023-24:

- SCAG's Regional Council adopted Resolution No. 23-654-5, which sets forth SCAG's Clean Transportation Technology Policy, a plan for advancing zero or near-zero emission transportation systems, with an emphasis on technology neutrality
- Continued work on the Southern California Zero Emission Infrastructure (ZETI) Study
- Successfully conducted a re-designation hearing and received recertification of our Clean Cities Coalition
- Partnerships with various stakeholders to pursue grant opportunities, or host speaker events
- Completion of the Clean Technology Compendium and supporting documentation for Connect SoCal 2024.
- Initiated a Clean Cities Coalition Strategic Plan (to be completed by March 31, 2024)

For FY 2024-2025, SCAG aims to enhance its Clean Technology Program, aligning closely with the objectives outlined in the Clean Cities Coalition Strategic Plan. In response to stakeholder input, SCAG plans to organize workshops and consider conducting further studies, utilizing insights from

the Clean Technology Compendium. Additionally, SCAG is committed to exploring effective methods to assist local jurisdictions in the implementation of Clean Technology strategies, as detailed in the Connect SoCal 2024 plan. This approach is designed to foster a more integrated and impactful application of clean technology initiatives across Southern California.

6) Broadband

In FY 2023-24, SCAG completed and advanced several initiatives which plan and promote ubiquitous broadband deployment and access in the SCAG region to facilitate economic prosperity and equitable access to digital services and opportunities, and to provide the necessary infrastructure and supporting policies for ITS, smart cities strategies, and emerging transportation technologies and innovations. Initiatives are as follows:

- SCAG's Regional Council adopted Resolution No. 23-654-4, formalizing the Final Digital Action Plan, which lays out potential action items SCAG will undertake to bridge the digital divide.
- Awarded \$1 million from the California Public Utilities Commission's (CPUC) Local Agency Technical Assistance (LATA) Program, to conduct a Last-Mile Broadband Infrastructure Assessment.
- Initiated the Regionwide Affordable Connectivity Program Campaign under SCAG's Go-Human 2.0 program and awarded \$500,000 from the Federal Communications Commission (FCC) to support work efforts.
- Initiated SCAG's Broadband Permit Streamlining Project, expected to be completed by April 2024.
- Continued work efforts under the Strategic Services contract, with respect to grant applications and GIS analysis.

For FY 2024-25, SCAG will continue to advance work on the Last-Mile Infrastructure Assessment Project, Strategic Services Contract, finalize Broadband Permit Streamlining Project, continue work efforts to assist in bridging the digital divide, and integrate broadband work efforts into the ITS and Smart Cities Program.

7) Intelligent Transportation Systems

Intelligent Transportation Systems (ITS) are composed of technology applications and integration that allows system operators and users to better manage and optimize the use of transportation system capacity. Ensuring coordination and consistency of implementation of ITS strategies on a region-wide basis and between jurisdictions is crucial to maximizing the benefits of ITS projects.

SCAG continues to facilitate such coordination efforts through its regular and timely updates of the Regional ITS Architecture.

In FY 2023-24, SCAG worked with its consultant to provide support for Connect SoCal 2024 ITS related projects and initiated work efforts to update and maintain the Regional ITS Architecture. In FY 2024-25, SCAG will continue to update its respective ITS Architecture in order to conform to Federal standards.

8) Smart Cities and Mobility Innovations

In FY 2023-24, SCAG continued work efforts on the \$2.5 million-dollar Sustainable Communities Program (SCP) – "Smart Cities and Mobility Innovations" (SCMI) Call for Projects. The SCMI Program supports the implementation of Connect SoCal Key Connections focusing on Smart Cities & Job Centers, Go Zones, and Shared Mobility/Mobility as a Service, by providing direct technical assistance to local jurisdictions to examine strategies to reduce greenhouse gas emissions. SCMI project categories include curb space data collection, technology assessment or adoption plans, parking management.

In FY 2023-24, SCAG completed its Future Communities Pilot Program, an approximately \$4 million partnership with MSRC and local jurisdictions that began in 2019, to pilot the use of new technologies and enhanced data analytics to reduce vehicle miles traveled and greenhouse gas emissions from local travel and municipal operations. Upon completion of the eight pilot demonstrations, SCAG will conduct final evaluation, reporting on key performance indicators, identifying opportunities for further refinement and for replication by other jurisdictions, and recommending strategies to promote wide-scale adoption of best practices.

In FY 2024-25, SCAG will continue to advance the SCMI projects towards completion, setting the stage for future funding and implementation opportunities. Further, SCAG will develop an internal work plan, and initiate a Smart Cities Strategic Plan to layout a roadmap of SCAG's Smart Cities Program. Research, planning, and outreach are essential to support SCAG in identifying and building support for strategies that will help our region achieve increasingly aggressive GHG reduction targets. Resources in this category will support an array of work at SCAG that will inform future Calls for Projects and implementation efforts, including a future Sustainable Communities Program (SCP) focused on Smart Cities, facilitating the implementation of SCAG's Smart Cities Strategic Plan. The initial round was released in February of 2021. SCAG's SCP is a technical assistance program that provides direct resources to jurisdictions and agencies for local planning and serves as the primary implementation tool of Connect SoCal, to reduce greenhouse gas (GHG) emissions and motorized Vehicle Miles Traveled (VMT), and promote healthy, connected, and

equitable communities.

C. Integrated Planning & Programming

1) Transportation Programming

SCAG has been collaborating with FHWA and Caltrans on the development and implementation of a statewide and regional performance-based planning and reporting program in fulfillment of federal MAP-21/FAST Act transportation system performance management requirements. SCAG will continue to coordinate with FHWA and Caltrans and will also continue our active participation in statewide technical work groups, workshops and in other inter-agency performance monitoring information exchange opportunities in support of MAP-21/FAST/IIJA federal performance-based planning and reporting objectives.

The FTIP is another instrument used to assess regional performance toward achievement of Connect SoCal goals. To ensure the FTIP is on-target and consistent with Connect SoCal objectives and budgets, SCAG monitors FTIP implementation through use of an enhanced FTIP database to improve project tracking and performance assessment; maintenance of various regional transportation monitoring programs, including the Highway Performance Monitoring System (HPMS) and Regional Transportation Monitoring Information System (RTMIS); and processing of monthly FTIP amendments to reflect regional transportation policy or budget changes, shifting conditions, and transportation project additions, revisions, or deletions.

Additional projects undertaken in FY 2023-24 included coordination with all 197 local jurisdictions (cities and counties) in the SCAG region to facilitate the annual collection of data in support of the HPMS; data collection and analysis in support of various activities related to regional performance assessment, including the acquisition, processing, and analysis of demographic, transportation, housing, educational, and economic data in support of the SCAG jurisdictional Local Profiles reports; review and analysis of annual Average Vehicle Occupancy (AVO) reporting for two Orange County toll facilities including the Transportation Corridor Agencies (TCA) and Orange County Transportation Authority (OCTA), and subsequent provision of compliance certification letters; and acquisition, review, and approval of the reporting of Congestion Management and Air Quality (CMAQ) funded projects provided by the six SCAG regional County Transportation Commissions (CTCs), including the uploading of the required project information into the Federal User Profile and Access Control System (UPACS) – CMAQ database.

2) Congestion Reduction

The existing congestion problems experienced in the region today are only expected to worsen due to projected growth in population, employment, and associated travel demand. Consequently, SCAG has engaged in several regional initiatives to identify strategies to manage congestion.

A poorly maintained transportation system impedes traffic flow and creates unsafe conditions for system users. SCAG recognizes this fact and continues to support greater commitments to system performance and system preservation in Connect SoCal. In FY 2024-25, SCAG will integrate our efforts to assess, monitor, and track activities that help to maintain and preserve the region's transportation system assets.

SCAG has continuously evaluated congestion pricing alternatives and their applicability for the region over the last two decades. This has resulted in establishment of a regional express lane network detailing the build-out of the existing and planned network of managed express lanes across Southern California and integration with one or more pilot projects for cordon/area pricing within specific major activity centers. Associated concepts of operations were developed and has been updated to reflect their status as living document for incorporating latest assumptions in each RTP/SCS update. Work in FY 2024-25 builds from recent work to explore equity issues related to pricing and zero-emission areas and continues to assess pricing and broader incentive concepts, including a focus on evolving baseline travel needs, potential equity implications, and the integration of innovative technologies.

SCAG continues to improve our Congestion Management Process (CMP) through better coordination and integration of all our transportation planning and programming activities, as well as updates of our RTP/SCS and FTIP. SCAG's Transportation Demand Management (TDM) Strategic Plan identifies TDM policies and programs that increase the efficiency of the transportation system, reducing VMT and GHG emissions through alternative modes of travel. SCAG has been working towards implementing the Strategic Plan's recommendations. In FY 2024-25 SCAG will explore developing a TDM data clearinghouse, which would allow practitioners throughout the SCAG region to access a central repository to report their data and review data from other practitioners to evaluate the effectiveness of TDM strategies over time as well as the potential applicability of strategies used by neighboring jurisdictions. The TDM data clearinghouse would also support SCAG's partners in their efforts to mitigate VMT in compliance with SB 743. Currently, VMT mitigation data is not centrally stored, readily available, or standardized.

3) Infrastructure Financing

New funding sources are needed to address the mobility, air quality, and land use needs facing the region. Several promising transportation and land-use strategies will require significant funding levels for the region to adequately address the challenges in these areas. Without an infusion of sufficient and reliable funding, the region will not be able to demonstrate the required attainment of health-based national ambient air quality standards or comply with State requirements for GHG emission reductions or ensure a sufficient supply of affordable housing.

Despite passage of Senate Bill 1 (Road Repair and Accountability Act of 2017), local streets and roads and bridges are not projected to meet state of repair performance measures without significant additional funding. Additionally, increasing fuel efficiency and adoption of alternative fuel vehicles undermines the long-term stability of the gas tax as a key transportation funding source. In FY 2024-25, resources continued to be dedicated to identifying more efficient and sustainable means of generating revenue to support transportation system investments and associated mitigation needs as part of the development of the technical and policy framework for the Connect SoCal 2024 financial plan. Efforts have included analyses of financial and economic conditions, identification of new and innovative financing opportunities, investigation of various public-private partnership initiatives, and continuing support of local partners pursuing innovative funding strategies. In FY 2024-25, SCAG will continue efforts to move forward on these strategies.

The \$47 million State-funded Regional Early Action Plan (REAP) grant program provided a new funding source to support a number of studies around infrastructure investments that accelerate housing production. SCAG has funded both subregional Councils of Government and jurisdictions in studies focused on infrastructure and other utility investments needed to support housing development as well as financing structures such as tax increment financing districts and other special zones that can finance infrastructure.

In prior years, SCAG conducted extensive outreach to develop the REAP 2021 program. SCAG was allocated \$246 million in funding to support implementation of the SCS with a focus on infill housing development, reduction of vehicle miles travelled and affirmatively furthering fair housing. In FY 2024-25, with REAP 2021 funding, SCAG will offer a \$35 million pilot program called Regional Utilities to Support Housing (RUSH), which will target utility infrastructure planning and capital projects that align utility investments with sites or areas identified for housing production in a city or county's Housing Element. Another REAP 2021 program called Housing Infill on Public and Private Lands (HIPP) will fund corridor wide studies, planned and investments that accelerate housing production, which may include additional infrastructure investments. SCAG will also

launch an \$80 million County Transportation Partnership Program, a competitive grant program offered to the CTCs. Grants will fund planning, implementation projects, infrastructure investments, and innovative technology projects aimed at reducing VMT in infill communities.

4) Aviation & Airport Ground Access

SCAG is focused on the region's airports and aviation system's airport ground access and surface transportation system. Although SCAG does not have regulatory or developmental authority over airports, it does maintain an updated list of airport ground access projects in the regional transportation plan. SCAG plays a critical consultative and collaborative role with regional airports, federal agencies, Caltrans, transportation agencies and commissions, academic institutions, industry associations, and other transportation stakeholders.

For FY 2024-2025, the SCAG Aviation and Airport Ground Access program will focus on implementing Connect SoCal 2024 and exploring new opportunities and partnerships. Part of this implementation will include working with the region's airports and transportation agencies to ensure that the airport ground transportation and landside projects are updated and amended on the Connect SoCal and Federal Transportation Improvement Program project lists. Building off the work of the Aviation and Airport Ground Access and Travel and Tourism technical reports in Connect SoCal 2024, SCAG will continue to foster working relationships with agency partners in aviation systems and transportation planning, as well as building new relationships with agencies and organizations working on travel and tourism in the region and the State of California. In particular, the Travel and Tourism Technical Report demonstrated potential areas of collaboration with federal lands management agencies and will be explored further.

D. Housing

SCAG has grouped its Housing Program with the Connected Communities Program to focus housing on land use policies that align growth of housing that meets the needs of SCAG's residents and aligns with SCAG's priority growth areas. A core component of this work is funded through the Regional Early Action Program (REAP) planning grants which included \$47M in 2019 and over \$100M for housing supportive projects in 2021. In FY 2024-25, SCAG will continue to coordinate project delivery across program areas, including removing barriers to housing production, new financing sources, smart permitting, utility infrastructure to support housing, and integrated land use and civic engagement, among others. Plans and projects focus on coordinating sustainable transportation, land use and regional housing policies, and other issues in local planning. Emphasis will be placed on local and regional planning for GHG reductions and

implementation of strategies in Connect SoCal. Beyond REAP 1, SCAG is set to fund all call for projects under the REAP 2.0 program, which included a \$246M allocation to the region. The REAP 2.0 program is grounded in advancing infill development, affirmatively furthering fair housing, and in reducing VMT. REAP 2.0 will be a critical resource to advance SCS implementation through housing development and mobility improvements that serve the region.

Of note, the Connected Communities unit is focused on community development and the intersection of land use and transportation planning. A key undertaking in the next fiscal year will be to explore the concept of 15-minute communities across the SCAG region a strategy that can enhance equity, mobility, connectivity and resilience.

E. Sustainable & Resilient Development

SCAG's Sustainable and Resilient Development Program is a core effort for implementing Connect SoCal. The program demonstrates that the region can meets its growth needs while also achieving air quality, resilience, and conservation goals through local land use and policy changes along with targeted transportation and housing investments. Overall objectives of the Sustainable and Resilient Development Program are achieved through a variety of projects:

A priority for the Sustainable and Resilient Development Department is to implement policies in Connect SoCal that will help meet state greenhouse gas (GHG) emissions reduction targets and advance sustainable land use strategies by collaborating with local stakeholders to identify and support implementation opportunities. The department is also focused on regional resiliency or improving the capacity of the SCAG region's built, social, economic and natural systems to anticipate and effectively respond to changing conditions, acute shocks, and chronic stressors by creating multiple opportunities for a sustainable, thriving and equitable future.

In FY 2024-25, SCAG will implement the Climate Adaptation Framework by collaborating with local jurisdictions on data and communication tools to translate climate adaptation strategies into action. SCAG will provide technical assistance to help ensure state GHG reduction fund monies are available to Southern California region jurisdictions and stakeholders and provide support for competitive applications from stakeholders. The department will also engage partners and stakeholders on potential resource conservation strategies and establish approaches to support implementation of regional policies and recommendations for conserving and restoring natural and agricultural lands through data resources, technical assistance, and partnerships, including supporting Regional Advance Mitigation efforts. Another effort will be to advance recommendations in Connect SoCal 2024 by examining the market and non-market benefits of

agricultural lands - including analysis on the nexus of agricultural lands preservation and infill growth strategies to reduce vehicle miles traveled (VMT).

F. Inclusive Economic Growth

Because of the leadership of Senator Susan Rubio, SCAG received \$3.5M in one time state funding to implement core recommendations of the Inclusive Economic Recovery Strategy (IERS), with deliverables focused on identifying and supporting access to family supporting jobs, increasing contracting opportunities for small and minority-owned businesses, addressing tribal data needs, and creating a subregional job quality index. This work is ongoing and will continue through FY 2024-25.

In FY 2023-24, SCAG developed the Job Quality Index framework to identify and measure the attributes that contribute to job quality in the region, completed an analysis of the economic impacts of inequality in the region, and released the Inclusive Contracting Toolkit, a roadmap for to support a shift to inclusive contracting policies, programs, and practices. The results of the job quality index were shared at SCAG's 2023 Economic Summit.

In FY 2024-25, SCAG will assess tribal data needs to support tribal resilience, complete a study on the intersectional barriers to economic opportunities in the region, and publish a report with recommendations and best practices for expanding apprenticeship pathways in the region.

In FY 2023-24, the Regional Council approved the Sustainable Communities Program Call for Civic Engagement, Equity, and Environmental Justice (SCP CEEEJ) grant program. A total of 11 projects were awarded more than \$4 million funded by REAP 2.0 and SB1 funds. SCAG staff will manage the projects through FY 2024-25.

In FY 2023-24, SCAG released two notices of funding availability for fellowship opportunities at SCAG. As a result, eight Fellows were selected to support SCAG efforts to implement Connect SoCal. Fellows are seeking to establish a career in or studying in the areas of housing, urban planning, public administration, public policy, data science, health administration, business, public health, or related areas of study. The fellowship program will help prepare the Fellows for a future in the public sector while supporting key SCAG programs.

G. Regional Demographic Forecasting & Policy Analysis

In FY 2023-24, SCAG integrated the results of an extensive local jurisdiction outreach process into the growth forecast down to the Transportation Analysis Zone (TAZ)-level. This built upon the

previously developed county and regional forecasts for Connect SoCal 2024 which considered fundamental changes in the region's growth trajectory over the next 30 years and used the newly available Census 2020 as a benchmark. By linking the forecast at all scales with local planning efforts, SCAG ensured that the ensuing forecasted regional development pattern can meet statutory targets.

SCAG strengthened its relationships with Southern California's universities and colleges, along with international research and planning partners, to expand the knowledge base and enhance the quality of long-range planning activities. SCAG hosted the 34th annual SCAG/USC Demographic Workshop which hit a record attendance of over 400. Staff generated preliminary results from a research project to use location-based services data to better understand what kinds of land use planning interventions are most effective for decreasing Vehicle Miles Traveled in order to support scenario and plan strategy development for Connect SoCal 2028.

SCAG continued being a Census data resource: as the region's affiliate to the state Census Data Center network, SCAG prepared timely, insightful reports following each major Census data release. SCAG also improved the resource delivery of the annual Economic Summit, integrating a new roundtable of economists in a policy-focused events which also highlighted Connect SoCal 2024's economic and equity benefits and made a wide range of updated economic data easily accessible.

In FY 2024-2025, SCAG will deliver the final regional growth forecast and growth vision for Connect SoCal 2024 and continue to be a resource for the regional demographic and economic data through engagement, resources, and the Annual Demographic Workshop and Economic Summit.

SCAG will continue to work on economic resilience and equity-oriented projects to provide local assistance for economic development, job creation, housing construction, and potential financing for infrastructure investments. SCAG will also continue to lead research and policy impact analysis for the implementation of Connect SoCal, and for strategic initiatives, corridor studies, and scenario development; Address emerging research needs in the areas of demographic change, the built environment, housing, travel behavior, health, and inequality, providing in-house research solutions which support regional plan development, scenario planning, and transportation planning.

H. Modeling & Forecasting

1) Data & Visualization

In FY 2023-24, SCAG provided GIS data and visualization support to facilitate agencies' programs and policy analysis and to serve the needs of the agency and stakeholders. SCAG provided geospatial data, analysis and visualization support for Connect SoCal 2024 plan development, including the regional geospatial dataset development and the Data/Map Book production for the Local Data Exchange (LDX) process, spatial and statistical analysis for Equity Analysis Technical Report, and Connect SoCal 2024 map development. SCAG developed value-added land information databases such as general plan, specific plan, zoning code and existing land use at the parcel level (totaling 5 million records) in the SCAG region which was utilized for Connect SoCal 2024 growth forecasting, scenario planning and various regional planning & policy discussions.

In FY 2024-25, SCAG will provide GIS data and visualization support for agency programs and projects through widespread utilization of GIS technology and analytics in data-driven planning, geospatial analysis, and data visualization. This includes the enhancement of Smart Land Information System (SLIS) to update the annual land information database (Annual Land Use) utilizing Python programming-based GIS modeling and automation techniques and methods. Also, SCAG will provide web GIS application development and coordination support for various SCAG programs and projects including Regional Data Platform tool and data management and enhancement, Equity Hub, Highways to Boulevards Regional Study, and Safety Predictive Modeling & Analysis Platform. In addition, SCAG will complete its GIS data curation project, as a part of SCAG GIS data governance implementations efforts, to catalog SCAG's geospatial database including SCAG Datawarehouse, ArcGIS Portal and Enterprise, RDP Enterprise Geodatabase (EGDB), and stand-alone File Geodatabase (FGDB) supporting the GIS applications and RDP Content Library. Furthermore, SCAG will conduct the regional geospatial dataset development in preparation for the Local Data Exchange process of the next Regional Transportation Plan/Sustainable Communities Strategy plan development.

2) Small Area Forecasting & Modeling Support

Major small area forecasting and modeling projects undertaken in FY 2023-24 centered around the development and finalizing of the 2024 RTP/SCS growth forecast. The major component is the socioeconomic data including population and household characteristics as well as the employment sectors necessary for executing the regional travel demand model and Scenario

Planning Model (SPM). Key aspects include data processing, evaluation, and incorporation of demographic data, including the latest 2020 Census, the latest EDD's employment data as well as the parcel land use information.

Further, through communicating, we have been evaluating, quantifying, and incorporating local jurisdictions' growth comments down to detailed TAZ level which is a critical process to ensure a shared growth vision. SCAG launched new efforts to work with the experts and analyze emerging socioeconomic projection methods to enhance our data accuracy. We continue to provide technical data assistance to support SCAG's commitment to advancing justice, equity, diversity and inclusion.

In FY 2024-25, Small Area Forecasting is dedicated to establishing a robust foundation for the 2028 RTP/SCS growth forecast. This involves two critical phases of data evaluation and refinement. SCAG will integrate the latest demographic and employment data from diverse sources and refine parcel-level land use data. Simultaneously, SCAG will develop a new minimum planning unit (MPU) system that incorporates the most current geographic boundaries, including jurisdictional annexations and the latest tract/block group information. SCAG will continue to conduct calculations of socioeconomic growth outlined in the 2024 RTP/SCS, providing crucial support for transportation models, social equity studies, and other planning programs. Furthermore, we aim to enhance our analysis of emerging socioeconomic trends and integrate these methodologies into our forecasting practices.

3) Modeling

In the fiscal year 2023-24, SCAG undertook strategic initiatives to advance transportation modeling tools. The Master-Network Tool (MNT) was enhanced to simplify model network coding for future Regional Transportation Plan (RTP) projects, while a new project focused on refining the traffic assignment model for toll and express lane analysis. SCAG updated the regional travel demand model for the 2024 RTP/SCS, ensuring accuracy by incorporating the latest data and trends. Model enhancements included improved components for forecast analysis, enhanced sensitivities, and optimized software. Additionally, the Scenario Planning Model (SPM) enhanced its analytic capabilities, incorporating an accessibility analysis model to support 2024 Connect SoCal activities. Overall, SCAG demonstrated a commitment to continuous improvement and accuracy in forecasting transportation trends.

In preparation for the 2028 Regional Transportation Plan/Sustainable Communities Strategy, SCAG is laying the groundwork for a new base year model network. This foundational step ensures model adaptability to emerging transportation trends. SCAG will advance transportation

modeling capabilities including completion of the traffic assignment enhancement project, with a specific emphasis on toll and express lane analysis. SCAG will conduct a consultant procurement process for enhancing the SCAG Activity-Based Model (ABM) for 2028 analyses, relying on new household surveys and comprehensive data analyses. Additionally, SCAG will intensify Heavy-Duty Truck (HDT) data collection and analysis from diverse sources, refining the HDT model.

SCAG is dedicated to maintaining model integrity by continuously gathering updated traffic count and speed data to accurately represent current traffic dynamics and infrastructure utilization. In FY 2024-25, a consultant will be engaged to establish survey methodology, initiate a pilot survey implementation plan, and conduct a comprehensive travel pattern survey. This survey is essential for future model enhancements and travel pattern analysis post-pandemic. Additionally, in FY24-25, the focus will be on operating the model for the 2025 FTIP, 2024 RTP Amendment, and the 2024 PEIR Addendum.

In FY2024-25, SCAG's commitment to stakeholder engagement remains strong through the Data Request Service, providing essential information for collaborative decision-making, updating the Model User Online Workshop to align with the latest regional travel demand model and ensuring stakeholders are well-informed. SCAG continues to provide modeling and air quality support to internal and external agencies, while actively expanding stakeholder involvement, such as through the Modeling Task Force meeting. SCAG provides vital support to local jurisdictions, assisting in local projects and sub-regional model enhancements. Collaborations with entities like SBCTA, SGVCOG, VCTC, ICTC, LA Metro, Caltrans, EPA, CARB, AQMDs, and other MPOs, contributing data and feedback for emission analyses and budget tests, highlighting its dedication to environmental and transportation initiatives.

V. Federal Performance-based Planning & Programming

The MAP-21 and subsequent FAST Act federal transportation authorization packages required the establishment, monitoring, and reporting of statewide and regional performance targets and measures relative to Highway Safety, Pavement and Bridge Condition, National Highway System Performance, Freight Movement on the Interstate System, performance of the regional CMAQ program, Transit Asset Management, and Transit Safety. In compliance with these federal requirements, SCAG has continued to coordinate with Caltrans and local stakeholders in the establishment of statewide and regional targets for each of the designated federal planning focus areas and has established a strategy for achieving and monitoring the regional performance targets. More specifically, SCAG worked with Caltrans and local stakeholders on the establishment of two- and four-year regional performance targets for each of the federally designated

performance areas.

In FY 2023-24, SCAG established the Calendar Year 2024 regional transportation safety (PM 1) targets, which are required to be updated annually. SCAG also worked with Caltrans and other stakeholders on developing statewide targets for Performance Management Package 2 (PM 2), which addresses National Highway System (NHS) pavement and bridge condition; and federal Performance Management Package 3 (PM 3), which evaluates NHS system performance, freight movement, and the CMAQ program. SCAG also developed an 'existing conditions' report to support and inform discussions on PM 2 and PM 3 target setting. The federal performance measures and associated targets were presented in the System Performance Report included in the Connect SoCal 2024 Performance Monitoring Technical Report.

For the two transit related performance measures, SCAG's efforts are discussed in the preceding section on Regional Transit and Passenger Rail. For FY 2024-25, SCAG will coordinate with Caltrans on the establishment of updated statewide and regional PM 2 and PM 3 targets, along with the updated Calendar Year 2024 transportation safety targets (PM 1). SCAG will provide periodic updates to regional stakeholders on progress being made toward achieving the established regional performance targets. Furthermore, SCAG will continue to allocate appropriate resources toward compliance with the federal performance monitoring and reporting effort and will account for activities associated with fulfillment of these requirements.

In FY 2024-25, SCAG will coordinate with Caltrans in the development of statewide and regional performance targets in support of the newly introduced federal performance measure for the monitoring and reporting of tailpipe GHG emissions.

For FY 2024-25, SCAG will also continue to collaborate with FHWA and Caltrans in statewide technical work groups, workshops and in other inter-agency performance monitoring information exchange opportunities in support of federal performance-based planning and reporting objectives. Additionally, SCAG will initiate a performance-based planning and programming and project selection improvement program that builds off the successful establish of new program guidelines for the selection of projects to be funded with CMAQ, Surface Transportation Block Grant (STBG), and Carbon Reduction Program (CRP) dollars.

VI. Overview of Public Participation & Consultation

A. Public Participation Plan (PPP)

Input and engagement from the public is critical in SCAG's development of transportation and

sustainability plans for such a large and diverse region. SCAG relies on public participation as the essential element to the ground-up and integrated approach to SCAG's planning activities. SCAG adopted a Public Participation Plan in April 2022 that details goals, objectives and state/federal requirements for providing the public and stakeholders with opportunities to understand, follow, and actively participate in the regional planning process. The updated PPP reflects recommendations by the Special Committee on Equity and Social Justice and helps to guide future engagement activities, including those planned for the implementation of Connect SoCal 2024. SCAG will begin work in the next fiscal year for the next update to its PPP in 2025.

Consistent with state and federal regulations, SCAG provides for formal comment periods for the RTP/SCS, FTIP, as well as other major plans, projects, and programs. The agency also engages in regular activities that provide on-going opportunities for public input at public meetings, hearings and workshops, an always available 'contact us' link and form on the agency website. SCAG reviews, addresses and incorporates as appropriate, all comments received. In addition, the PPP includes language to assist transit operators that are relying on SCAG's FTIP public participation process to satisfy the public participation requirements for their Program of Projects, under 49 U.S.C. Section 5307.

SCAG is also required to demonstrate its compliance with U.S. Department of Transportation Title VI requirements every three years. An update to SCAG's Title VI Program, which includes the agency's Language Assistance Program for Limited English Proficient populations (also referred to as LEP Plan), Public Participation Plan, and subrecipient monitoring procedures, was adopted by the Regional Council in September 2023, and anticipated to be approved by FTA by end of FY 2023-24.

B. Equity & Social Justice

The updated 2023 Title VI Program included information about SCAG Regional Council Resolution 23-658-1, adopted on September 7, 2023, which affirmed its commitment to meaningfully advance justice, equity, diversity, and inclusion, and declared its intent to end racial and social disparities internal to the agency, strengthen the way it engages and convenes to protect and expand community voice and power, and work in partnership with others to close the gap of racial injustice and better serve the region's communities of color.

With the development of its Language Assistance Program, SCAG is working toward improving its strategies to engage and seek input from traditionally underserved populations by providing translations of key materials into Spanish, Chinese, Korean and Vietnamese, the four most widely

spoken languages in the region's households other than English. The Language Assistance Program also provides for interpreters in these languages at workshops and other public meetings, with 72 hours notification.

As part of its outreach process, SCAG has been implementing a comprehensive public information and communications program to inform stakeholders, partners and the general public about agency programs, plans, services and initiatives using websites, social media, video production, publications, e-newsletters, op-eds, fact sheets, media advisories and news releases.

- Provide alerts via email, social media, electronic newsletters and in-person presentations
 to local governments, community organizations, academic groups, business organizations,
 environmental advocacy groups, Tribal Governments, under-represented groups, and
 historically underserved groups.
- Increase opportunities for public engagement through video and web conferencing.
- Update SCAG's websites to provide the latest news, notices of public comment period dates/times, and opportunities to provide comment.
- Design and adopt innovative engagement approaches to disadvantaged communities (DACs) through a wide range of Community-Based Organizations (CBOs).

C. SCAG Regional Offices

In addition to its main headquarters in Los Angeles, SCAG operates a Regional Office in five (5) other counties in Southern California and has videoconferencing sites at three (3) additional locations throughout the region. Videoconferencing further enhances the agency's outreach efforts as well as accessibility to the public. Through these Regional Offices and videoconferencing sites, SCAG can engage an extensive group of stakeholders in its planning and programming processes by facilitating meetings, workshops, and other events and enhances the level of convenience for members, stakeholders and others interested in learning more about regional planning. SCAG will continue to advance its public participation and consultation efforts using its Regional Offices.

D. Native American Tribal Governments Consultation

There are 16 federally recognized Native American Tribal Governments in the SCAG region. SCAG's Bylaws provide Tribal Governments a formal voice in the regional planning process, including voting representation on the Regional Council and policy committees. In response to state and federal consultation requirements, as well as public participation needs and environmental justice

concerns, SCAG is continuing to develop processes to ensure that Tribal Governments' concerns are reflected in the regional transportation planning and programming processes, including developing documented procedures for consultation with Indian Tribal Governments.

SCAG has been providing updates to the Tribal Alliance for Sovereign Indian Nations (TASIN) and TASIN has helped SCAG with the selection of elected Tribal Councilmembers to serve on SCAG's Regional Council and policy committees. SCAG will continue engagement to consult with Tribal Governments in FY 2024-25 to exchange information, have consultation meetings, provide updates, and obtain input on the implementation of Connect SoCal and develop potential mitigation measures with regards to Tribal Cultural Resources for future planning cycles. SCAG has obtained a consultant who will focus on Tribal engagement and outreach. This important work has already begun, including bi-weekly check in calls with tribes that expect to submit grant applications, to ensure they are on-track with their applications, as well as regular check in calls with SCAG staff providing technical assistance to tribes that are working on grant applications to support staff and provide cultural context and assistance to those who may need it.

E. Federal Land Management Agencies Consultation

SCAG informs all land management agencies through public notices during times of plan development or project specific recommendations. Federal land management agencies receive public communication through our regional planning partnerships contact lists or receive direct communication from staff as needed.

VII. SCAG Organizational Structure and Decision-Making Steps

General Assembly (GA) – SCAG is governed by official representatives from every member city, county and CTC through the GA which annually convenes SCAG's membership and helps set the course for the coming year. The GA is a forum where policy matters can be identified and addressed. The GA also adopts the General Fund budget for the next fiscal year, ratifies SCAG officer positions, and considers approval of any proposed changes to the SCAG Bylaws, as well as any proposed resolutions for adoption by the GA.

Regional Council (RC) – The primary decision-making occurs through SCAG's RC, a governing body comprised of elected officials representing six (6) counties and 191 cities in the SCAG region. The SCAG Bylaws also provide for RC representation from each of the CTCs, the federally recognized tribal governments, air quality agencies and the Transportation Corridor Agencies. In September 2014, the RC also approved the addition of a public transportation representative to serve on the body to represent the transit interests of all the operators in the SCAG region. SCAG's

policy-making process is guided by the work of SCAG's three major Policy Committees: The Transportation Committee; the Community, Economic and Human Development Committee; and the Energy and Environment Committee. Members of the RC serve on one of the three Policy Committees for two-year terms.

The following summarizes the roles of the Policy Committees as well as other committees with SCAG:

Transportation Committee (TC) – The TC examines regional policies, programs and other matters pertaining to mobility and accessibility, roads and highways, transit, airports and seaports, system preservation and management, goods movement, transportation finance and other aspects of Southern California's transportation system.

Community, Economic and Human Development Committee (CEHD) – The CEHD oversees the agency's efforts to develop regional policies for housing, economic development, land use, growth forecasting, sustainability, and other community development needs.

Energy and Environment Committee (EEC) – The EEC considers environmental and energy-related issues of regional significance, including air and water quality, solid and hazardous waste, habitat preservation, environmental justice, greenhouse gas reduction, and matters pertaining to the California Environmental Quality Act (CEQA).

Legislative, Communications and Membership Committee (LCMC) – The LCMC is responsible for developing recommendations to the Regional Council regarding legislative, communications and membership matters; providing policy direction for the agency's marketing communications strategy, outreach issues/materials and electronic communications systems; reviewing sponsorship opportunities for the agency whose cost will exceed \$5,000; and promoting agency membership. The duties of the LCMC may also include such other duties as the RC may delegate.

Executive/Administration Committee (EAC) – SCAG's core leadership team is represented by the EAC, which includes the RC Officers (President, First Vice President, Second Vice President and Immediate Past President) and Policy Committee Chairs and Vice Chairs. In addition to their critical position in guiding SCAG's regional decision-making process, EAC members play an elevated role as SCAG representatives throughout the region as well as at the state and federal levels. The EAC also addresses matters regarding human resources, budgets, finance, operations, communications and any other matters referred by the RC. Membership includes the SCAG Officers, Chairs and Vice Chairs of the LCMC and the three (3) Policy Committees, the representative from the Tribal Government Planning Board serving on the RC, and an additional four (4) RC members appointed

by the SCAG President. In addition, the President may appoint one (1) member from the private sector to serve on the EAC in ex-officio, non-voting capacity.

Policy Task Forces/Subcommittees – In addition to the Policy Committees, the RC has established a number of task forces, subcommittees, and peer groups to provide for focused attention to specific policy or planning issues. Currently, the groups including but not limited to the ones listed below meet as needed:

- Audit Committee
- General Assembly Host Committee
- Bylaws & Resolutions Committee
- Emerging Technologies Committee
- Nominating Committee

Subregions – A total of 15 subregions represent portions of the SCAG region with shared interests, issues, and geography. Subregions play an important role as a conduit between SCAG and the cities and counties of the region by participating and providing input on SCAG's planning activities. This involvement helps the Regional Council, and its various committees, make better informed decisions.



The 15 subregions in the six (6) counties that make up the SCAG region are listed below.

Imperial County

• Imperial County Transportation Commission (ICTC)

Los Angeles County

- Arroyo Verdugo Communities Joint Powers Authority (AVCJP)
- City of Los Angeles
- Gateway Cities Council of Governments (GCCOG)
- Las Virgenes Malibu Council of Governments
- North Los Angeles County Transportation Coalition
- San Gabriel Valley Council of Governments (SGVCOG)
- San Fernando Valley Council of Governments (SFVCOG)
- South Bay Cities Council of Governments (SBCCOG)
- Westside Cities Council of Governments (WCCOG)

Orange County

• Orange County Council of Governments (OCCOG)

Riverside County

- Coachella Valley Association of Governments (CVAG)
- Western Riverside Council of Governments (WRCOG)


San Bernardino County

 San Bernardino County Transportation Authority (SBCTA)/San Bernardino Council of Governments

Ventura County

• Ventura Council of Governments (VCOG)

	FY 24-25 OWP Activities																																	
	System Planning	Transportation Finance	Environmental Planning	Air Quality and Conformity	ederal Transportation Improvement Program (FTIP)	Geographic Information Systems (GIS)	Planning	Regional Forecasting, Socioeconomic Technical	orridor Planning	Sustainability Program	Modeling	Performance Assessment, Monitoring & Strategy	Public Information & Communications	Regional Outreach and Public Participation	Intelligent Transportation Systems (ITS) and Smart Cities	Clean Technology Program	OWP Development and Administration	Goods Movement	Transit and Rail Planning	The Soboba Tribal Climate Change Adaptation Plan	Special Grant Projects	regional Aviation and Airport Ground Access Ianning	Local Information Services Program	Clean Cities Program	Sustainable Communities Program	Future Communities Initiative	esearch, Planning and Engagement For	Sustainable Communities Regional Early Action Planning (REAP) Grants Program - AB 101	Economic Empowerment	legional Early Action Planning (REAP) Grants	Planning Strategy Development and Implementation	ast Mile Freight Program - MSRC	Inclusive Economic Recovery Strategy (IERS) Implementation Grant	Regional Pilot Initiative (RPI)
10 Planning Factors		015	020	025	030	045	47	E 04	9 0				090	095	100		120	_	140	156	225	230	235	267	275		290		_	_	_	315		325
Support the economic vitality of the metropolitan area, especially by enabling	010	010	020	020	000	0.0	000	000	-	000	0,0	000	030	030	100	220	120	200	210	200	LLU	200	200	207	2,0	200	250	500	500	505	510	010	520	525
global competitiveness, productivity, and efficiency	X	X	X		X			X	X	X			X	X	Х	X	X	X	Х		Х	Х	Х	Х			X		X	X		X	Х	X
2. Increase the safety of the transportation system for motorized and non-motorized																																		
users	X				X	X	Х		X	X	Х	X	X	X	X		X	X	X		Х		X		X		X				X			
3. Increase the security of the transportation system for motorized and non-																																	\Box	
motorized users					Χ		X					X	X	X	Χ		X	X			Χ		Χ										ш	
4. Increase accessibility and mobility of people and freight	Χ	X			X	X	Х		X	X	Х		X	X	X	X	X	X	X			X	X	X		X		X		X	Х	X	\square	X
 Protect and enhance the environment, promote energy conservation, improve the quality of life, and promote consistency between transportation improvements and State and local planned growth, housing, and economic development patterns 	X		X	X	X	Х	X	×	X	×	X		×	×		×	X	X	X	×	х		Х	X	X	×	X	×	×	X			x	x
6. Enhance the integration and connectivity of the transportation system, across and																																	\Box	
between modes, for people and freight	X	X	X		X	X	X	X	X	X	X		Х	X	X	X	X	X	X			X	Χ			X	X			X		Χ	\square	X
7. Promote efficient system management and operation	X	X	X		X		X		X				X	X	X	X	X	X	X				X	X		X				X			\square	
8. Emphasize the preservation of the existing transportation system	Χ	X			Х		X			X			X	X	X	X	X	X	Χ		Χ		Χ				X			X			\square	
9. Improve the resiliency and reliability of the transportation system and reduce or																																		
mitigate stormwater impacts of surface transportation	Χ		X		X		X		X	X	-		X	X	X	X	X	X	Χ	X	750	200	Χ	X			-		_		-		igwdapprox	X
10. Enhance travel and tourism	Χ		Χ		X		Х						X	X			X		Χ		Χ	X	X		X								ш	
		045		225			0.5	0.5-		0.00		007		205	10-	447		405		455	225	225	225	0.00		0.00				0.0-		245	205	205
Federal Planning Emphasis Areas		015	_	025	030	045	050	055	060	065	_	080	_	095	100	115	120	130	140	156		230	235	267	_	280		300	303	305	_	315	320	325
Tackling the Climate Crisis – Transition to a Clean Energy, Resilient Future	X	X	X	X	X	X	X	X	X	X	X	X	X		X	X	X	X	X	X	Χ	Χ	Χ	X	Χ		X			X	Х	X		X
Equity and Justice40 in Transportation Planning	X	X			X	X	X	X		X	X	X	X		X	X	X	X	Χ	X	Χ	X	Χ	X	X		-	X	X	X	X		X	X
Complete Streets	X				X	X	X		X	X	X	X	Х	-	X		X	X	X		Χ				X				X	X	Х			X
Public Involvement	X	X	X	X	X	X	X		X	Χ	X	X	X	X	X	X	X	X	X		Χ	X	Χ	X	X	X			X	X	Χ		Х	X
Strategic Highway Network (STRAHNET)/U.S. Department of Defense (DOD)	X				X		-		-		-	X	X		X		X		-			X			<u> </u>	X	-	+	\vdash				Х	
Federal Land Management Agency (FLMA) Coordination	X		X	3.0	X	20	-			Х	-		X		X		X	2.6	.,			X				-			15		Х		\vdash	
Planning and Environment Linkages (PEL)	X		X	X	X	X	V	3.0	X		V		X		X	34	X	X	X		Χ	X	X	V	Χ	X	V		X		X		$\vdash\vdash$	
Data in Transportation Planning	Χ	X	X	X	X	X	X	X	X		Х		Х		X	X	Χ	X	Х			X	X	X		X	Χ			X	Х	X		X





Final OVERALL WORK PROGRAM Fiscal Year 2024-25



SECTION II

WORK ELEMENTS, PROJECTS, TASKS



OWP Report

PROGRAM: 010 - System Planning

MANAGER: Warren Whiteaker TOTAL BUDGET: \$1,742,894

OBJECTIVE

Transportation System Planning involves long-term planning for system preservation, system maintenance, optimization of system utilization, system safety, and strategic system expansion of all modes of transportation for people and goods in the six-county region, including Imperial, Los Angeles, Orange, Riverside, San Bernardino, and Ventura. Connect SoCal (RTP/SCS) is the primary vehicle SCAG uses to achieve our transportation system planning goals and objectives. As the MPO for this region, one of SCAG's major responsibilities is to develop, administer, and update the RTP/SCS. The primary objective of this work element is to ensure SCAG is fulfilling its roles and responsibilities in this area as the designated MPO and RTPA for this region. SCAG will ensure that Connect SoCal 2024 is consistent with state and federal requirements while addressing the region's transportation needs.

PROJECT: Regional Transportation Plan (RTP)

DEPARTMENT NAME: 412 - Integrated Planning & Programming Dept.

MANAGER: Warren Whiteaker TOTAL BUDGET: \$823,020

PROJECT DESCRIPTION

Maintain, manage, and guide the implementation of the Regional Transportation Plan/Sustainable Communities Strategy (RTP/SCS) or Connect SoCal and initiate its amendments as needed. Ensure that the RTP/SCS is consistent with state and federal requirements while addressing the region's transportation needs.

TASK: 010.0170.01 TASK BUDGET: \$235,636

TASK NAME: RTP Amendments, Management and Coordination

Carryover Ongoing PROJECT MANAGER: Warren Whiteaker





SUMMARY OF PROJECT TASK EXPENDITURES

Category	SCAG	Consultant	Consultant TC	Non-Profits/IHL	<u>Total</u>
Salary	43,666	0	0	0	43,666
Benefits	28,399	0	0	0	28,399
Indirect Cost	107,065	0	0	0	107,065
Travel	6,000	0	0	0	6,000
Consultant	0	27,297	0	0	27,297
In-Kind Commits	23,209	0	0	0	23,209
Total	\$208,339	\$27,297	\$0	\$0	\$235,636

SUMMARY OF PROJECT TASK REVENUES

Fund Source	SCAG	Consultant	Consultant TC	Non-Profits/IHL	<u>Total</u>
FHWA PL	179,130	0	0	0	179,130
TDA	6,000	27,297	0	0	33,297
In-Kind Commits	23,209	0	0	0	23,209
Total	\$208,339	\$27,297	\$0	\$0	\$235,636

PREVIOUS ACCOMPLISHMENTS

Managed and administered the Regional Transportation Plan (RTP), including processing amendments, maintaining project listings, and communication and coordination with the stakeholders and public.

OBJECTIVES

Manage and administer the Regional Transportation Plan (RTP), including processing amendments, maintaining project listing, communication and coordination with the stakeholders and public as applicable. Ensure that the RTP is consistent with state and federal requirements.





CTED	C V V I D		ווח	\cap TC
STEP	S AIND	FRC	טטי	しっこ

Step No	Step Description	Work Type	Start Date	End Date
1	Support outreach activities associated with the development and implementation of Connect SoCal (RTP/SCS) as needed.	Staff/Consultant	07/01/2024	06/30/2025
2	Provide staff support for technical advisory committees and subcommittees as needed and appropriate.	Staff	07/01/2024	06/30/2025
3	Review, comment, and coordinate transportation studies conducted by partner agencies to ensure consistency with the adopted RTP/SCS.	Staff	07/01/2024	06/30/2025
4	Monitor, manage, update, and maintain list of RTP/SCS transportation projects and programs.	Staff	07/01/2024	06/30/2025
5	Process amendments to the RTP/SCS as needed.	Staff	07/01/2024	06/30/2025

Product No	Product Description	Completion Date
1	Meeting agendas and minutes from the Transportation Committee, other technical committees, and from public outreach.	06/30/2025
2	RTP/SCS Amendments (as needed).	06/30/2025

TASK: 010.0170.09 TASK BUDGET: \$587,384

TASK NAME: Performance-Based Planning and Programming Improvement

Carryover ☐ Ongoing ☑ PROJECT MANAGER: Warren Whiteaker

SUMMARY OF PROJECT TASK EXPENDITURES

Category	SCAG	Consultant	Consultant TC	Non-Profits/IHL	<u>Total</u>
Salary	126,762	0	0	0	126,762
Benefits	82,440	0	0	0	82,440
Indirect Cost	310,809	0	0	0	310,809
In-Kind Commits	67,373	0	0	0	67,373
Total	\$587,384	\$0	\$0	\$0	\$587,384





SUMMARY OF PROJECT TASK REVENUES

Fund Source	SCAG	Consultant	Consultant TC	Non-Profits/IHL	<u>Total</u>
FHWA PL	520,011	0	0	0	520,011
In-Kind Commits	67,373	0	0	0	67,373
Total	\$587,384	\$0	\$0	\$0	\$587,384

PREVIOUS ACCOMPLISHMENTS

New Task in FY25.

OBJECTIVES

The SCAG project selection process for both the FTIP and the RTP/SCS have historically followed a "bottom-up" approach. The FTIP includes all regionally significant (i.e., using the transportation conformity definition) projects regardless of funding source, including projects solely funded by local and/or private sources. The CTCs along with local jurisdictions are responsible for the initial identification of projects that are consistent with the RTP/SCS & submitted to SCAG for recommended inclusion into the FTIP, with the exception of fund sources required to be selected by SCAG. SCAG adopted program guidelines for the competitive, performance-based selection of projects to be funded with CMAQ, CRP, & STBG.

The process for receiving federal and state dollars involves multiple steps before funds are awarded to a project and expended. The process generally begins at the CTC level where projects are nominated by local jurisdictions & CTCs. SCAG & the CTCs develop performance-based project selection criteria that prioritize projects which best enhance the transportation network and address the region's goals of improving mobility and promoting sustainability, including making progress on federal performance measures. All CTCs in the SCAG region also have developed long-range transportation plans to guide their investment strategies. SCAG assesses transportation performance at the system level when developing the RTP/SCS & FTIP consistency amendments. Local agencies and CTCs in turn use the RTP/SCS goals and strategies to guide their project development and county-specific long-range transportation plans.

The effort under this work program is intended to explore how SCAG can improve on a regional, performance-based, uniform approach to prioritize and select project and improve the process for determining effectiveness in performance target realization. Since this work effort spans multiple departments within Planning Division, it requires significant staff effort.

STEPS AND PRODUCTS

Step No	Step Description	Work Type	Start Date	End Date
1	Document current process(es) and outline improvement approach.	Staff	07/01/2024	06/30/2025
2	Conduct stakeholder engagement as appropriate.	Staff	07/01/2024	06/30/2025



OWP Report FY 2024 - 2025

Product No	Product Description	Completion Date
1	Assessment of current process(es) and framework for process improvements.	06/30/2025
2	Staff reports, tech memos, and meeting materials as applicable.	06/30/2025

PROJECT: Congestion MGMT./Travel Demand MGMT.

DEPARTMENT NAME: 417 - Mobility Planning and Goods Movement Dept.

MANAGER: Philip Law TOTAL BUDGET: \$621,090

PROJECT DESCRIPTION

Ensure that Congestion Management and Transportation Demand Management (TDM) strategies are part of the continuing Transportation Planning Process. Develop and refine measures to monitor and evaluate current and projected congestion. Identify strategies to manage congestion for inclusion in the RTP/SCS update. Continue to monitor and review County Congestion Management Programs for consistency with the RTP/SCS and State and Federal Requirements.

TASK: 010.1631.02 TASK BUDGET: \$270,287

TASK NAME: Transportation Demand Management (TDM) Planning

Carryover ☐ Ongoing ☑ PROJECT MANAGER: Courtney Aguirre

SUMMARY OF PROJECT TASK EXPENDITURES

Category	SCAG	Consultant	Consultant TC	Non-Profits/IHL	<u>Total</u>
Salary	57,898	0	0	0	57,898
Benefits	37,655	0	0	0	37,655
Indirect Cost	141,961	0	0	0	141,961
Travel	2,000	0	0	0	2,000
In-Kind Commits	30,773	0	0	0	30,773
Total	\$270,287	\$0	\$0	\$0	\$270,287



OWP Report

SUMMARY OF PROJECT TASK REVENUES

Fund Source	SCAG	Consultant	Consultant TC	Non-Profits/IHL	<u>Total</u>
FTA 5303	234,044	0	0	0	234,044
TDA	5,470	0	0	0	5,470
In-Kind Commits	30,773	0	0	0	30,773
Total	\$270,287	\$0	\$0	\$0	\$270,287

PREVIOUS ACCOMPLISHMENTS

Staff continued implementing SCAG's TDM Strategic Plan with the completion of the TDM Data Standards and Clearinghouse project. Staff also facilitated periodic meetings of the SCAG TDM TAC.

OBJECTIVES

Transportation Demand Management (TDM) is a key strategy for helping the region achieve its mobility, air quality, and sustainability goals. The objective of this task is to develop and promote transportation options to improve mobility in the region by identifying and evaluating strategies that promote alternatives to the single-occupant vehicle (SOV).

STEPS AND PRODUCTS

Step No	Step Description	Work Type	Start Date	End Date
1	Continue updating and refining the TDM toolbox of strategies and other TDM related resources (research, analysis, guidance) to be made available on the SCAG website.	Staff	07/01/2024	06/30/2025
2	Convene regional TDM stakeholders to facilitate coordination and input to SCAG TDM planning efforts.	Staff	07/01/2024	06/30/2025

Product No	Product Description	Completion Date
1	Staff reports, technical memoranda, and meeting materials including agendas, presentations, and meeting summaries	06/30/2025

TASK:	010.1631.04	TASK BUDGET:	¢25 404
IASN.	010.1031.04	IASK DUDGET.	\$25.491

TASK NAME: Congestion Management Process (CMP)

Carryover	Ongoing	V	PROJECT MANAGER: Priscilla Freduah-Agyemang
Carryovor	Origoning	V	Treeter with the Ert. Triesting Treatain rigy chiang





SUMMARY OF PROJECT TASK EXPENDITURES

Category	SCAG	Consultant	Consultant TC	Non-Profits/IHL	<u>Total</u>
Salary	5,501	0	0	0	5,501
Benefits	3,578	0	0	0	3,578
Indirect Cost	13,488	0	0	0	13,488
In-Kind Commits	2,924	0	0	0	2,924
Total	\$25,491	\$0	\$0	\$0	\$25,491

SUMMARY OF PROJECT TASK REVENUES

Fund Source	SCAG	Consultant	Consultant TC	Non-Profits/IHL	<u>Total</u>
FHWA PL	22,567	0	0	0	22,567
In-Kind Commits	2,924	0	0	0	2,924
Total	\$25,491	\$0	\$0	\$0	\$25,491

PREVIOUS ACCOMPLISHMENTS

Staff monitored county transportation commissions for state congestion management programs and also managed SCAG's role in federal congestion management process.

OBJECTIVES

The objective of this task is to ensure congestion management is part of the continuing transportation planning process in accordance with California Government Code 65089 and the U.S. Code of Federal Regulations, 23CFR450.320. Measures to monitor current congestion, evaluate projected congestion, and identify strategies to manage congestion will be incorporated into Connect SoCal 2024. Continue to monitor and review county congestion management programs for consistency with Connect SoCal and state requirements.





CTED	S AND		ווח	\cap TC
SIEF	S AIND	LVC	טטי	$\mathbf{c}_{\mathbf{i}}$

Step No	Step Description	Work Type	Start Date	End Date
1	Monitor and review county Congestion Management Programs for consistency with state requirements.	Staff	07/01/2024	06/30/2025
2	Monitor and review county submissions to Federal Transportation Improvement Program (FTIP) for consistency with USDOT requirements for Congestion Management Process (23 CFR 450.320).	Staff	07/01/2024	06/30/2025
3	Review and refine measures to monitor and evaluate current and projected congestion, and identify strategies to manage congestion for inclusion in the 2024 RTP/SCS.	Staff	07/01/2024	06/30/2025

Product	Product No Product Description		Completion Date
1	1	County Congestion Management Program comment letters	06/30/2025
2	2	FTIP CMP Project list	06/30/2025

TASK: **010.1631.08** TASK BUDGET: \$325,312

TASK NAME: Transportation System Management and Operations

Carryover

Ongoing

PROJECT MANAGER: Warren Whiteaker

SUMMARY OF PROJECT TASK EXPENDITURES

Category	SCAG	Consultant	Consultant TC	Non-Profits/IHL	<u>Total</u>
Salary	70,205	0	0	0	70,205
Benefits	45,658	0	0	0	45,658
Indirect Cost	172,135	0	0	0	172,135
In-Kind Commits	37,314	0	0	0	37,314
Total	\$325,312	\$0	\$0	\$0	\$325,312





SUMMARY	OF PROJECT	TASK REVENUES
---------	------------	---------------

Fund Source	SCAG	Consultant	Consultant TC	Non-Profits/IHL	<u>Total</u>
FHWA PL	287,998	0	0	0	287,998
In-Kind Commits	37,314	0	0	0	37,314
Total	\$325,312	\$0	\$0	\$0	\$325,312

PREVIOUS ACCOMPLISHMENTS

New task in FY25.

OBJECTIVES

Address the region's transportation system management and operations needs and monitor progress. Also, support meeting targets for congestion reduction and system reliability pursuant to federal requirements and builds local capacity for transportation system management efforts.

STEPS AND PRODUCTS

Step No	Step Description	Work Type	Start Date	End Date
1	Develop regional TSMO Plan	Staff	07/01/2024	06/30/2025
2	Convene regional TSMO working group to advance system management efforts	Staff	07/01/2024	06/30/2025

Product No	Product Description	Completion Date
1	Regional TSMO Plan	06/30/2025
2	Staff reports, tech memos, and meeting materials	06/30/2025

PROJECT: System Management and Preservation

DEPARTMENT NAME: 412 - Integrated Planning & Programming Dept.

MANAGER: Warren Whiteaker TOTAL BUDGET: \$298,784

PROJECT DESCRIPTION

This project will continue ongoing efforts to incorporate performance-based regional transportation system management and monitoring as part of the RTP/SCS to help address the region's preservation needs. This project also aims to inform policies as part of the system preservation needs of the region for the RTP/SCS. Per federal requirements, establish regional targets for pavement and bridge condition in coordination with Caltrans.

*Previously labeled as "System Preservation"





TASK: 010.2106.02 TASK BUDGET: \$298,784

TASK NAME: System Management and Preservation

Carryover ☐ Ongoing ☐ PROJECT MANAGER: Nancy Lo

SUMMARY OF PROJECT TASK EXPENDITURES

Category	SCAG	Consultant	Consultant TC	Non-Profits/IHL	<u>Total</u>
Salary	64,480	0	0	0	64,480
Benefits	41,935	0	0	0	41,935
Indirect Cost	158,098	0	0	0	158,098
In-Kind Commits	34,271	0	0	0	34,271
Total	\$298,784	\$0	\$0	\$0	\$298,784

SUMMARY OF PROJECT TASK REVENUES

Fund Source	SCAG	Consultant	Consultant TC	Non-Profits/IHL	<u>Total</u>
FHWA PL	264,513	0	0	0	264,513
In-Kind Commits	34,271	0	0	0	34,271
Total	\$298,784	\$0	\$0	\$0	\$298,784

PREVIOUS ACCOMPLISHMENTS

Continued collecting and reviewing pavement and bridge related data from state and federal sources.

OBJECTIVES

Address the region's transportation system management and preservation needs and monitor progress. Also, establish targets for roadway pavement and bridge condition pursuant to federal requirements.

STEPS AND PRODUCTS

Step No	Step Description	Work Type	Start Date	End Date
1	Monitor progress of the System Management and Preservation element of the RTP/SCS.	Staff	07/01/2024	06/30/2025
2	Establish new pavement and bridge condition targets.	Staff	07/01/2024	06/30/2025



OWP Report FY 2024 - 2025

Product N	Product Description	Completion Date
1	Pavement and bridge condition targets.	06/30/2025



OWP Report

PROGRAM: 015 - Transportation Finance

MANAGER: Warren Whiteaker TOTAL BUDGET: \$747,741

OBJECTIVE

This work program is critical to addressing some of SCAG's core activities—specifically, satisfying federal planning requirements on financial constraint; ensuring a reasonably available revenue forecast through the RTP/SCS planning horizon, and addressing system level operation and maintenance cost analyses along with capital cost evaluation of transportation investments. In FY 2024-25, this work program will continue refinement of the Connect SoCal financial plan and provide support for key financial strategies throughout the region.

PROJECT: Transportation Finance

DEPARTMENT NAME: 412 - Integrated Planning & Programming Dept.

MANAGER: Warren Whiteaker TOTAL BUDGET: \$429,671

PROJECT DESCRIPTION

Development of technical and policy work associated with the Regional Transportation Plan (RTP) Financial Plan. The work also focuses on innovative funding and financing strategies to ensure that SCAG explores all feasible funding opportunities for transportation infrastructure development and preservation.

TASK: 015.0159.01 TASK BUDGET: \$429,671

TASK NAME: RTP Financial Planning

Carryover ☐ Ongoing ☐ PROJECT MANAGER: Jaimee Lederman





SUMMARY OF PROJECT TASK EXPENDITURES

Category	SCAG	Consultant	Consultant TC	Non-Profits/IHL	<u>Total</u>
Salary	67,045	0	0	0	67,045
Benefits	43,603	0	0	0	43,603
Indirect Cost	164,389	0	0	0	164,389
Printing	2,500	0	0	0	2,500
Travel	6,500	0	0	0	6,500
Other	10,000	0	0	0	10,000
Consultant	0	100,000	0	0	100,000
In-Kind Commits	35,634	0	0	0	35,634
Total	\$329,671	\$100,000	\$0	\$0	\$429,671

SUMMARY OF PROJECT TASK REVENUES

Fund Source	SCAG	Consultant	Consultant TC	Non-Profits/IHL	<u>Total</u>
FHWA PL	275,037	0	0	0	275,037
TDA	19,000	100,000	0	0	119,000
In-Kind Commits	35,634	0	0	0	35,634
Total	\$329,671	\$100,000	\$0	\$0	\$429,671

PREVIOUS ACCOMPLISHMENTS

Facilitated work on efforts to evaluate alternative funding mechanisms. Collaborated with stakeholders on federal surface transportation re-authorization efforts related to technical input and analyses associated with transportation finance component.

OBJECTIVES

To continue the development and update of the RTP/SCS financial plan, including compliance with federal fiscal constraint requirements.





STEPS AND PRODUCTS

Step No	Step Description	Work Type	Start Date	End Date
1	Manage and coordinate staff and consultant work activities.	Staff	07/01/2024	06/30/2025
2	Develop RTP/SCS financial plan, including financial model updates.	Staff/Consultant	07/01/2024	06/30/2025
3	Perform stakeholder coordination to facilitate financial plan updates as needed.	Staff/Consultant	07/01/2024	06/30/2025

Product No	Product Description	Completion Date
1	Technical issue papers, memorandums, and/or reports highlighting regional transportation funding issues.	06/30/2025

PROJECT: Research Design Framework for Transportation Pricing and Incentives Pilots

DEPARTMENT NAME: 412 - Integrated Planning & Programming Dept.

MANAGER: Warren Whiteaker TOTAL BUDGET: \$82,681

PROJECT DESCRIPTION

This project will focus on developing a universal beta-test and pilot program design with partner MPOs, Caltrans, and regional stakeholders, to demonstrate transportation pricing and incentive pilots.

TASK: **015.4907.01** TASK BUDGET: \$82,681

TASK NAME: Research Design Framework for Transportation Pricing and Incentives Pilots

Carryover
☐ Ongoing ☐ PROJECT MANAGER: Annie Nam

SUMMARY OF PROJECT TASK EXPENDITURES

Category	SCAG	Consultant	Consultant TC	Non-Profits/IHL	<u>Total</u>
Salary	20,155	0	0	0	20,155
Benefits	13,108	0	0	0	13,108
Indirect Cost	49,418	0	0	0	49,418
Total	\$82,681	\$0	\$0	\$0	\$82,681





SUMMARY OF PROJECT TASK REVENUES

Fund Source	SCAG	Consultant	Consultant TC	Non-Profits/IHL	<u>Total</u>
TDA	82,681	0	0	0	82,681
Total	\$82,681	\$0	\$0	\$0	\$82,681

PREVIOUS ACCOMPLISHMENTS

Coordinated with partner MPOs on pilot research, technology, and interface design.

OBJECTIVES

This project will build from a universal beta-test and pilot program design developed with partner MPOs, Caltrans, and regional stakeholders, to demonstrate transportation pricing and incentive pilots. The objectives include: to create a better understanding and defined set of policy issues to be addressed in a transportation pricing program design; and to promote efficient system management for piloting the integration of incentives with fees.

STEPS AND PRODUCTS

Step No	Step Description	Work Type	Start Date	End Date
1	Conduct pilot research, technology, and interface design.	Staff	07/01/2024	06/30/2025
2	Prepare project documentation and reporting.	Staff	07/01/2024	06/30/2025

Product No	Product Description	Completion Date
1	Pilot design report and presentations.	06/30/2025

PROJECT: Regional Transportation Plan Technical Support

DEPARTMENT NAME: 412 - Integrated Planning & Programming Dept.

MANAGER: Warren Whiteaker TOTAL BUDGET: \$235,389

PROJECT DESCRIPTION

This project will focus on developing methodologies, tools, and analytics to assess progress of the 2020 Connect SoCal and support the development of transportation strategies in Connect SoCal 2024.

TASK: **015.4909.01** TASK BUDGET: \$235,389

TASK NAME: Regional Transportation Plan Technical Support

^{*}This task is fully funded with local funds.



OWP Report

Carryover ☐ Ongoing ☑ PROJECT MANAGER: Warren Whiteaker

SUMMARY OF PROJECT TASK EXPENDITURES

Category	SCAG	Consultant	Consultant TC	Non-Profits/IHL	<u>Total</u>
Salary	40,008	0	0	0	40,008
Benefits	26,020	0	0	0	26,020
Indirect Cost	98,096	0	0	0	98,096
Consultant	0	50,000	0	0	50,000
In-Kind Commits	21,265	0	0	0	21,265
Total	\$185,389	\$50,000	\$0	\$0	\$235,389

SUMMARY OF PROJECT TASK REVENUES

Fund Source	SCAG	Consultant	Consultant TC	Non-Profits/IHL	<u>Total</u>
FHWA PL	164,124	0	0	0	164,124
TDA	0	50,000	0	0	50,000
In-Kind Commits	21,265	0	0	0	21,265
Total	\$185,389	\$50,000	\$0	\$0	\$235,389

PREVIOUS ACCOMPLISHMENTS

Identified implementation actions associated with RTP/SCS transportation strategies and identified approach for monitoring RTP/SCS progress.

OBJECTIVES

This task will focus on developing methodologies, tools, and analytics to assess progress of the RTP/SCS and support the development of transportation strategies in RTP/SCS updates.





STEPS AND PRODUCTS							
Step No	Step Description	Work Type	Start Date	End Date			
1	Identify and track implementation actions associated with the RTP/SCS transportation strategies.	Staff/Consultant	07/01/2024	06/30/2025			
2	Identify and track parameters, metrics and data sources for monitoring RTP/SCS progress.	Staff/Consultant	07/01/2024	06/30/2025			

Product No Product Description		Completion Date
1	Technical issue papers, memorandums, presentations, and/or reports.	06/30/2025



OWP Report

PROGRAM: 020 - Environmental Planning

MANAGER: Frank Wen TOTAL BUDGET: \$1,415,578

OBJECTIVE

In accordance with the California Environmental Quality Act (CEQA), SCAG prepares environmental documentation to ensure regulatory compliance with applicable federal and state environmental laws, monitors changes in environmental compliance requirements, and provides tools and services related to CEQA and CEQA streamlining efforts to support local jurisdictions. SCAG serves as the lead agency responsible for preparing the RTP/SCS Program Environmental Impact Report (PEIR) and addendums, and ensures completion of environmental documentation, such as Categorical Exemptions, for SCAG's existing programs, as needed. Staff works closely with local and regional agencies and stakeholders and conducts consultation and public outreach during the preparation of environmental documentation.

The Intergovernmental Review (IGR) program provides informational resources to regionally significant projects, plans, and programs to facilitate the consistency of these projects with SCAG's adopted regional plans, to be determined by the lead agencies; functions as a clearinghouse for applications for federal grants and financial assistance programs, federally required state plans, federal development activities, and environmental documents; serves as an internal resource for submitted project information to support the Connect SoCal update and regional performance monitoring and assessment; and coordinates internal input to integrate performance monitoring in the review of environmental documents for regionally significant projects.

PROJECT: Environmental Compliance

DEPARTMENT NAME: 416 - Planning Strategy

MANAGER: Frank Wen TOTAL BUDGET: \$1,415,578

PROJECT DESCRIPTION

Pursuant to the State CEQA guidelines, prepare and complete the Addendum Programmatic Environmental Impact Report (PEIR) for Connect SoCal Plan.

Provide 3rd tier level CEQA documentation (Categorical Exemptions) for SCAG's existing programs

Expand CEQA program and provide services (i.e., workshops) to local jurisdictions related to CEQA streamlining, regional mitigation, and updates to the State CEQA Guidelines. Program would assist in the implementation of SCAG's mitigation measures referenced in the Connect SoCal PEIR.

Intergovernmental review of environmental documents for plans and programs of Regional significance.

TASK:	C	20.0161.04		TASK BUDGET:	\$1,181,174
TASK NAME:	E	Environmental Co	mplianc	e, Coordination & Outreach	
Carryover		Ongoing	$\overline{\mathbf{Z}}$	PROJECT MANAGER: Karen Cald	eron





SUMMARY OF PROJECT TASK EXPENDITURES

Category	SCAG	Consultant	Consultant TC	Non-Profits/IHL	<u>Total</u>
Salary	254,907	0	0	0	254,907
Benefits	165,779	0	0	0	165,779
Indirect Cost	625,007	0	0	0	625,007
In-Kind Commits	135,481	0	0	0	135,481
Total	\$1,181,174	\$0	\$0	\$0	\$1,181,174

SUMMARY OF PROJECT TASK REVENUES

Fund Source	SCAG	Consultant	Consultant TC	Non-Profits/IHL	<u>Total</u>
FHWA PL	1,045,693	0	0	0	1,045,693
In-Kind Commits	135,481	0	0	0	135,481
Total	\$1,181,174	\$0	\$0	\$0	\$1,181,174

PREVIOUS ACCOMPLISHMENTS

- Published the Connect SoCal 2024 Draft PEIR including 7 chapters, 7 technical reports, and associated maps on SCAG's PEIR website for a 65-day CEQA public comment and review period
- Prepared and published the Notice of Availability (NOA) for the Connect SoCal 2024 Draft PEIR.
- Completed CEQA-required public noticing requirement for the NOA.
- Prepared and published the proposed Connect SoCal 2024 Final PEIR.
- Certified and published the Connect SoCal 2024 Final PEIR on April 4, 2024 (anticipated).
- Prepared the Notice of Determination (NOD) for the Connect SoCal 2024 Final PEIR and completed CEQA-required filing requirement for the NOD.
- Prepared staff reports and presentations for various stakeholder meetings for the development of the Connect SoCal 2024 Draft and Final PEIRs.
- Presented an overview of development streamlining project and associated published worksheets at SCAG's Toolbox Tuesday Housing Series.

OBJECTIVES

In accordance with the California Environmental Quality Act (CEQA), prepare environmental documentation to ensure compliance with applicable CEQA requirements and provide tools and services related to CEQA. SCAG serves as the Lead Agency responsible for preparing the RTP/SCS Program Environmental Impact Report (PEIR) and addenda, and ensures completion of environmental documentation for SCAG's projects and programs, as needed. Staff works closely with local and regional agencies and stakeholders and conduct consultation and public outreach during the preparation of environmental documentation.





STEPS	AND	PROL	DUCIS

Step No	Step Description	Work Type	Start Date	End Date
1	Prepare and file Addendum(s) to the Connect SoCal 2024 Final PEIR, as needed.	Staff	07/01/2024	06/30/2025
2	Prepare and file appropriate CEQA documentation for SCAG's projects and programs, as needed.	Staff	07/01/2024	06/30/2025
3	Provide ongoing support for SCAG's CEQA program, as needed.	Staff	07/01/2024	06/30/2025

Product No	Product Description	Completion Date
1	Addendum(s) to Connect SoCal 2024 Final PEIR, as needed.	06/30/2025
2	Appropriate CEQA documentation such as Categorical Exemptions for SCAG's projects and programs, if needed.	06/30/2025

TASK: **020.0161.05** TASK BUDGET: \$234,404

TASK NAME: Intergovernmental Review (IGR)

Carryover ☐ Ongoing ☑ PROJECT MANAGER: Ryan Banuelos

SUMMARY OF PROJECT TASK EXPENDITURES

Category	SCAG	Consultant	Consultant TC	Non-Profits/IHL	<u>Total</u>
Salary	50,586	0	0	0	50,586
Benefits	32,899	0	0	0	32,899
Indirect Cost	124,032	0	0	0	124,032
In-Kind Commits	26,887	0	0	0	26,887
Total	\$234,404	\$0	\$0	\$0	\$234,404

SUMMARY OF PROJECT TASK REVENUES

Fund Source	SCAG	Consultant	Consultant TC	Non-Profits/IHL	<u>Total</u>
FHWA PL	207,517	0	0	0	207,517
In-Kind Commits	26,887	0	0	0	26,887
Total	\$234,404	\$0	\$0	\$0	\$234,404





PREVIOUS ACCOMPLISHMENTS

- 1. Reviewed environmental documents submitted to SCAG.
- 2. Prepared and transmitted federal grant acknowledgement letters and comment letters for regionally significant plans, programs, and projects.
- 3. Coordinated internal review of regionally significant projects.
- 4. Prepared six (6) IGR Bi-Monthly Reports and one (1) IGR Annual Report.

OBJECTIVES

SCAG's Intergovernmental Review (IGR) Program is responsible for providing informational resources to regionally significant projects pursuant to the California Environmental Quality Act (CEQA) Guidelines Section 15206 to facilitate consistency of these projects with SCAG's adopted RTP/SCS, as determined by projects' lead agencies. This program ensures that SCAG fulfills its function as a clearinghouse for applications for federal grants and financial assistance programs, federally required state plans, federal development activities, and federal environmental documents pursuant to Presidential Executive Order 12372. Reviews and logs CEQA notices received and prepares and submits comment letters, as applicable, for regionally significant projects and provides informational resources and guidance, such as SCAG's goals and strategies in the adopted RTP/SCS as amended, jurisdictional-level growth forecast, and mitigation measures contained in the certified Program Environmental Impact Report and its addendum(s), for lead agencies consideration during project development. Serves as a regional data resource by maintaining a database of CEQA projects in the SCAG region by logging CEQA notices received through SCAG's mail, webform submission, and IGR email account. Maps location of regionally significant projects in a SCAG maintained GIS database. Prepares bimonthly and annual IGR reports.

STEPS AND PRODUCTS

Step No	Step Description	Work Type	Start Date	End Date
1	Record and review all CEQA and Federal Grant documents received by SCAG that are subject to the Intergovernmental Review for consistency with RTP/SCS goals and policies	Staff	07/01/2024	06/30/2025
2	Prepare federal grant acknowledgement letters and comment letters for regionally significant plans, programs, and projects	Staff	07/01/2024	06/30/2025
3	Prepare IGR Bi-Monthly Reports to facilitate interagency consultation and public participation regarding federal grants and regionally significant projects that may impact the RTP/SCS	Staff	07/01/2024	06/30/2025
4	Prepare IGR Annual Report that summarizes yearly Clearinghouse activities	Staff	07/01/2024	06/30/2025

Product No	Product Description	Completion Date
1	IGR Bi-Monthly Reports	06/30/2025
2	IGR Annual Report	06/30/2025
3	IGR Grant Acknowledgement and Comment Letters	06/30/2025



PROGRAM: 025 - Air Quality and Conformity

MANAGER: Frank Wen TOTAL BUDGET: \$833,752

OBJECTIVE

The Air Quality Planning and Conformity program oversees and performs regional transportation conformity determinations and related air quality planning, analysis, documentation, and policy implementation in SCAG region. This includes preparing transportation conformity analyses for RTP/SCS, FTIP, and their amendments; fulfilling federally required interagency consultation, processing and acting as clearinghouse for particulate matter (PM) hot spot analyses for transportation projects through the Transportation Conformity Working Group (TCWG); monitoring, participating in, and reporting on relevant federal, California, and regional air quality rulemaking; collaborating with the California Air Resources Board (ARB) and local air districts on development of air quality management plans/state implementation plans (AQMPs/SIPs); identifying and proactively addressing potential conformity failures and potential highway sanctions; developing SCAG's portion of South Coast Air Quality Management Plan (commonly known as Appendix IV-C); ensuring the timely implementation of transportation control measures (TCMs); and participating in the development and implementation of the Mobile Source Air Pollution Reduction Review Committee (MSRC) work programs.

PROJECT: Air Quality Planning and Conformity

DEPARTMENT NAME: 416 - Planning Strategy

MANAGER: Frank Wen TOTAL BUDGET: \$833,752

PROJECT DESCRIPTION

Oversee and provide support for regional transportation conformity determination and related air quality planning, analysis, documentation and policy implementation in SCAG region. This includes collaboration with California Air Resources Board and local air districts in SCAG region in developing air quality management plans/state implementation plans including new emissions budgets to meet federal transportation conformity requirements.

Facilitate federally required inter-agency consultation via SCAG's Transportation Conformity Working Group, including processing, and acting as Clearinghouse for particulate matter (PM) hot spot analyses for transportation projects within SCAG region. Ensure timely implementation of transportation control measures (TCMs). Track and participate in relevant air quality rule-making. Fulfill federally required annual CMAQ reporting requirements.

TASK:	025.0164.01	TASK BUDGET:	\$833,752	
TA OLC NIA NAT	Also Ossalitos Blassacianos a di Ossata societa			

TASK NAME: Air Quality Planning and Conformity

Carryover ☐ Ongoing ☑ PROJECT MANAGER: Lijin Sun





Category	SCAG	Consultant	Consultant TC	Non-Profits/IHL	<u>Total</u>
Salary	179,930	0	0	0	179,930
Benefits	117,018	0	0	0	117,018
Indirect Cost	441,172	0	0	0	441,172
In-Kind Commits	95,632	0	0	0	95,632
Total	\$833,752	\$0	\$0	\$0	\$833,752

SUMMARY OF PROJECT TASK REVENUES

Fund Source	SCAG	Consultant	Consultant TC	Non-Profits/IHL	<u>Total</u>
FHWA PL	738,120	0	0	0	738,120
In-Kind Commits	95,632	0	0	0	95,632
Total	\$833,752	\$0	\$0	\$0	\$833,752

PREVIOUS ACCOMPLISHMENTS

- 1. Prepared and received RC adoption and federal approval of transportation conformity determination of Connect SoCal 2024 and the 2023 FTIP Consistency Amendment #23-26 (anticipated).
- 2. Prepared and received federal approvals of transportation conformity analyses for 2023 FTIP Formal Amendments.
- 3. Held monthly TCWG meetings and processed PM hot spot interagency review forms.
- 4. Collaborated with five CTCs in SCAG region to resolve issues related to timely implementation of committed TCMs.
- 5. Held or participated in interagency collaboration/consultation/coordination to address highway sanctions clocks and active lawsuits within the SCAG region to proactively address potential imposition of highway sanctions and potential transportation conformity failures.
- 6. Prepared and transmitted to South Coast AQMD the Draft and Final 2024 South Coast Air Basin PM2.5 State Implementation Plan (SIP) Appendix IV-C Regional Transportation Plan/Sustainable Communities Strategy and Transportation Control Measures, and the Draft and Final Coachella Valley 2008 8-hour Extreme SIP Transportation Control Measures Reasonable Available Control Measures Analysis.
- 7. Prepared items for monthly ED report and RC/Policy Committee staff reports on significant air quality and conformity issues/topics.
- 8. Participated in monthly MSRC and MSRC-TAC meetings and South Coast AQMP Advisory Group meetings.
- 9. Participated in development of MSRC work program and evaluation of proposals in response to MSRC solicitations.





OBJECTIVES

The Air Quality Planning and Conformity program oversees and performs regional transportation conformity determinations and related air quality planning, analysis, documentation, and policy implementation to help improve air quality in the SCAG region. Seven health-based National Ambient Air Quality Standards (NAAQS) for three different criteria air pollutants (ground-level ozone, particulate matter including PM2.5 and PM10, and carbon monoxide or CO) are applicable to the SCAG region. Twentysix areas have been designated by the US. Environmental Protection Agency (EPA) as nonattainment or maintenance areas under these NAAQS within the SCAG region. This program ensures RTP/SCS, FTIP, and their amendments comply with the federal Clean Air Act, federal transportation conformity regulations, and other applicable federal and state air quality planning requirements. Identifies and proactively addresses significant regional air quality planning and transportation conformity issues. Facilitates and fulfills federally required inter-agency consultation via Transportation Conformity Working Group (TCWG) including processing and acting as clearinghouse for particulate matter (PM) hot spot analyses for transportation projects within SCAG region. Updates and ensures timely implementation of transportation control measures (TCMs). Collaborates with the California Air Resources Board (ARB) and local air districts on development of air quality management plans/state implementation plans (AQMPs/SIPs). Fulfills federal and state air quality planning requirements for the SCAG portion of South Coast Air Quality Management Plans/State Implementation Plans (AQMPs/SIPs) (commonly known as Appendix IV-C). Tracks and reports on relevant air quality rule makings, policies, and issues. Represents SCAG in the development and implementation of Mobile Source Air Pollution Reduction Review Committee (MSRC) work programs. Provides staff support to SCAG Representative and Alternate on MSRC.

STEPS AND PRODUCTS

Step No	Step Description	Work Type	Start Date	End Date
1	Comply with federal transportation conformity regulations. Periodic transportation conformity analyses and determinations for RTP/FTIP updates or amendments. Oversee/ensure on-going timely implementation of TCMs and periodic TCM substitutions.	Staff	07/01/2024	06/30/2025
2	Facilitate interagency consultation via the Transportation Conformity Working Group (TCWG) meetings. Provide staff support to TCWG.	Staff	07/01/2024	06/30/2025
3	Identify and address significant regional air quality planning and transportation conformity issues.	Staff	07/01/2024	06/30/2025
4	Monitor and participate in relevant technical and policy committees/working groups and discussions on air quality planning and regional transportation conformity.	Staff	07/01/2024	06/30/2025
5	Participates in the development and implementation of the Mobile Source Air Pollution Reduction Review Committee (MSRC) work programs. Provide staff support to SCAG Representative and Alternate on MSRC.	Staff	07/01/2024	06/30/2025

Product No	Product Description	Completion Date
1	Regional transportation conformity analyses, reports, and determinations as necessary for RTP/SCS, FTIP, and/or their amendments.	06/30/2025
2	TCWG meetings documentation, including maintaining PM hot spot interagency review/project-level conformity determination clearinghouse.	06/30/2025
3	Air quality planning analyses and reports as necessary for RTP/FTIP updates or amendments, and/or AQMPs/SIPs.	06/30/2025



PROGRAM: 030 - Federal Transportation Improvement Program (FTIP)

MANAGER: Warren Whiteaker TOTAL BUDGET: \$3,951,763

OBJECTIVE

The Federal Transportation Improvement Program (FTIP) is a federally mandated four-year program of all surface transportation projects and programs that will receive federal funding or are subject to a federally required action. The FTIP is a key programmatic tool that helps to implement the RTP/SCS. The 2023 FTIP was federally approved for transportation conformity on December 16, 2022, and the 2025 FTIP is anticipated to be federally approved for transportation conformity in December 2024. The FTIP is developed to incrementally implement the programs and projects in the RTP/SCS in accordance with federal and state requirements. The FTIP is amended on an on-going basis, as necessary, thereby allowing projects consistent with the RTP/SCS to move forward toward implementation. SCAG continues to work with consultant to enhance the functionality of the eFTIP database to ensure requirements to programming and performance monitoring are consistent with federal guidance. Consistent with the findings of the region's 2022 Federal Certification Review, SCAG also selects, monitors, and manages Congestion Mitigation and Air Quality Improvement (CMAQ), Surface Transportation Block Grant (STBG), and Carbon Reduction Program (CRP) federally-funded projects. Selected projects advance Connect SoCal and associated performance targets.

PROJECT: Federal Transportation Improvement Program

DEPARTMENT NAME: 412 - Integrated Planning & Programming Dept.

MANAGER: Warren Whiteaker TOTAL BUDGET: \$3,951,763

PROJECT DESCRIPTION

The Federal Transportation Improvement Program (FTIP) is a multimodal list of capital improvement projects programmed over a six-year period. The 2023 FTIP was adopted by the Regional Council on October 6, 2022 and received federally approval on December 16, 2022.

The FTIP must include all federally funded transportation projects in the region, as well as all regionally significant transportation projects for which approval from federal agencies is required regardless of the funding source. The FTIP is developed to incrementally implement the programs and projects in the Regional Transportation Plan.

The FTIP is amended on an on-going basis—as necessary. Thereby allowing projects consistent with the Regional Transportation Plan to move forward toward implementation.

TASK: **030.0146.02** TASK BUDGET: \$2,904,266

TASK NAME: Federal Transportation Improvement Program

Carryover ☐ Ongoing ☑ PROJECT MANAGER: Pablo Gutierrez





Category	SCAG	Consultant	Consultant TC	Non-Profits/IHL	<u>Total</u>
Salary	516,701	0	0	0	516,701
Benefits	336,038	0	0	0	336,038
Indirect Cost	1,266,904	0	0	0	1,266,904
Travel	10,000	0	0	0	10,000
Consultant TC	0	0	500,000	0	500,000
In-Kind Commits	274,623	0	0	0	274,623
Total	\$2,404,266	\$0	\$500,000	\$0	\$2,904,266
Toll Credits/Not an Expenditure	0	0	57,350	0	57,350

SUMMARY OF PROJECT TASK REVENUES

Fund Source	SCAG	Consultant	Consultant TC	Non-Profits/IHL	<u>Total</u>
FTA 5303	929,643	0	500,000	0	1,429,643
FTA 5303 C/O	1,190,000	0	0	0	1,190,000
TDA	10,000	0	0	0	10,000
In-Kind Commits	274,623	0	0	0	274,623
Total	\$2,404,266	\$0	\$500,000	\$0	\$2,904,266
Toll Credits/Not a revenue	0	0	57,350	0	57,350

PREVIOUS ACCOMPLISHMENTS

Ensured funds flowed in the SCAG region so that projects may be implemented consistent with SCAG 's approved RTP/SCS. SCAG processed and successfully received federal approval for six (6) formal FTIP Amendments, including 2024 RTP Consistency Amendment #23-26 and twelve (12) Administrative Modifications to the 2023 FTIP. Additionally, SCAG began the development of the 2025 FTIP.

OBJECTIVES

To keep funds flowing in the SCAG region so that projects may be implemented consistent with SCAG's approved Connect SoCal 2024 (2024 RTP/SCS).





STEPS AND PRODUCTS

TASK NAME:

STEFS AND FRODUCTS						
Step No	Step Description	Work Type	Start Date	End Date		
1	Continue to analyze and approve 2023 FTIP Amendments and Administrative Modifications and transmit them to the state and federal agencies for approval.	Staff/Consultant	07/01/2024	12/31/2024		
2	Ensure selected and approved projects funded by FTA are submitted by the County Transportation Commissions (CTCs) and are programmed into the FTIP.	Staff	07/01/2024	06/30/2025		
3	Conduct interagency consultation process as required by State statue AB 1246 and the Federal Metropolitan Planning Regulations (23 U.S.C (h) and Federal Transportation conformity rule (Section 93105 of 40 C.F.R. Part 51 and 93).	Staff	07/01/2024	06/30/2025		
4	Begin developing 2027 FTIP guidelines by coordinating internally and with the CTCs and other partner agencies.	Staff	02/01/2025	06/30/2025		
5	Continue to implement the eFTIP database and enhance capabilities.	Staff/Consultant	07/01/2024	06/30/2025		
6	Represent SCAG at monthly statewide meetings such as Regional Transportation Planning Agencies; California Transportation Commission; and California Federal Programming Group meetings which deal with transportation programming and planning.	Staff	07/01/2024	06/30/2025		
7	Distribute 5307, 5337 and 5339 formula funds to the CTCs for six UZAs, provide split letter to FTA that demonstrates the apportionment of all FTA program funds to each grant recipient, provide concurrence letter to FTA demonstrating grant recipient's project(s) is programmed in the approved FTIP, develop and publish an annual listing of projects funded with FTA funds, and track/monitor Section 5307, 5337 and 5339 balances.	Staff	07/01/2024	06/30/2025		
8	Analyze and approve 2025 FTIP Amendments and Administrative Modifications and transmit them to the state and federal agencies for approval.	Staff	01/01/2025	06/30/2025		

Product No	Product Description	Completion Date
1	2023 FTIP Amendments and Administrative Modifications.	12/31/2024
2	2025 FTIP Amendments and Administrative Modifications.	06/30/2025
3	Split Letters and number of grant concurrences issued.	06/30/2025

2	2025 FTIP Amendments and Administrative Modifications.		06/30/2025
3	Split Letters and number of grant concurrences issued.		06/30/2025
TASK:	030.0146.03	TASK BUDGET: \$1	,047,497

Carryover	Ongoing	$\overline{\mathbf{V}}$	PROJECT MANAGER: Pablo Gutierrez

Federal Project Selection, Monitoring, and Management



Category	SCAG	Consultant	Consultant TC	Non-Profits/IHL	<u>Total</u>
Salary	204,155	0	0	0	204,155
Benefits	132,773	0	0	0	132,773
Indirect Cost	500,569	0	0	0	500,569
Travel	10,000	0	0	0	10,000
Consultant	0	200,000	0	0	200,000
Total	\$847,497	\$200,000	\$0	\$0	\$1,047,497

SUMMARY OF PROJECT TASK REVENUES

Fund Source	SCAG	Consultant	Consultant TC	Non-Profits/IHL	<u>Total</u>
TDA	847,497	200,000	0	0	1,047,497
Total	\$847,497	\$200,000	\$0	\$0	\$1,047,497

PREVIOUS ACCOMPLISHMENTS

Addressed corrective action for CMAQ and STBG programs identified in SCAG's 2022 Federal Certification Review. Managed federal project selection (CMAQ, STBG, and CRP) and ongoing monitoring and management (use of OA, timely use of funds, loans, etc.).

OBJECTIVES

To select, monitor, and manage federally-funded projects under SCAG's authority and to implement projects advancing Connect SoCal and associated performance targets.

STEPS AND PRODUCTS

Step No	Step Description	Work Type	Start Date	End Date
1	Conduct regional project selection process.	Staff	07/01/2024	06/30/2025
2	Track programming and implementation of selected projects and overall funding.	Staff/Consultant	07/01/2024	06/30/2025
3	Revise program guidelines and process selection process as necessary.	Staff	07/01/2024	06/30/2025
4	Coordinate with partner agencies.	Staff	07/01/2024	06/30/2025



OWP Report FY 2024 - 2025

Product No	Product Description	Completion Date
1	List of MPO-selected projects.	06/30/2025
2	Revised program guidelines as applicable.	06/30/2025



PROGRAM: 045 - Geographic Information System (GIS)

MANAGER: Hsi-Hwa Hu TOTAL BUDGET: \$5,651,262

OBJECTIVE

Analyzing and visualizing regional geographic data, often on a map, is where many Planning efforts begin. This program provides agency-wide GIS operations and support. It fosters widespread use of geographic data in data-driven planning, geospatial analysis, data visualization, GIS mapping, as well as GIS application development by leveraging location intelligence. To enhance GIS workflows, staff applies GIS modeling and analytics techniques to streamline regional geospatial database development and maintenance processes. GIS staff establishes innovative analytical and visualization methodologies to facilitate and support policy and planning analysis. In addition, GIS staff provides professional GIS technical support and training to SCAG staff. To support SCAG's ongoing role as a Regional Information Center, the program manages and maintains regional geospatial data and information for policy and planning analysis for Southern California and provides data and visualization services and support to better serve the needs of the agency and stakeholders.

Additional goals include developing cutting-edge web-GIS applications and tools for information sharing and innovative planning; developing and managing SCAG's Enterprise GIS and RDP systems (including GIS hardware/software, GIS database, GIS analysis, and GIS applications); developing and implementing GIS governance and GIS data management standards and providing value-added GIS technical services and products to our local jurisdictions.

PROJECT: Application Development

DEPARTMENT NAME: 218 - IT Application Development Dept.

MANAGER: Jonathan Holt TOTAL BUDGET: \$3,375,605

PROJECT DESCRIPTION

Data application design, development and support to promote data and information sharing in the region including all available transit data.

TASK: **045.0142.12** TASK BUDGET: \$3,194,577

TASK NAME: Enterprise GIS (EGIS) Implementation - Maint. & Support

Carryover ☐ Ongoing ☑ PROJECT MANAGER: Jonathan Holt





Category	SCAG	Consultant	Consultant TC	Non-Profits/IHL	<u>Total</u>
Salary	513,056	0	0	0	513,056
Benefits	333,667	0	0	0	333,667
Indirect Cost	1,257,968	0	0	0	1,257,968
Other	613,900	0	0	0	613,900
Consultant	0	203,300	0	0	203,300
In-Kind Commits	272,686	0	0	0	272,686
Total	\$2,991,277	\$203,300	\$0	\$0	\$3,194,577

SUMMARY OF PROJECT TASK REVENUES

Fund Source	SCAG	Consultant	Consultant TC	Non-Profits/IHL	<u>Total</u>
FHWA PL	816,079	0	0	0	816,079
TDA	1,902,512	203,300	0	0	2,105,812
In-Kind Commits	272,686	0	0	0	272,686
Total	\$2,991,277	\$203,300	\$0	\$0	\$3,194,577

PREVIOUS ACCOMPLISHMENTS

Performed ArcGIS Web AppBuilder to Experience Builder Migration (WAB to ExB)

Published Socioeconomic Data Dashboard for TWG and BIA

Greenprint IT Environment Preparation

Created GIS Environment Simplification plan

Provide technology support for Community Safety Model

Supported Regional Dedicated Transit Lanes publishing

Supported Racial Equity Baseline Conditions Story Map publishing

Captured requirements for and supported creation of Broadband Story Map

Updated HELPR Splash message

Provided Technical Assistance Survey Access update for LIST team

Provided Fellow analysis, geocoding and credits support

Provided MPA Access to HUB edit

Planned ArcGIS Enterprise 11.x upgrade

Planned RDP application upgrades





OBJECTIVES

Manage and maintain Enterprise GIS Applications, Regional Data Platform, Servers, and Databases

STEPS AND PRODUCTS

Step No	Step Description	Work Type	Start Date	End Date
1	Manage GIS applications' requirements backlog	Staff	07/01/2024	06/30/2025
2	Perform geodatabase maintenance, updates, enhancements, and support	Staff	07/01/2024	06/30/2025
3	Develop and deploy regular GIS application enhancements	Staff/Consultant	07/01/2024	06/30/2025
4	Perform GIS application testing	Staff/Consultant	07/01/2024	06/30/2025
5	Train users and provide documentation for GIS applications	Staff/Consultant	07/01/2024	06/30/2025

Product No	Product Description	Completion Date
1	Applications, components, and tools specified in the project work scope	06/30/2025
2	Test cases, user manual, and training materials	06/30/2025

TASK: **045.0142.26** TASK BUDGET: \$181,028

TASK NAME: Regional ATDB Development and Enhancements

Carryover

Ongoing

PROJECT MANAGER: Jonathan Holt

SUMMARY OF PROJECT TASK EXPENDITURES

Category	SCAG	Consultant	Consultant TC	Non-Profits/IHL	<u>Total</u>
Salary	39,067	0	0	0	39,067
Benefits	25,408	0	0	0	25,408
Indirect Cost	95,789	0	0	0	95,789
In-Kind Commits	20,764	0	0	0	20,764
Total	\$181,028	\$0	\$0	\$0	\$181,028





SUMMARY OF PROJECT TASK REVENUES

Fund Source	SCAG	Consultant	Consultant TC	Non-Profits/IHL	<u>Total</u>
FHWA PL	160,264	0	0	0	160,264
In-Kind Commits	20,764	0	0	0	20,764
Total	\$181,028	\$0	\$0	\$0	\$181,028

PREVIOUS ACCOMPLISHMENTS

Continued hosting and monitoring ATDB system Kicked off project to transition ATDB to state hosted with Caltrans Started transitioning of ATDB application with Caltrans Vendor

OBJECTIVES

Develop enhancements for the Active Transportation Database (ATDB) application. Expand current ATDB datasets. Enhance data visualization components and develop map based tools.

STEPS AND PRODUCTS

Step No	Step Description	Work Type	Start Date	End Date
1	Transition ATDB maintenance and hosting to Caltrans	Staff	07/01/2024	06/30/2025

Product No	Product Description	Completion Date
1	ATDB system migration and transition support completion confirmation.	06/30/2025
2	ATDB application hosting and monitoring	06/30/2025

PROJECT: GIS Development and Applications

DEPARTMENT NAME: 425 - Modeling & Forecasting Dept.

MANAGER: Hsi-Hwa Hu TOTAL BUDGET: \$2,275,657

PROJECT DESCRIPTION

Provide overall service and support for SCAG's GIS needs. Upgrade the existing GIS system by enhancing applications that promote data sharing and maintenance. Collect new GIS data from local jurisdictions, the state, and Federal Government. Develop GIS applications that accommodate the needs of: GIS and data for SCAG, subregions, and member jurisdictions.

TASK: **045.0694.01** TASK BUDGET: \$660,264

TASK NAME: GIS Development and Applications



Carryover ☐ Ongoing ☑ PROJECT MANAGER: Ping Wang

SUMMARY OF PROJECT TASK EXPENDITURES

Category	SCAG	Consultant	Consultant TC	Non-Profits/IHL	<u>Total</u>
Salary	142,490	0	0	0	142,490
Benefits	92,669	0	0	0	92,669
Indirect Cost	349,372	0	0	0	349,372
In-Kind Commits	75,733	0	0	0	75,733
Total	\$660,264	\$0	\$0	\$0	\$660,264

SUMMARY OF PROJECT TASK REVENUES

Fund Source	SCAG	Consultant	Consultant TC	Non-Profits/IHL	<u>Total</u>
FHWA PL	584,531	0	0	0	584,531
In-Kind Commits	75,733	0	0	0	75,733
Total	\$660,264	\$0	\$0	\$0	\$660,264

PREVIOUS ACCOMPLISHMENTS

- 1. Completed GIS coordination for Connect SoCal 2024 plan development.
- 2. Collaborated to develop GIS applications, including but not limited to Broadband, Greenprint, Technical Assistance Portfolio Map, Community Safety Modeling tool, Regional Dedicated Transit Lanes Study Interactive Map, etc.
- 3. Developed the work plan of GIS data inventory/catalog and completed the phase 1 of GIS data curation process.
- 4. Provided supports in GIS coordination, monitoring and assessment for Enterprise Geodatabase (EGDB), RDP Content Library, and Open Data Portal.
- 5. Served as GIS leadership and management roles for GIS Power User Group (GISPUG) Planning Studio.

OBJECTIVES

- 1. Enhance EGIS engagement in SCAG innovative planning and data-driven decision-making process.
- 2. Provide supports in GIS governance implementation and GIS workflow management.
- 3. Collaborate with Planning staff to identify and support GIS data and visualization needs in agency's programs and projects.
- 4. Collaborate to adopt and support GIS data tools and web applications for collaborative information sharing and data visualization.





\sim \sim \sim			\cap	α
\sim 1 F $_{\rm F}$	PS AN	I) PR		$\cdot \cdot \cdot > \cdot > \cdot$
\circ \cdot \vdash \cdot	\sim / \sim 1		obo	$\mathbf{O} \cdot \mathbf{O}$

Step No	Step Description	Work Type	Start Date	End Date
1	Conduct GIS data and visualization coordination and GIS/data needs assessment for SCAG's programs and projects.	Staff	07/01/2024	06/30/2025
2	Collaborate with IT on Enterprise GIS (EGIS), GIS governance and data curation, and Esri Advantage Program (AP).	Staff	07/01/2024	06/30/2025
3	Coordinate with cross-divisional stakeholders on web GIS application development and Enterprise Geodatabase (EGDB) maintenance, serving as a liaison between Planning and IT-GIS.	Staff	07/01/2024	06/30/2025
4	Lead and coordinate GIS Power User Group (GISPUG) Planning Studio.	Staff	07/01/2024	06/30/2025

Product No	Product Description	Completion Date
1	Documents of GIS governance, GIS data curation, and web GIS application coordination	06/30/2025
2	Meeting materials and related documents of GISPUG Planning Studio, EGIS Steering Committee, and AP meetings	06/30/2025

TASK: **045.0694.03** TASK BUDGET: \$814,501

TASK NAME: Professional GIS Services Program Support

Carryover ☐ Ongoing ☑ PROJECT MANAGER: Javier Aguilar

SUMMARY OF PROJECT TASK EXPENDITURES

Category	SCAG	Consultant	Consultant TC	Non-Profits/IHL	<u>Total</u>
Salary	175,776	0	0	0	175,776
Benefits	114,316	0	0	0	114,316
Indirect Cost	430,985	0	0	0	430,985
In-Kind Commits	93,424	0	0	0	93,424
Total	\$814,501	\$0	\$0	\$0	\$814,501



OWP Report FY 2024 - 2025

SUMMARY OF PROJECT TASK REVENUES

Fund Source	SCAG	Consultant	Consultant TC	Non-Profits/IHL	<u>Total</u>
FHWA PL	721,077	0	0	0	721,077
In-Kind Commits	93,424	0	0	0	93,424
Total	\$814,501	\$0	\$0	\$0	\$814,501

PREVIOUS ACCOMPLISHMENTS

Provided GIS technical supports, such as geospatial data development, geoprocessing, spatial analysis, and static/dynamic data visualization, for SCAG's plans, programs and projects as well as external GIS requests, including but not limited to: Draft and Final Connect SoCal 2024, Regional Data Platform (RDP), Enterprise Geodatabase (EGDB) data update, FTIP project digitization, etc.

OBJECTIVES

Utilize the established SCAG EGIS system with the latest GIS technology to provide GIS technical supports on GIS data development, spatial analysis and visualization for various SCAG plan and program development.

STEPS AND PRODUCTS

Step No	Step Description	Work Type	Start Date	End Date
1	Provide GIS data, analysis and visualization support for SCAG's programs and projects.	Staff	07/01/2024	06/30/2025
2	Provide GIS technical assistance and support for external GIS requests.	Staff	07/01/2024	06/30/2025

Product No	Product Description	Completion Date
1	GIS data, spatial analysis and maps for SCAG's plans, programs and projects	06/30/2025
2	GIS data, spatial analysis, maps and documentation for external GIS requests	06/30/2025

TASK: **045.0694.04** TASK BUDGET: \$800,892

TASK NAME: GIS Modeling and Analytics

Carryover
☐ Ongoing
☑ PROJECT MANAGER: Mengdi Li





Category	SCAG	Consultant	Consultant TC	Non-Profits/IHL	<u>Total</u>
Salary	162,156	0	0	0	162,156
Benefits	105,459	0	0	0	105,459
Indirect Cost	397,592	0	0	0	397,592
Travel	9,500	0	0	0	9,500
Consultant	0	40,000	0	0	40,000
In-Kind Commits	86,185	0	0	0	86,185
Total	\$760,892	\$40,000	\$0	\$0	\$800,892

SUMMARY OF PROJECT TASK REVENUES

Fund Source	SCAG	Consultant	Consultant TC	Non-Profits/IHL	<u>Total</u>
FHWA PL	665,207	0	0	0	665,207
TDA	9,500	40,000	0	0	49,500
In-Kind Commits	86,185	0	0	0	86,185
Total	\$760,892	\$40,000	\$0	\$0	\$800,892

PREVIOUS ACCOMPLISHMENTS

- 1. Developed the 2019 regional land use dataset for 2024 Connect SoCal plan development.
- 2. Developed the GIS base dataset for 2024 Connect SoCal plan development, including but not limited to resource areas, transportation, geographic boundaries and growth.
- 3. Produced the Data/Map Books of 197 local jurisdictions for the 2024 Connect SoCal.
- 4. Enhanced GIS modeling and analytics methods by leveraging Python scripting to streamline geoprocessing, spatial analytics and map book production.
- 5. Attended 2023 Esri User Conference and other GIS/data webinars to learn advanced GIS modeling, data analytics and visualization technology.

OBJECTIVES

- 1. Develop and enhance efficient and effective GIS workflow through GIS programming and automation to streamline regional geospatial database development and maintenance process.
- 2. Establish innovative analytical and visualization methodology to develop geospatial information and facilitate policy discussion on complex planning issues using spatial and statistical applications.





STEPS AND PRODUCTS

Step No	Step Description	Work Type	Start Date	End Date
1	Updated GIS parcel data of regional land use information	Staff/Consultant	07/01/2024	06/30/2025
2	Initiate the geospatial data acquisition and development process in preparation for the next Connect SoCal plan development.	Staff	07/01/2024	06/30/2025
3	Enhance GIS modeling and analytics methods to streamline workflows of geospatial processing, big data analytics, and data visualization.	Staff	07/01/2024	06/30/2025
4	Attend conferences/trainings to learn advanced GIS modeling, data analytics and geospatial technology and to present SCAG's best practices.	Staff	07/01/2024	06/30/2025

Product No	Product Description	Completion Date
1	Updated GIS parcel data of regional land use information	06/30/2025
2	GIS base dataset for the next Connect SoCal plan development	06/30/2025
3	Documentations and programming scripts of GIS modeling and analytics	06/30/2025



PROGRAM: 050 - Active Transportation Planning

MANAGER: Philip Law TOTAL BUDGET: \$827,341

OBJECTIVE

SCAG will continue to research and explore opportunities and partnerships to implement the core regional active transportation strategies. In addition, SCAG will develop partnerships and strategies that are coordinated with the deployment of shared mobility services to advance complete streets goals and reduce the use of Single Occupancy Vehicles (SOVs) for short trips. SCAG will also work with Caltrans, counties, and individual cities to fund local active transportation plans and multi-jurisdictional active transportation projects that are part of Connect SoCal, the 2024 RTP/SCS.

SCAG will also continue to manage the Regional Active Transportation Program, including providing technical assistance to project sponsors, managing planning and program grants, tracking project delivery, and preparing program amendments, as necessary. SCAG will provide leadership and input at the state and regional levels to ensure future funding cycles align with regional planning goals. Through continued collaboration with the California Transportation Commission, Caltrans and the Southern California county transportation commissions, SCAG will also work to improve the application and allocation procedures.

Efforts will also be continued to expand and support capability to measure the impact of active transportation investments, including through better data collection, modeling, and co-benefit analysis (focusing on greenhouse gas emissions, public health and the economy).

PROJECT: Active Transportation Planning

DEPARTMENT NAME: 417 - Mobility Planning and Goods Movement Dept.

MANAGER: Philip Law TOTAL BUDGET: \$683,021

PROJECT DESCRIPTION

The Project will follow up on the RTP/SCS and coordinate implementation of the Active Transportation chapter. Provide an annual status report/overview of active transportation planning and implementation since the last RTP.

TASK: **050.0169.01** TASK BUDGET: \$307,356

TASK NAME: Complete Streets: RTP/SCS Active Transportation Dev. & Implementation (FY25)

Carryover ☐ Ongoing ☐ PROJECT MANAGER: Rachel Om





Category	SCAG	Consultant	Consultant TC	Non-Profits/IHL	<u>Total</u>
Salary	66,330	0	0	0	66,330
Benefits	43,138	0	0	0	43,138
Indirect Cost	162,634	0	0	0	162,634
In-Kind Commits	35,254	0	0	0	35,254
Total	\$307,356	\$0	\$0	\$0	\$307,356

SUMMARY OF PROJECT TASK REVENUES

Fund Source	SCAG	Consultant	Consultant TC	Non-Profits/IHL	<u>Total</u>
FHWA PL	272,102	0	0	0	272,102
In-Kind Commits	35,254	0	0	0	35,254
Total	\$307,356	\$0	\$0	\$0	\$307,356

PREVIOUS ACCOMPLISHMENTS

Adopted Connect SoCal 2024 - Mobility Technical Report including the active transportation component. Convened Safe and Active Streets Working Group. Represented the region on multiple statewide committees. Supported development of updated annual safety targets for nonmotorized road users.

OBJECTIVES

Continue collaboration with counties and cities to implement complete streets and active transportation initiatives including planning, analysis, and pilot projects. These efforts support counties and cities in better understanding and communicating benefits of complete streets projects in order to more strategically invest resources and attract greater investment, including from statewide sources (ATP/Cap & Trade) and existing discretionary and new local sources. Increased investment in active transportation is critical to implementing SCAG's adopted Complete Streets Policy and Connect SoCal.





STED	C VVIL		DUCTS	٩
SIEF	O AINL	FRU	בו טטעי	פ

Step No	Step Description	Work Type	Start Date	End Date
1	Connect SoCal strategies refinement, e.g., conduct SRTS Program assessment, develop sidewalks shapefile, expand upon mobility hubs analysis.	Staff	07/01/2024	06/30/2025
2	Host quarterly Safe and Active Streets Working Group (SASWG) meetings.	Staff	07/01/2024	06/30/2025
3	Serve on the California Bike and Walk Technical Advisory Committee (TAC), the Active Transportation TAC, and the Strategic Highway Safety Plan Bike and Pedestrian Challenge Area Teams.	Staff	07/01/2024	06/30/2025
4	Support annual safety target setting (non-motorized).	Staff	07/01/2024	06/30/2025

Product No	Product Description	Completion Date
1	Connect SoCal Active Transportation Strategies Refinement (memo summarizing efforts)	06/30/2025
2	SASWG agendas and meeting materials	06/30/2025
3	CA Bike and Walk TAC, ATP TAC, and SHSP Challenge Area Teams meeting materials	06/30/2025
4	Annual safety targets (non-motorized)	06/30/2025

TASK: **050.0169.06** TASK BUDGET: \$173,943

TASK NAME: Complete Streets: Active Transportation Program (FY25)

Carryover ☐ Ongoing ☑ PROJECT MANAGER: Rachel Om

SUMMARY OF PROJECT TASK EXPENDITURES

Category	SCAG	Consultant	Consultant TC	Non-Profits/IHL	<u>Total</u>
Salary	37,538	0	0	0	37,538
Benefits	24,413	0	0	0	24,413
Indirect Cost	92,040	0	0	0	92,040
In-Kind Commits	19,952	0	0	0	19,952
Total	\$173,943	\$0	\$0	\$0	\$173,943



OWP Report FY 2024 - 2025

SUMMARY OF PROJECT TASK REVENUES

Fund Source	SCAG	Consultant	Consultant TC	Non-Profits/IHL	<u>Total</u>
FHWA PL	153,991	0	0	0	153,991
In-Kind Commits	19,952	0	0	0	19,952
Total	\$173,943	\$0	\$0	\$0	\$173,943

PREVIOUS ACCOMPLISHMENTS

Developed Cycle 7 MPO ATP Guidelines.

OBJECTIVES

Facilitate the selection and programming of Active Transportation projects that improve safety, encourage physical activity, and support and grow the economy. Monitor project delivery and identify lessons learned for future program guidelines.

STEPS AND PRODUCTS

Step No	Step Description	Work Type	Start Date	End Date
1	Develop MPO ATP Program of Projects	Staff	07/01/2024	06/30/2025
2	Monitor and track ATP implementation using a combination of the Caltrans CalSmart database and the RDP.	Staff	07/01/2024	06/30/2025
3	Issue SCP AT&S Call for Projects, evaluate applications, develop project list.	Staff	07/01/2024	06/30/2025

Product No	Product Description	Completion Date
1	SCAG ATP Regional Program of Projects	06/30/2025
2	Annual report on implementation progress	06/30/2025
3	SCP AT&S Guidelines and Program of Projects	06/30/2025

TASK:	050.0169.10	TASK BUDGET:	\$122,174
			Ψ . ——,

TASK NAME: RTP/SCS Active Transportation Dev. & Implementation

Carryover		Ongoing	N	PROJECT MANAGER: Rachel Om
Carryovci	ш	Origoning	lacktriangle	TROOLOT WATCHER. Nachel Offi





Category	SCAG	Consultant	Consultant TC	Non-Profits/IHL	<u>Total</u>
Salary	26,366	0	0	0	26,366
Benefits	17,147	0	0	0	17,147
Indirect Cost	64,647	0	0	0	64,647
In-Kind Commits	14,014	0	0	0	14,014
Total	\$122,174	\$0	\$0	\$0	\$122,174

SUMMARY OF PROJECT TASK REVENUES

Fund Source	SCAG	Consultant	Consultant TC	Non-Profits/IHL	<u>Total</u>
FHWA PL	108,160	0	0	0	108,160
In-Kind Commits	14,014	0	0	0	14,014
Total	\$122,174	\$0	\$0	\$0	\$122,174

PREVIOUS ACCOMPLISHMENTS

Adopted Connect SoCal 2024 - Mobility Technical Report including the active transportation component. Convened Safe and Active Streets Working Group. Represented the region on multiple statewide committees. Supported development of updated annual safety targets for nonmotorized road users.

OBJECTIVES

(This is a duplicate project 050.0169.01 to track FHWA PL separately) - This will continue collaboration with counties and cities to implement complete streets and active transportation initiatives including planning, analysis and pilot projects. These efforts support counties and cities in better understanding and communicating benefits of complete streets projects in order to more strategically invest resources and attract greater investment, including from statewide sources (ATP/Cap & Trade) and existing discretionary and new local sources. Increased investment in active transportation is critical to implementing SCAG's adopted Complete Streets Policy and RTP/SCS. Publish Connect SoCal 2024 (RTP/SCS) Mobility Technical Report including Complete Streets policies and strategies.





STEPS	AND	PRO	DU	CTS
O 1 E 1 O				\mathbf{c}

Step No	Step Description	Work Type	Start Date	End Date
1	Connect SoCal strategies refinement, e.g., conduct SRTS Program assessment, develop sidewalks shapefile, expand upon mobility hubs analysis.	Staff	07/01/2024	06/30/2025
2	Host quarterly Safe and Active Streets Working Group (SASWG) meetings.	Staff	07/01/2024	06/30/2025
3	Serve on the California Bike and Walk Technical Advisory Committee (TAC), the Active Transportation TAC, and the Strategic Highway Safety Plan Bike and Pedestrian Challenge Area Teams	Staff	07/01/2024	06/30/2025
4	Support annual safety target setting (non-motorized).	Staff	07/01/2024	06/30/2025

Product No	Product Description	Completion Date
1	Connect SoCal Active Transportation Strategies Refinement (memo summarizing efforts)	06/30/2025
2	SASWG agendas and meeting materials	06/30/2025
3	CA Bike and Walk TAC, ATP TAC, and SHSP Challenge Area Teams meeting materials	06/30/2025
4	Annual safety targets (non-motorized)	06/30/2025

TASK: **050.0169.11** TASK BUDGET: \$79,548

TASK NAME: Active Transportation Program

Carryover ☐ Ongoing ☐ PROJECT MANAGER: Rachel Om

SUMMARY OF PROJECT TASK EXPENDITURES

Category	SCAG	Consultant	Consultant TC	Non-Profits/IHL	<u>Total</u>
Salary	16,088	0	0	0	16,088
Benefits	10,463	0	0	0	10,463
Indirect Cost	39,446	0	0	0	39,446
Travel	5,000	0	0	0	5,000
In-Kind Commits	8,551	0	0	0	8,551
Total	\$79,548	\$0	\$0	\$0	\$79,548





SUMMARY OF PROJECT TASK REVENUES

Fund Source	SCAG	Consultant	Consultant TC	Non-Profits/IHL	<u>Total</u>
FHWA PL	65,997	0	0	0	65,997
TDA	5,000	0	0	0	5,000
In-Kind Commits	8,551	0	0	0	8,551
Total	\$79,548	\$0	\$0	\$0	\$79,548

PREVIOUS ACCOMPLISHMENTS

Developed Cycle 7 MPO ATP Guidelines.

OBJECTIVES

(This is a duplicate project 050.0169.06 to track FHWA PL separately) - Facilitate the selection and programming of Active Transportation projects that improve mobility, accessibility, and safety, and encourage physical activity while supporting and growing the economy. Monitor project delivery and identify lessons learned for future program guidelines.

STEPS AND PRODUCTS

Step No	Step Description	Work Type	Start Date	End Date
1	Develop MPO ATP Program of Projects	Staff	07/01/2024	06/30/2025
2	Monitor and track ATP implementation using a combination of the Caltrans CalSmart database and the RDP.	Staff	07/01/2024	06/30/2025
3	Issue SCP AT&S Call for Projects, evaluate applications, develop project list.	Staff	07/01/2024	06/30/2025

Product No	Product Description	Completion Date
1	SCAG ATP Regional Program of Projects	06/30/2025
2	Annual report on implementation progress	06/30/2025
3	SCP AT&S Guidelines and Program of Projects	06/30/2025





PROJECT: Go Human Planning & Engagement

DEPARTMENT NAME: 416 - Planning Strategy

MANAGER: Frank Wen TOTAL BUDGET: \$144,320

PROJECT DESCRIPTION

Develop a Final Go Human Strategy to leverage existing success and expand towards supporting broader agency-wide planning & equity goals across program areas.

TASK: **050.4920.01** TASK BUDGET: \$144,320

TASK NAME: Go Human Evolution

Carryover
Ongoing PROJECT MANAGER: Julia Lippe-Klein

SUMMARY OF PROJECT TASK EXPENDITURES

Category	SCAG	Consultant	Consultant TC	Non-Profits/IHL	<u>Total</u>
Salary	31,145	0	0	0	31,145
Benefits	20,256	0	0	0	20,256
Indirect Cost	76,365	0	0	0	76,365
In-Kind Commits	16,554	0	0	0	16,554
Total	\$144,320	\$0	\$0	\$0	\$144,320

SUMMARY OF PROJECT TASK REVENUES

Fund Source	SCAG	Consultant	Consultant TC	Non-Profits/IHL	<u>Total</u>
FHWA PL	127,766	0	0	0	127,766
In-Kind Commits	16,554	0	0	0	16,554
Total	\$144,320	\$0	\$0	\$0	\$144,320

PREVIOUS ACCOMPLISHMENTS

Completion and distribution of the ACP toolkit, geographic analysis to determine priority areas, initial outreach.



OWP Report FY 2024 - 2025

OBJECTIVES

Develop Go Human strategies to leverage existing success and expand towards supporting broader agency-wide planning & equity goals across program areas.

STEPS AND PRODUCTS

Step No	Step Description	Work Type	Start Date	End Date
1	Develop and implement new strategies that leverage existing Go Human best practices across new or. different program areas	Staff/Consultant	07/01/2024	06/30/2025

Product No	Product Description	Completion Date
1	Draft and final strategy engagement strategy materials	06/30/2025



PROGRAM: 055 - Regional Forecasting, Socioeconomic Technical & Policy Analysis

MANAGER: Ryan Wolfe TOTAL BUDGET: \$2,036,306

OBJECTIVE

The key focus of this work element is to collect, compile, assess, analyze, and research socioeconomic, technology advancement, and demographic data and their trends, develop value-added information products, including but not limited to regional and county-level population, household and employment estimates and projections to inform regional planning and policy development.

This program also addresses the following: promote and advance in-house research and capacity with trainings and teaching research methodology, data, analytical tools - GIS, statistics, programming across the agency. Collaboration with universities, research institutes and planning partners and peer agencies jointly conduct research and data sharing on important and emerging regional challenges and issues. Serve as the regional data and information hub, promote data and information driven decision-making process and outcome. Additional program objectives include actively promoting and advocating for SCAG's innovative planning practices and experiences across the nation and internationally by organizing and conducting summits, workshops, symposiums, participation, presentation at key conferences, and publications in the peer-reviewed journals.

PROJECT: Integrated Growth Forecasts

DEPARTMENT NAME: 426 - Sustainable & Resilient Development Dept.

MANAGER: Ryan Wolfe TOTAL BUDGET: \$242,008

PROJECT DESCRIPTION

Develop Regional Growth estimates and forecasts, which are technically sound and acceptable-through enhanced forecasting methodologies and tools, and interactive public outreach. Collaborate with universities and researchers to conduct regionally significant planning research including: demographic patterns, labor force, economy, housing, transportation, environment, and other planning issues.

TASK: **055.0133.06** TASK BUDGET: \$242,008

TASK NAME: University Partnership & Collaboration

Carryover ☐ Ongoing ☐ PROJECT MANAGER: Kevin Kane





Category	SCAG	Consultant	Consultant TC	Non-Profits/IHL	<u>Total</u>
Salary	36,042	0	0	0	36,042
Benefits	23,440	0	0	0	23,440
Indirect Cost	88,370	0	0	0	88,370
Other	5,000	0	0	0	5,000
Consultant	0	70,000	0	0	70,000
In-Kind Commits	19,156	0	0	0	19,156
Total	\$172,008	\$70,000	\$0	\$0	\$242,008

SUMMARY OF PROJECT TASK REVENUES

Fund Source	SCAG	Consultant	Consultant TC	Non-Profits/IHL	<u>Total</u>
FHWA PL	147,852	0	0	0	147,852
TDA	5,000	70,000	0	0	75,000
In-Kind Commits	19,156	0	0	0	19,156
Total	\$172,008	\$70,000	\$0	\$0	\$242,008

PREVIOUS ACCOMPLISHMENTS

Annual demographic workshop and supportive material. In-house research presentation.

OBJECTIVES

Conduct research on demographic/economic change, land use, and regional transportation plan. Host an annual workshop and any additional convening to discuss the priority topic areas and policy implications and options as it relates to the RTP/SCS.



STEPS AND PRODUC	ЧS
------------------	----

Step No	Step Description	Work Type	Start Date	End Date
1	Host workshops/seminars to discuss priority topic areas and policy options and implications related to the RTP/SCS.	Staff/Consultant	07/01/2024	06/30/2025
2	Conduct research and analyses of priority topic areas related to the RTP/SCS with participation of university researchers and students.	Staff	07/01/2024	06/30/2025

Product No	Product Description	Completion Date
1	Proceeding, reports, and presentation materials from workshop(s).	10/31/2024
2	Research presentations and/or reports conducted with university collaborators on priority RTP/SCS topics.	06/30/2025

PROJECT: Region Wide Data Collection & Analysis

DEPARTMENT NAME: 425 - Modeling & Forecasting Dept.

MANAGER: Hsi-Hwa Hu TOTAL BUDGET: \$502,282

PROJECT DESCRIPTION

To provide data and information to better serve the needs of the agency with respect to Regional Transportation Planning and Sustainable Communities Strategy. To collect, develop, and analyze data and information that supports the planning activities of the agency—including, but not limited to, the Regional Transportation Plan, Integrated Growth Forecast, Integrated Transportation and Land Use Model, Regional Housing Needs Assessment, and other planning activities. To coordinate data sharing among SCAG and other stakeholders.

TASK:	05	5.0704.02		TASK BUDGET:	\$502,282	
TASK NAME	≣: Re	gion-Wide Data	a Coordi	nation		
Carryover		Ongoing	\square	PROJECT MANAGER: Jisu Lee		





Category	SCAG	Consultant	Consultant TC	Non-Profits/IHL	<u>Total</u>
Salary	35,022	0	0	0	35,022
Benefits	22,777	0	0	0	22,777
Indirect Cost	85,869	0	0	0	85,869
Other	340,000	0	0	0	340,000
In-Kind Commits	18,614	0	0	0	18,614
Total	\$502,282	\$0	\$0	\$0	\$502,282

SUMMARY OF PROJECT TASK REVENUES

Fund Source	SCAG	Consultant	Consultant TC	Non-Profits/IHL	<u>Total</u>
FHWA PL	143,668	0	0	0	143,668
TDA	340,000	0	0	0	340,000
In-Kind Commits	18,614	0	0	0	18,614
Total	\$502,282	\$0	\$0	\$0	\$502,282

PREVIOUS ACCOMPLISHMENTS

Supported Cal State Fullerton Center for Demographic Research (CDR) to develop the integrated growth forecast for the development of RTP/SCS and other demographic-related tasks. Purchased various data including building permit, parcel land use etc. Managed subscriptions including REMI, UCLA Anderson Forecast, Social Explorer, Github, and CP&DR etc.

OBJECTIVES

Develop, maintain and enhance data and information to support planning and decision making in a timely and effective manner. To provide quality data analysis, reports, and information to support decision makers and promote economic development. In addition, these datasets play a significant role in producing empirical results and analyses for the RTP/SCS development and research.



STEPS AND PRODUCTS

Step No	Step Description	Work Type	Start Date	End Date
1	Collect data and information to support SCAG planning activities	Staff	07/01/2024	06/30/2025
2	Perform data analyses to support the planning madates and activities of the agency	Staff	07/01/2024	06/30/2025
3	Maintain SCAG's Census Data Center.	Staff	07/01/2024	06/30/2025

Product No	Product Description	Completion Date
1	List of data and subscriptions such as building permit, property transaction data, EDD, InfoUSA, and JAPA etc.	06/30/2025
2	Report of data/information/GIS requests handled by staff.	06/30/2025

PROJECT: Southern California Economic Growth Strategy

DEPARTMENT NAME: 426 - Sustainable & Resilient Development Dept.

MANAGER: Ryan Wolfe TOTAL BUDGET: \$682,435

PROJECT DESCRIPTION

Examination of regional and county-level economic factors—including, but not limited to, the socioeconomic, housing and demographic trends, workforce development, international trade, emerging innovations and technology advancement, regulatory environment, pending and current legislation, and enhanced infrastructure financing districts (EIFDs) and other sources of funding for infrastructure development—and how these factors, along with SCAG's planning activities—including, but not limited to, the Regional Transportation Plan/Sustainable Communities Strategy (RTP/SCS) and the Federal Transportation Improvement Plan (FTIP)—have an impact on the economic and job growth prospects for the individual county-level and regional economies.

TASK:		.1531.01	nia Econo	TASK BUDGET: mic Growth Strategy	\$430,024
TAOR NAME.	. 30 0			inc Growth Strategy	
Carryover		Ongoing	$\overline{\checkmark}$	PROJECT MANAGER: Kevin Kane	





Category	SCAG	Consultant	Consultant TC	Non-Profits/IHL	<u>Total</u>
Salary	58,273	0	0	0	58,273
Benefits	37,898	0	0	0	37,898
Indirect Cost	142,881	0	0	0	142,881
Consultant	0	160,000	0	0	160,000
In-Kind Commits	30,972	0	0	0	30,972
Total	\$270,024	\$160,000	\$0	\$0	\$430,024

SUMMARY OF PROJECT TASK REVENUES

Fund Source	SCAG	Consultant	Consultant TC	Non-Profits/IHL	<u>Total</u>
FHWA PL	239,052	0	0	0	239,052
TDA	0	160,000	0	0	160,000
In-Kind Commits	30,972	0	0	0	30,972
Total	\$270,024	\$160,000	\$0	\$0	\$430,024

PREVIOUS ACCOMPLISHMENTS

Organize, produce, and present at the December Economic Summit; develop a briefing book, program book, data, and presentation materials for the summit; procure up to eight economists for the SCAG Economic Roundtable; lead quarterly meetings of the roundtable (Oct, Jan, Apr) to meet and discuss the region's economy and how it relates to regional planning objectives; publish a quarterly report based on the roundtable's findings.

OBJECTIVES

To continue being a resource for economic growth and collaboration in the region which can be promoted through SCAG's planning efforts--chief amongst them RTP/SCS development and implementation.





STEP	C VVIL		ווחו	\cap TC
SIEF	S AINL	TO	יטטי	\cup \cup

Step No	Step Description	Work Type	Start Date	End Date
1	Develop annual Southern California Economic Summit program and reports	Staff/Consultant	07/01/2024	12/31/2024
2	Host and report out on the quarterly economic roundtable.	Staff/Consultant	07/01/2024	06/30/2025
3	Develop reports, fact sheets, visualizations, and other stakeholder-oriented outputs regarding the region's economy and visions for its future.	Staff/Consultant	07/01/2024	06/30/2025

Product No	Product Description	Completion Date
1	Reports and presentations associated with the annual Economic Summit.	12/31/2024
2	Reports associated with the quarterly economic roundtable	06/30/2025
3	Economic trends data visualization	06/30/2025

TASK: **055.1531.02** TASK BUDGET: \$252,411

TASK NAME: Economic Analysis of Transportation Planning Activities & Investments

Carryover ☐ Ongoing ☑ PROJECT MANAGER: Gigi Moreno

SUMMARY OF PROJECT TASK EXPENDITURES

Category	SCAG	Consultant	Consultant TC	Non-Profits/IHL	<u>Total</u>
Salary	45,840	0	0	0	45,840
Benefits	29,812	0	0	0	29,812
Indirect Cost	112,395	0	0	0	112,395
Other	40,000	0	0	0	40,000
In-Kind Commits	24,364	0	0	0	24,364
Total	\$252,411	\$0	\$0	\$0	\$252,411





SUMMARY OF PROJECT TASK REVENUES

Fund Source	SCAG	Consultant	Consultant TC	Non-Profits/IHL	<u>Total</u>
FHWA PL	188,047	0	0	0	188,047
TDA	40,000	0	0	0	40,000
In-Kind Commits	24,364	0	0	0	24,364
Total	\$252,411	\$0	\$0	\$0	\$252,411

PREVIOUS ACCOMPLISHMENTS

- Developed economic impact analysis using the REMI model for Connect SoCal draft plan (TRP/SCS).
- Implemented model and prepared a technical report documenting model assumptions, results, and interpretation.
- Results from REMI model were used as inputs in evaluating plan performance and explaining plan economic impacts to stakeholders.
- Delivered Economic Impact Technical Report for release of Draft Connect SoCal plan.
- Collected and analyzed economic indicators data and prepared the 2023 Regional Briefing Book.
- Presented regional economic outlook to stakeholders at 2023 Economic Summit.

OBJECTIVES

The objective will be to continue this economic analysis in a number of areas including, but not limited to, regional transportation plans, regional economic outlooks, county economic reports, and SCAG's various planning program areas.

STEPS AND PRODUCTS

Step No	Step Description	Work Type	Start Date	End Date
1	Assess and articulate economic and job creation benefits associated with the RTP/SCS.	Staff	07/01/2024	06/30/2025
2	Quantify the economic benefits of transportation investments through case studies, reports, data visualizations, and/or fact sheets.		07/01/2024	06/30/2025
3	Develop and refine framework for the RTP/SCS Economic and Job Creation analysis.	Staff	07/01/2024	06/30/2025

Product No	Product Description	Completion Date
1	Draft Economic and Job Creation RTP/SCS report.	06/30/2025
2	Case studies, reports, fact sheets, and data quantifying economic benefits of transportation investments.	06/30/2025





PROJECT: Scenario Planning & Local Input: Pathways to the 2024 RTP/SCS

DEPARTMENT NAME: 426 - Sustainable & Resilient Development Dept.

MANAGER: Ryan Wolfe TOTAL BUDGET: \$528,070

PROJECT DESCRIPTION

Scenario Planning & Local Input: Pathways to the RTP/SCS. Previously in FY19 project was 150.4096

TASK: **055.4856.01** TASK BUDGET: \$528,070

TASK NAME: Regional Growth and Policy Analysis

Carryover ☐ Ongoing ☐ PROJECT MANAGER: Kevin Kane

Category	SCAG	Consultant	Consultant TC	Non-Profits/IHL	<u>Total</u>
Salary	103,171	0	0	0	103,171
Benefits	67,098	0	0	0	67,098
Indirect Cost	252,966	0	0	0	252,966
Travel	17,500	0	0	0	17,500
Other	2,500	0	0	0	2,500
Consultant	0	30,000	0	0	30,000
In-Kind Commits	54,835	0	0	0	54,835
Total	\$498,070	\$30,000	\$0	\$0	\$528,070





SUMMARY OF PROJECT TASK REVENUES

Fund Source	SCAG	Consultant	Consultant TC	Non-Profits/IHL	<u>Total</u>
FHWA PL	423,235	0	0	0	423,235
TDA	20,000	30,000	0	0	50,000
In-Kind Commits	54,835	0	0	0	54,835
Total	\$498,070	\$30,000	\$0	\$0	\$528,070

PREVIOUS ACCOMPLISHMENTS

Complete regional and county growth forecasts for the RTP/SCS. Refine forecasts based on review by the region's 197 jurisdictions. Conduct ongoing demographic research projects on migration, housing, and transportation patterns; present at research conferences. Develop inputs for Connect SoCal 2024 strategies such as co-working, vehicle ridership, and the Forecasted Regional Development Pattern.

OBJECTIVES

Complete growth forecast for 2024 RTP/SCS and preliminary data collection for the 2028 RTP/SCS. Conduct historical and base year socioeconomic data and trend analysis. Conduct advanced study on urban and regional issues important to growth planning for the 2028 RTP/SCS.

Step No	Step Description	Work Type	Start Date	End Date
1	Conduct evaluation and data update following adoption of 2024 RTP/SCS forecast.	Staff/Consultant	07/01/2024	12/31/2024
2	Collect and analyze Census, DOF, and other socio-economic data for Connect SoCal and database maintenance.	Staff	07/01/2024	06/30/2025
3	Conduct research and analyses of the current and emerging urban and transportation issues and to seek policy options to improve the integration of growth, land use, and transportation.	Staff	07/01/2024	06/30/2025

Product No	No Product Description	
1	Updated forecast documentation and technical methodology.	12/31/2024
2	Presentations on regional growth to stakeholders in support of the RTP/SCS.	06/30/2025
3	Conference presentations and papers covering innovative research on regional growth and related policy analysis.	06/30/2025





PROJECT: Census and Economic Data Coordination

DEPARTMENT NAME: 426 - Sustainable & Resilient Development Dept.

MANAGER: Ryan Wolfe TOTAL BUDGET: \$81,511

PROJECT DESCRIPTION

To update, and maintain, and communicate Census data and SCAG region economic data through a published quarterly report, web application, periodic presentations to SCAG policy committees and working groups, and integrating data updates into ongoing RTP development tasks.

TASK: **055.4916.01** TASK BUDGET: \$81,511

TASK NAME: Census and Economic Data Coordination

Carryover ☐ Ongoing ☐ PROJECT MANAGER: Kevin Kane

SUMMARY OF PROJECT TASK EXPENDITURES


Category	SCAG	Consultant	Consultant TC	Non-Profits/IHL	<u>Total</u>
Salary	17,591	0	0	0	17,591
Benefits	11,440	0	0	0	11,440
Indirect Cost	43,130	0	0	0	43,130
In-Kind Commits	9,350	0	0	0	9,350
Total	\$81,511	\$0	\$0	\$0	\$81,511

SUMMARY OF PROJECT TASK REVENUES

Fund Source	SCAG	Consultant	Consultant TC	Non-Profits/IHL	<u>Total</u>
FHWA PL	72,161	0	0	0	72,161
In-Kind Commits	9,350	0	0	0	9,350
Total	\$81,511	\$0	\$0	\$0	\$81,511

PREVIOUS ACCOMPLISHMENTS

Quarterly demographic and economic data releases. Data and analytical content for Demographic Workshop and Economic Summit.





OBJECTIVES

To update, maintain, and communicate Census data and SCAG region economic data.

Step No	Step Description	Work Type	Start Date	End Date
1	Update and maintain Census data as a regional resource.	Staff	07/01/2024	06/30/2025
2	Participate in Census development operations and workshops.	Staff	07/01/2024	06/30/2025

Product No	Product Description	Completion Date
1	Stakeholder-oriented reports on Census and related data updates.	06/30/2025
2	Economic and demographic data repository and metadata.	06/30/2025





PROGRAM: 060 - Corridor Planning

MANAGER: Philip Law TOTAL BUDGET: \$428,332

OBJECTIVE

Staff will provide input to the RTP/SCS on the design concept and scope of major transportation corridor investments, as identified upon the completion of corridor planning studies conducted under this work element and in partnership with other agencies. Staff will also initiate and/or support our partners in developing comprehensive, multi-modal and sustainable corridor plans that will meet the needs of the region, including providing a greater diversity of mobility choices and a well maintained, sustainable and safer transportation system. Additionally, staff will ensure that corridor planning studies are completed in accordance with federal transportation planning requirements as identified in 23 CFR 450. Lastly, staff will engage with state and local partners, including Caltrans and local jurisdictions, on efforts to reconnect communities by planning for the removal, retrofit, or mitigation of existing transportation facilities (e.g., highways or rail lines).

PROJECT: Corridor Planning

DEPARTMENT NAME: 417 - Mobility Planning and Goods Movement Dept.

MANAGER: Philip Law TOTAL BUDGET: \$428,332

PROJECT DESCRIPTION

Support implementation of the Regional Transportation Plan/Sustainable Communities Strategy (RTP/SCS) or Connect SoCal by supporting and coordinating Corridor Planning efforts carried out by our implementation partners.

TASK: **060.0124.01** TASK BUDGET: \$387,106

TASK NAME: Multimodal Corridor Planning

Carryover ☐ Ongoing ☐ PROJECT MANAGER: Hina Chanchlani

Category	SCAG	Consultant	Consultant TC	Non-Profits/IHL	<u>Total</u>
Salary	83,109	0	0	0	83,109
Benefits	54,050	0	0	0	54,050
Indirect Cost	203,775	0	0	0	203,775
Travel	2,000	0	0	0	2,000
In-Kind Commits	44,172	0	0	0	44,172
Total	\$387,106	\$0	\$0	\$0	\$387,106



OWP Report

SUMMARY OF PROJECT TASK REVENUES

Fund Source	SCAG	Consultant	Consultant TC	Non-Profits/IHL	<u>Total</u>
FHWA PL	340,934	0	0	0	340,934
TDA	2,000	0	0	0	2,000
In-Kind Commits	44,172	0	0	0	44,172
Total	\$387,106	\$0	\$0	\$0	\$387,106

PREVIOUS ACCOMPLISHMENTS

Finalized Connect SoCal's Streets and Freeways component. Kicked off Highways to Boulevards Regional Study and convened Project Advisory Committee. Developed the Study's Existing Conditions and Best Practices chapters.

OBJECTIVES

Continue to provide our stakeholders with input on major corridor studies. Support implementation of Connect SoCal's Streets and Freeways component. Work completed under this task will shape Connect SoCal's future locally-preferred strategies of major transportation investments, as identified upon the completion of multimodal corridor planning studies. Continue to explore partnerships and funding opportunities to support locals with reconnecting communities planning and implementation.

Step No	Step Description	Work Type	Start Date	End Date
1	Participate in, monitor, and assess partner agency corridor study efforts, including studies by Caltrans, county commissions and subregions.	Staff	07/01/2024	06/30/2025
3	Provide project management support for the regional study to identify and evaluate urban corridors within the SCAG region, particularly those intersecting with Priority Equity Communities, that may be potential candidates for conversion to city streets or capping projects	Staff	07/01/2024	06/30/2025

Product No	Product Description	Completion Date
1	Multimodal Corridor meeting materials, notes, and presentations.	06/30/2025

TASK:	060.0	124.02		TAS	SK BUDGET:	\$41,226
TASK NAME	Multi	modal Resear	ch and P	lanning Tools		
Carryover		Ongoing	\square	PROJECT MANAGI	ER: Hina Chanch	nlani





SUMMARY OF PROJECT TASK EXPENDITURES

Category	SCAG	Consultant	Consultant TC	Non-Profits/IHL	<u>Total</u>
Salary	8,897	0	0	0	8,897
Benefits	5,786	0	0	0	5,786
Indirect Cost	21,814	0	0	0	21,814
In-Kind Commits	4,729	0	0	0	4,729
Total	\$41,226	\$0	\$0	\$0	\$41,226

SUMMARY OF PROJECT TASK REVENUES

Fund Source	SCAG	Consultant	Consultant TC	Non-Profits/IHL	<u>Total</u>
FHWA PL	36,497	0	0	0	36,497
In-Kind Commits	4,729	0	0	0	4,729
Total	\$41,226	\$0	\$0	\$0	\$41,226

PREVIOUS ACCOMPLISHMENTS

SCAG evaluated available tools, data and resources for active transportation, streets and highways and transit and rail program areas. Developed an inventory of multimodal tools and resources for planners to consult for Connect SoCal existing conditions and future analysis.

OBJECTIVES

This project supports Multimodal Integration Business Unit activities for Connect SoCal, including research and data collection, refinement of strategies, and development of performance assessment and implementation tracking tools and methodologies.

Step No	Step Description	Work Type	Start Date	End Date
1	Conduct research, collect data and develop performance assessment and implementation tracking tools.	Staff	07/01/2024	06/30/2025

Product No	Product Description	Completion Date
1	Performance assessment and implementation tracking tools	06/30/2025





PROGRAM: 065 - Sustainability Program

MANAGER: Ryan Wolfe TOTAL BUDGET: \$2,251,749

OBJECTIVE

SCAG's Sustainability Program is a core effort for implementing the Connect SoCal, the 2024 RTP/SCS. The program demonstrates that the region can achieve mobility, air quality, and public health goals through local land use and policy changes along with targeted transportation investments. The program also focuses on developing regional resiliency strategies; explores pressing issues and possible challenges Southern California's residents may face in the coming decades, including climate change impacts to public health; furthers the region's ability to model the impacts of transportation and land use changes on public health; and considers ways to address potential disruptions to anticipated regional development patterns and transportation investments.

PROJECT: Sustainability Program

DEPARTMENT NAME: 426 - Sustainable & Resilient Development Dept.

MANAGER: Ryan Wolfe TOTAL BUDGET: \$203,668

PROJECT DESCRIPTION

The Sustainability work element promotes implementation of the RTP/SCS. Along with other regional policies by developing and applying new regionally and locally applicable planning tools. Furthermore, this element provides member jurisdictions with technical assistance for Integrated Transportation, Land Use and Sustainability Planning consistent with the RTP/SCS and other policies.

A major component of this year's work will be continuing the Sustainability Planning Grant Program. Work will also be consistent with Caltrans' Smart Mobility Framework and Complete Streets Program (Deputy Directive 64-R1).

TASK: **065.0137.08** TASK BUDGET: \$203,668

TASK NAME: Sustainability Recognition Awards

Carryover

Ongoing PROJECT MANAGER: Lyle Janicek

Category	SCAG	Consultant	Consultant TC	Non-Profits/IHL	<u>Total</u>
Salary	49,648	0	0	0	49,648
Benefits	32,289	0	0	0	32,289
Indirect Cost	121,731	0	0	0	121,731
Total	\$203,668	\$0	\$0	\$0	\$203,668





SUMMARY OF PROJECT TASK REVENUES

Fund Source	SCAG	Consultant	Consultant TC	Non-Profits/IHL	<u>Total</u>
TDA	203,668	0	0	0	203,668
Total	\$203,668	\$0	\$0	\$0	\$203,668

PREVIOUS ACCOMPLISHMENTS

Successfully procured a call for nominations receiving 35 applicants

- Convened a jury day where jurors selected and awarded 1 outstanding project, 6 category winners, and 6 honorable mentions
- Produced award videos for winning projects
- Held luncheon with more than 600 attendees to honor the winners of the awards

OBJECTIVES

Plan and complete an awards program that recognizes outstanding examples of implementing Connect SoCal at the local and regional level. Examples include plans and projects that support low/zero-emission vehicle adoption, integrate land use and transportation planning, and foster vibrant, safe, sustainable, and affordable communities. The awards program is meant to inform SCAG and the region about best practices and inspire the region to pursue innovative and sustainable practices in their jurisdictions. They encourage communities to learn from each other, and to realize that there are a variety of transportation and land use planning approaches to fit agencies of all sizes and levels of complexity. Recognized projects also serve as local embodiments of Caltrans' Smart Mobility Framework and Complete Streets Program (Deputy Directive 64-R1).

Step No	Step Description	Work Type	Start Date	End Date
1	Prepare Sustainability Recognition Awards nomination packet.	Staff	07/01/2024	12/31/2024
2	Hold jury day that gathers planning professionals to determine winners of the Sustainability Recognition Awards.	Staff	12/01/2024	02/28/2025
3	Prepare videos and program materials for Recognition Awards Reception.	Staff	02/01/2025	05/10/2025
4	Hold recognition awards ceremony.	Staff	04/01/2025	06/30/2025

Product No	Product Description	Completion Date
1	Program materials; summaries of winning projects	06/30/2025





PROJECT: GHG Adaptation Framework

DEPARTMENT NAME: 426 - Sustainable & Resilient Development Dept.

MANAGER: Ryan Wolfe TOTAL BUDGET: \$206,358

PROJECT DESCRIPTION

Implement SCAG's Regional Council unanimously adopted a Climate Action Resolution (Resolution No. 21-628-1) and Connect SoCal 2024 by developing partnerships and programs to support local and regional climate adaptation, mitigation and resilience initiatives.

TASK: **065.4092.01** TASK BUDGET: \$206,358

TASK NAME: Adaptation Analysis

Carryover ☐ Ongoing ☑ PROJECT MANAGER: Kimberly Clark

Category	SCAG	Consultant	Consultant TC	Non-Profits/IHL	<u>Total</u>
Salary	40,002	0	0	0	40,002
Benefits	26,015	0	0	0	26,015
Indirect Cost	98,080	0	0	0	98,080
Travel	1,000	0	0	0	1,000
Consultant	0	20,000	0	0	20,000
In-Kind Commits	21,261	0	0	0	21,261
Total	\$186,358	\$20,000	\$0	\$0	\$206,358





SUMMARY OF PROJECT TASK REVENUES

Fund Source	SCAG	Consultant	Consultant TC	Non-Profits/IHL	<u>Total</u>
FHWA PL	164,097	0	0	0	164,097
TDA	1,000	20,000	0	0	21,000
In-Kind Commits	21,261	0	0	0	21,261
Total	\$186,358	\$20,000	\$0	\$0	\$206,358

PREVIOUS ACCOMPLISHMENTS

Staff integrated best practices for climate adaptation into Connect SoCal 2024, provided technical assistance to jurisdictions through the Sustainable & Resilient Communities Regional Planning Working Group, and attended the state's ICARP meetings.

OBJECTIVES

Implement the Southern California Regional Climate Adaptation Framework and Connect SoCal's policy to support development of local climate adaptation and hazard mitigation plans as well as project implementation that improves community resilience to climate change and natural hazards for SCAG region stakeholders, in coordination with state legislation and state guidelines. Address climate-related initiatives from the Connect SoCal PEIR Mitigation & Monitoring Program. Implement climate adaptation and mitigation strategies from Connect SoCal 2024.

Step No	Step Description	Work Type	Start Date	End Date
1	Attend the State's ICARP Meetings	Staff	07/01/2024	06/30/2025
2	Conduct outreach to support stakeholders in implementing climate adaptation strategies from Connect SoCal 2024, and provide technical assistance	Staff/Consultant	07/01/2024	06/30/2025
3	Implement SCAG's Climate Change Action Resolution	Staff	07/01/2024	06/30/2025

Product No	Product Description	Completion Date
1	Outreach and Technical Assistance materials	06/30/2025
2	Report on implementation status of SCAG's Climate Change Action Resolution	06/30/2025





PROJECT: Greenhouse Gas Reduction Fund (GGRF) Technical Assistance

DEPARTMENT NAME: 426 - Sustainable & Resilient Development Dept.

MANAGER: Ryan Wolfe TOTAL BUDGET: \$8,437

PROJECT DESCRIPTION

Help ensure state greenhouse gas reduction fund monies are available to Southern California region jurisdictions and stakeholders, and that funded projects support goals of the RTP/SCS as well as state and federal transportation planning priorities. Support member cities and disadvantaged communities, in their efforts to mitigate climate change through the use of Greenhouse Gas Reduction Fund Monies for integrated transportation and land use projects. Participate in proposal review in collaboration with state agencies.

TASK: **065.4853.01** TASK BUDGET: \$8,437

TASK NAME: Greenhouse Gas Reduction Fund (GGRF) Technical Assistance

Carryover ☐ Ongoing ☑ PROJECT MANAGER: Lyle Janicek

SUMMARY OF PROJECT TASK EXPENDITURES

Category	SCAG	Consultant	Consultant TC	Non-Profits/IHL	<u>Total</u>
Salary	2,057	0	0	0	2,057
Benefits	1,338	0	0	0	1,338
Indirect Cost	5,042	0	0	0	5,042
Total	\$8,437	\$0	\$0	\$0	\$8,437

SUMMARY OF PROJECT TASK REVENUES

Fund Source	SCAG	Consultant	Consultant TC	Non-Profits/IHL	<u>Total</u>
TDA	8,437	0	0	0	8,437
Total	\$8,437	\$0	\$0	\$0	\$8,437

PREVIOUS ACCOMPLISHMENTS

Help secure grants for affordable housing in SoCal through letters of support during application process. Helped ensure fair share of funding for projects in Southern California.



OWP Report

OBJECTIVES

Help ensure state greenhouse gas reduction fund monies are available to Southern California region jurisdictions and stakeholders, and that funded projects support goals of the RTP/SCS as well as state and federal transportation planning priorities. Support member cities and disadvantaged communities, in their efforts to mitigate climate change through the use of Greenhouse Gas Reduction Fund Monies for integrated transportation and land use projects. Participate in proposal review in collaboration with state agencies.

STEPS AND PRODUCTS

Step No	Step Description	Work Type	Start Date	End Date
1	Work with State Agencies to understand upcoming funding programs	Staff	07/01/2024	06/30/2025
2	Develop support letter and other materials for applicants where necessary	Staff	07/01/2024	06/30/2025
3	Review and analyze funding patterns to identify future opportunities	Staff	07/01/2024	06/30/2025

Product No	Product Description	Completion Date
1	Letters of SCS consistency for GGRF applicants to applicable programs	06/30/2025
2	Summary of known applications from member cities that applied for GGRF monies and their status	06/30/2025

PROJECT: Regional Resiliency Analysis

DEPARTMENT NAME: 426 - Sustainable & Resilient Development Dept.

MANAGER: Ryan Wolfe TOTAL BUDGET: \$321,403

PROJECT DESCRIPTION

Define "regional resilience", establish related goals and objectives, identify potential degree of disruptions to the region resulting from natural hazards.

TASK: **065.4858.01** TASK BUDGET: \$321,403

TASK NAME: Regional Resiliency Analysis

Carryover ☐ Ongoing ☑ PROJECT MANAGER: Kimberly Clark





SUMMARY OF PROJECT TASK EXPENDITURES

Category	SCAG	Consultant	Consultant TC	Non-Profits/IHL	<u>Total</u>
Salary	69,038	0	0	0	69,038
Benefits	44,899	0	0	0	44,899
Indirect Cost	169,273	0	0	0	169,273
Travel	1,500	0	0	0	1,500
In-Kind Commits	36,693	0	0	0	36,693
Total	\$321,403	\$0	\$0	\$0	\$321,403

SUMMARY OF PROJECT TASK REVENUES

Fund Source	SCAG	Consultant	Consultant TC	Non-Profits/IHL	<u>Total</u>
FHWA PL	283,210	0	0	0	283,210
TDA	1,500	0	0	0	1,500
In-Kind Commits	36,693	0	0	0	36,693
Total	\$321,403	\$0	\$0	\$0	\$321,403

PREVIOUS ACCOMPLISHMENTS

Staff worked internally with counterparts to develop a Resilience Technical Report Guide for integrating resilience in Connect SoCal 2024, and engaged with regional stakeholders to solicit feedback on the development of the resilience approach for Connect SoCal 2024.

OBJECTIVES

Engage with regional stakeholders to implement regional resilience policies and strategies from Connect SoCal 2024, and research the potential degree of disruptions to the region resulting from natural hazards and other resilience factors. Create a resilience framework for integration into the 2028 RTP/SCS.





ST	EPS	SAND	PRO	DDU	CTS

Step No	Step Description	Work Type	Start Date	End Date
1	Engage with internal and external stakeholders to implement resilience best practices, policies, and metrics	Staff	07/01/2024	06/30/2025
2	Conduct research to explore regional resilience issues and opportunity areas	Staff	07/01/2024	06/30/2025

Product No	Product Description	Completion Date
1	Engagement materials from internal and external stakeholders to promote regional resilience	06/30/2025
2	Recommended resilience approach for integrating resilience into Connect SoCal 2028	06/30/2025

PROJECT: Priority Agricultural Lands

DEPARTMENT NAME: 426 - Sustainable & Resilient Development Dept.

MANAGER: Ryan Wolfe TOTAL BUDGET: \$812,690

PROJECT DESCRIPTION

Develop Priority Agricultural Lands Program to implement Connect SoCal's agricultural lands conservation strategies.

TASK: **065.4876.01** TASK BUDGET: \$812,690

TASK NAME: Priority Agricultural Lands

Carryover ☑ Ongoing ☑ PROJECT MANAGER: India Brookover

Category	SCAG	Consultant	Consultant TC	Non-Profits/IHL	<u>Total</u>
Salary	35,110	0	0	0	35,110
Benefits	22,834	0	0	0	22,834
Indirect Cost	86,085	0	0	0	86,085
Consultant	0	650,000	0	0	650,000
In-Kind Commits	18,661	0	0	0	18,661
Total	\$162,690	\$650,000	\$0	\$0	\$812,690





SUMMARY OF PROJECT TASK REVENUES

Fund Source	SCAG	Consultant	Consultant TC	Non-Profits/IHL	<u>Total</u>
FHWA PL	144,029	0	0	0	144,029
TDA	0	150,000	0	0	150,000
State Other	0	500,000	0	0	500,000
In-Kind Commits	18,661	0	0	0	18,661
Total	\$162,690	\$650,000	\$0	\$0	\$812,690

PREVIOUS ACCOMPLISHMENTS

Developed work plan and submitted for Sustainable Agricultural Lands Conservation (SALC) grant from the department of conservation. SALC grant was received in December 2023.

Developed Connect SoCal Policies, Regional Planning Policies and Implementation Strategies related to agriculture.

OBJECTIVES

Conduct Economic and non-economic benefits study on value of agricultural and natural lands. Advance Priority Agricultural Lands Program to implement Connect SoCal's agricultural lands conservation strategies, by examining the market and non-market benefits of agricultural lands - including analysis on the nexus of agricultural lands preservation and infill growth strategies to reduce Vehicle Miles Traveled (VMT).

Step No	Step Description	Work Type	Start Date	End Date
1	Administer SALC grant	Staff/Consultant	07/01/2024	06/30/2025
2	Conduct outreach to engage stakeholders on agricultural and natural lands conservation strategy.	Staff/Consultant	07/01/2024	06/30/2025

Product No	Product Description	Completion Date
1	Project management plan	06/30/2025
2	Records of stakeholder engagement	06/30/2025





PROJECT: Natural & Agricultural Lands Policy Development & Implementation

DEPARTMENT NAME: 426 - Sustainable & Resilient Development Dept.

MANAGER: Ryan Wolfe TOTAL BUDGET: \$340,935

PROJECT DESCRIPTION

Development and implementation of a suite of conservation options supporting the integration of land use strategies and transportation investments per the RTP/SCS.

TASK: **065.4878.01** TASK BUDGET: \$340,935

TASK NAME: Natural & Agricultural Lands Policy Development & Implementation

Carryover

Ongoing PROJECT MANAGER: India Brookover

Category	SCAG	Consultant	Consultant TC	Non-Profits/IHL	<u>Total</u>
Salary	34,224	0	0	0	34,224
Benefits	22,258	0	0	0	22,258
Indirect Cost	83,912	0	0	0	83,912
Consultant	0	40,000	0	0	40,000
Consultant TC	0	0	142,351	0	142,351
In-Kind Commits	18,190	0	0	0	18,190
Total	\$158,584	\$40,000	\$142,351	\$0	\$340,935
Toll Credits/Not an Expenditure	0	0	16,328	0	16,328





SUMMARY OF PROJECT TASK REVENUES

Fund Source	SCAG	Consultant	Consultant TC	Non-Profits/IHL	<u>Total</u>
FHWA PL	140,394	0	0	0	140,394
FTA 5303	0	142,351	0	0	142,351
TDA	0	40,000	0	0	40,000
In-Kind Commits	18,190	0	0	0	18,190
Total	\$158,584	\$182,351	\$0	\$0	\$340,935
Toll Credits/Not a revenue	0	0	16,328	0	16,328

PREVIOUS ACCOMPLISHMENTS

Developed final policies for inclusion in 2024 Connect SoCal Plan and PEIR.

OBJECTIVES

Finalize and implement a suite of conservation options supporting the integration of land use strategies and transportation investments per the RTP/SCS, and launch wildlife corridor study. Helps to fulfill mitigation and monitoring actions prescribed in 2024 Connect SoCal PEIR.

Step No	Step Description	Work Type	Start Date	End Date
1	Develop workplan to implement Connect SoCal 2024 Implementation Strategies	Staff/Consultant	07/01/2024	06/30/2025
2	Conduct stakeholder engagement for refining workplan	Staff/Consultant	07/01/2024	06/30/2025

Product No	Product Description	Completion Date
1	Implementation workplan	06/30/2025
2	stakeholder engagement materials	06/30/2025





PROJECT: Priority Development Area Strategy Implementation

DEPARTMENT NAME: 426 - Sustainable & Resilient Development Dept.

MANAGER: Ryan Wolfe TOTAL BUDGET: \$358,258

PROJECT DESCRIPTION

Refine strategies to align with Connect SoCal 2020 and 2024 and ensure comprehensive focus (housing + employment) and include SCS strategy integration.

TASK: **065.4918.01** TASK BUDGET: \$358,258

TASK NAME: Priority Development Area Strategy Implementation

Carryover ☐ Ongoing ☐ PROJECT MANAGER: Grieg Asher

SUMMARY OF PROJECT TASK EXPENDITURES

Category	SCAG	Consultant	Consultant TC	Non-Profits/IHL	<u>Total</u>
Salary	77,315	0	0	0	77,315
Benefits	50,282	0	0	0	50,282
Indirect Cost	189,568	0	0	0	189,568
In-Kind Commits	41,093	0	0	0	41,093
Total	\$358,258	\$0	\$0	\$0	\$358,258

SUMMARY OF PROJECT TASK REVENUES

Fund Source	SCAG	Consultant	Consultant TC	Non-Profits/IHL	<u>Total</u>
FHWA PL	317,165	0	0	0	317,165
In-Kind Commits	41,093	0	0	0	41,093
Total	\$358,258	\$0	\$0	\$0	\$358,258

PREVIOUS ACCOMPLISHMENTS

Allocating project funding through procurement to provide technical assistance programming to local jurisdictions to implement strategies in Connect SoCal's Priority Development Areas. This was completed through programs like REAP 1.0, CTC Partnerships, and REAP 2.0.



OWP Report FY 2024 - 2025

OBJECTIVES

This will be a staff-directed study which will use the 2024 Connect SoCal Land Use Technical Report as a base to develop analysis and a set of new land-use strategies for communities in the region which are not in Priority Development Areas (aka non-PDAs).

Step No	Step Description	Work Type	Start Date	End Date
1	Develop analysis, land-use strategies and report that supports polices to reduce VMT and development housing in non-PDA areas.	Staff	07/01/2024	06/30/2025

Product No	Product Description	Completion Date
1	Prepare a report with land-use strategies to support housing in non-PDA areas.	06/30/2025



OWP Report

PROGRAM: 070 - Modeling

MANAGER: Hsi-Hwa Hu TOTAL BUDGET: \$8,968,465

OBJECTIVE

Provide data and modeling services for the development and implementation of the RTP/SCS, FTIP, and other major land use and transportation planning initiatives. Analyze socioeconomic data and build analytical foundations for planning activities. Develop small area demographic and employment growth forecast through collaborating with local jurisdictions and peer planning agencies and building consensus. Continue to provide small area socioeconomic data for scenario planning and transportation modeling. Provide member agencies tools and data to analyze the impacts of their land use and planning decisions. Develop, maintain, and improve SCAG's forecasting and modeling tools to more effectively forecast small area growth, impacts of alternative scenarios, regional travel demand and estimate resulting air quality. Maintain a leadership role in the Southern California modeling community by coordinating the Region's modeling activities. Provide technical assistance and data services to support planning analysis of member agencies and other public institutions. Promote model consistency through an active subregional modeling program. Continue ongoing modeling collaboration with SCAG's partners to advance the region's modeling practices.

PROJECT: Regional Transp. Model Development and Maintenance

DEPARTMENT NAME: 425 - Modeling & Forecasting Dept.

MANAGER: Hsi-Hwa Hu TOTAL BUDGET: \$3,108,844

PROJECT DESCRIPTION

Continually enhance and maintain regional models for use in evaluating SCAG's plans and programs. Incorporate state of the art model components, update model inputs and parameters, and perform model testing to ensure models accurately replicate existing and future conditions.

TASK: **070.0130.10** TASK BUDGET: \$1,267,662

TASK NAME: Model Enhancement and Maintenance

Carryover ☐ Ongoing ☑ PROJECT MANAGER: Hao Cheng





SUMMARY OF PROJECT TASK EXPENDITURES

Category	SCAG	Consultant	Consultant TC	Non-Profits/IHL	<u>Total</u>
Salary	256,091	0	0	0	256,091
Benefits	166,549	0	0	0	166,549
Indirect Cost	627,911	0	0	0	627,911
Travel	6,000	0	0	0	6,000
Consultant	0	75,000	0	0	75,000
In-Kind Commits	136,111	0	0	0	136,111
Total	\$1,192,662	\$75,000	\$0	\$0	\$1,267,662

SUMMARY OF PROJECT TASK REVENUES

Fund Source	SCAG	Consultant	Consultant TC	Non-Profits/IHL	<u>Total</u>
FHWA PL	525,276	0	0	0	525,276
FHWA PL C/O	525,275	0	0	0	525,275
TDA	6,000	75,000	0	0	81,000
In-Kind Commits	136,111	0	0	0	136,111
Total	\$1,192,662	\$75,000	\$0	\$0	\$1,267,662

PREVIOUS ACCOMPLISHMENTS

Advanced transportation modeling through strategic initiatives was achieved using the Master-Network Tool (MNT) and a parallel project tailored for traffic assignment modeling, specifically for toll and express lane analysis. The regional travel demand model for the 2024 RTP/SCS was updated, incorporating the latest data. Rigorous data collection from diverse sources ensured model precision. Additionally, efforts were made to develop model inputs for the 2024 RTP/SCS and STIP, with a focus on network, trips, and transit schedules. A forward-looking induced demand analysis for the 2024 RTP/SCS provided valuable insights into changing transportation needs, thereby aiding strategic planning.



OWP Report

OBJECTIVES

To ensure that SCAG's models remain up-to-date, we continuously update model inputs and parameters. We strive to enhance model procedures by incorporating new modeling methodologies, thereby improving SCAG's modeling capabilities. Additionally, we aim to boost the efficiency and quality of model operation by creating and enhancing operational tools and implementing QA measurements. To further enhance the accuracy and expand the capability of model data analysis, we regularly update the data processing tools. Our commitment extends to supporting various transportation planning activities, model calibration, and validation. This involves collecting and processing travel patterns and creating a traffic database for the 2028 RTP/SCS.

Step No	Step Description	Work Type	Start Date	End Date
1	Conduct project management including: manage consultant contracts; review consultant products and invoices; monitor project progress; and conduct progress meetings.	Staff/Consultant	07/01/2024	06/30/2025
2	Perform model maintenance and enhancement by updating model parameters, model variables and coefficients. Perform model validation check, conduct model sensitivity testing, and incorporate new modeling methodologies to further enhance SCAG's Models.	Staff	07/01/2024	06/30/2025
3	Provide SCAG models technical support and analysis. Tasks may include the following tasks: 1)support model development and enhancement; 2)support model output data analysis; 3)streamline model operation procedure and model output reporting process; 4)support air quality model analysis and integration; and 5) research, transportation data analysis, and advanced statistical analysis.	Staff	07/01/2024	06/30/2025
4	Provide model software/programming services; optimize software and hardware integration; and conduct training on model methodologies and model software.	Staff	07/01/2024	06/30/2025

Product No	Product Description	Completion Date
1	Updated model software	06/30/2025
2	All data, technical memo, training materials, and project report	06/30/2025

TASK:		070.0130.12		TASK BUDGET:	\$8	99,993	
TASK NAME:	:	Heavy Duty Truck	(HDT) Mo	odel Update			
Carryover		Ongoing	Ø	PROJECT MANAGER: Mana Sa	ıngkapi	chai	





SUMMARY OF PROJECT TASK EXPENDITURES

Category	SCAG	Consultant	Consultant TC	Non-Profits/IHL	<u>Total</u>
Salary	149,985	0	0	0	149,985
Benefits	97,543	0	0	0	97,543
Indirect Cost	367,749	0	0	0	367,749
Travel	5,000	0	0	0	5,000
Consultant TC	0	0	200,000	0	200,000
In-Kind Commits	79,716	0	0	0	79,716
Total	\$699,993	\$0	\$200,000	\$0	\$899,993
Toll Credits/Not an Expenditure	0	0	22,940	0	22,940

SUMMARY OF PROJECT TASK REVENUES

Fund Source	SCAG	Consultant	Consultant TC	Non-Profits/IHL	<u>Total</u>
FTA 5303	615,277	0	200,000	0	815,277
TDA	5,000	0	0	0	5,000
In-Kind Commits	79,716	0	0	0	79,716
Total	\$699,993	\$0	\$200,000	\$0	\$899,993

PREVIOUS ACCOMPLISHMENTS

- 1. Held bi-weekly meetings for the HDT model enhancement project.
- 2. Coordinated with Goods Movement department for data, future workplan and scope of work for Heavy duty truck model update
- 3. Collected, analyzed and summarized truck GPS probe data, VMT and traffic data from various sources and prepare future validation targets
- 4. Prepared and conducted pretest for business establishments survey for HDT trip generation rates and trip origin-destination pattern for truck trip calibration and validation purpose.





OBJECTIVES

SCAG updated the Heavy Duty Truck (HDT) model to evaluate important policy choice and investment decision. The HDT model is a primary analysis tool to support the goods movement policy decisions made by SCAG and regional stakeholders. The objective of this project is to update the SCAG regional component of the existing HDT model and to prepare for a new establishment survey.

STEPS AND PRODUCTS

Step No	Step Description	Work Type	Start Date	End Date
1	Perform project management, support, and weekly discussion	Staff	07/01/2024	06/30/2025
2	Conduct data collection and analysis - collect and analyze truck traffic and related data	Staff/Consultant	07/01/2024	06/30/2025
3	Perform model estimation - estimate HDT model, conduct sensitivity test, model calibration and validation	Staff/Consultant	07/01/2024	06/30/2025
4	perform model implementation - software coding, testing, and fine tuning	Consultant	07/01/2024	06/30/2025

Product No	Product Description	Completion Date
1	Data analysis on truck traffic	06/30/2025

TASK: **070.0130.13** TASK BUDGET: \$941,189

TASK NAME: Activity-Based Model (ABM) Development and Support

Carryover Ongoing PROJECT MANAGER: Bayarmaa Aleksandr

Category	SCAG	Consultant	Consultant TC	Non-Profits/IHL	<u>Total</u>
Salary	202,468	0	0	0	202,468
Benefits	131,676	0	0	0	131,676
Indirect Cost	496,434	0	0	0	496,434
Travel	3,000	0	0	0	3,000
In-Kind Commits	107,611	0	0	0	107,611
Total	\$941,189	\$0	\$0	\$0	\$941,189





SUMMARY OF PROJECT TASK REVENUES

Fund Source	SCAG	Consultant	Consultant TC	Non-Profits/IHL	<u>Total</u>
FHWA PL	228,419	0	0	0	228,419
FHWA PL C/O	602,159	0	0	0	602,159
TDA	3,000	0	0	0	3,000
In-Kind Commits	107,611	0	0	0	107,611
Total	\$941,189	\$0	\$0	\$0	\$941,189

PREVIOUS ACCOMPLISHMENTS

Model improvement for 24 RTP/SCS has been completed. Major accomplishments include: 1. Model refinement estimation 2. New sub-model developments 3. Transportation Strategy update 4. Base year calibration and validation 5. Peer review 6. Model sensitivity improvement 7. Modeling support for RTP/SCS

OBJECTIVES

Prepare ABM for 2028 RTP/SCS. Continue ABM enhancement based on from peer review and internal evaluation. The improvement consists of 2 steps. In FY 25, i) Update key sub-models: vehicle ownership model, and mode choice, planning policy variable and ii) New household survey analyses and input data preparation

Step No	Step Description	Work Type	Start Date	End Date
1	Conduct literature review and data analyses	Staff	07/01/2024	06/30/2025
2	Perform household survey data processing	Staff	07/01/2024	06/30/2025
3	Conduct model estimation	Staff	07/01/2024	06/30/2025
4	Update Software	Staff	07/01/2024	06/30/2025

Product No	Product Description	Completion Date
1	Model input files	06/30/2025
2	Updated Model Sofware	06/30/2025
3	Technical memo	06/30/2025





PROJECT: Regional and Subregional Model Coordination/Outreach

DEPARTMENT NAME: 425 - Modeling & Forecasting Dept.

MANAGER: Hsi-Hwa Hu TOTAL BUDGET: \$1,114,670

PROJECT DESCRIPTION

Work with Regional and Subregional modeling agencies to promote model consistency and enhance the general level of modeling analysis throughout the region. Solicit feedback from modeling agencies to update SCAG's model input data and improve SCAG's models. Provide model data services to member agencies, universities, and other public agencies in support of their planning programs and research projects.

TASK: **070.0132.01** TASK BUDGET: \$168,312

TASK NAME: Subregional Model Development, Coordination and Outreach

Carryover ☐ Ongoing ☐ PROJECT MANAGER: Hao Cheng

SUMMARY OF PROJECT TASK EXPENDITURES

Category	SCAG	Consultant	Consultant TC	Non-Profits/IHL	<u>Total</u>
Salary	36,323	0	0	0	36,323
Benefits	23,623	0	0	0	23,623
Indirect Cost	89,060	0	0	0	89,060
In-Kind Commits	19,306	0	0	0	19,306
Total	\$168,312	\$0	\$0	\$0	\$168,312

SUMMARY OF PROJECT TASK REVENUES

Fund Source	SCAG	Consultant	Consultant TC	Non-Profits/IHL	<u>Total</u>
FHWA PL	149,006	0	0	0	149,006
In-Kind Commits	19,306	0	0	0	19,306
Total	\$168,312	\$0	\$0	\$0	\$168,312

PREVIOUS ACCOMPLISHMENTS

Provided technical assistance and modeling services to regional and subregional agencies in support of their model development and enhancement, including VCTC, SBCTA, LA Metro, and Caltrans.





OBJECTIVES

SCAG strives to continually improve the level of modeling within the SCAG region and ensure local agencies are using consistent model input data and modeling tools. To achieve these objectives, SCAG provides modeling assistance and modeling data to sub-regional modeling agencies. Also, SCAG works closely with the sub regions to ensure their model changes and data enhancements are incorporated into the Regional Model.

STEPS AND PRODUCTS

Step No	Step Description	Work Type	Start Date	End Date
1	Provide technical support, model input data, model setups, and model documentation to subregional modeling agencies and other stakeholders.	Staff	07/01/2024	06/30/2025
2	Support member agencies developing and improving their models by assisting in the implementation of SCAG's new Subregional Model Development Tool and by participating on modeling advisory committees.	Staff	07/01/2024	06/30/2025
3	Perform outreach to regional and subregional modeling agencies to coordinate and promote SCAG's major modeling initiatives.	Staff	07/01/2024	06/30/2025

Product No	Product Description	Completion Date
1	Subregional model coordination and technical support	06/30/2025

TASK: **070.0132.04** TASK BUDGET: \$314,329

TASK NAME: Regional Modeling Coordination and Modeling Task Force

Carryover
Ongoing PROJECT MANAGER: Mana Sangkapichai

Category	SCAG	Consultant	Consultant TC	Non-Profits/IHL	<u>Total</u>
Salary	67,835	0	0	0	67,835
Benefits	44,116	0	0	0	44,116
Indirect Cost	166,324	0	0	0	166,324
In-Kind Commits	36,054	0	0	0	36,054
Total	\$314,329	\$0	\$0	\$0	\$314,329





SUMMARY OF PROJECT TASK REVENUES

Fund Source	SCAG	Consultant	Consultant TC	Non-Profits/IHL	<u>Total</u>
FHWA PL	278,275	0	0	0	278,275
In-Kind Commits	36,054	0	0	0	36,054
Total	\$314,329	\$0	\$0	\$0	\$314,329

PREVIOUS ACCOMPLISHMENTS

Conducted bi-monthly Modeling Task Force Meetings. Also, coordinated SCAG's regional modeling activities with member jurisdictions and with State and Federal agencies.

OBJECTIVES

To elevate the level of transportation modeling within the SCAG Region. SCAG provides leadership to the Southern California modeling community by coordinating national, state, regional and local modeling programs.

STEPS AND PRODUCTS

Step No	Step Description	Work Type	Start Date	End Date
1	Conduct outreach to SCAG members to educate and promote SCAG's state of the art modeling program. Conduct inter-agency coordination through bi-monthly Modeling Task Force Meetings and other forums.	Staff	07/01/2024	06/30/2025
2	Coordinate modeling activities with transportation commissions, MPOs, Caltrans, ARB, air districts, and State/Federal agencies.	Staff	07/01/2024	06/30/2025
3	Participate in technical committees, conferences, and other technical forums.	Staff	07/01/2024	06/30/2025

Product No	Product Description	Completion Date
1	Bi-Monthly Modeling Task Force Meeting Agendas and presentation materials	06/30/2025

TASK:	070.0132.08	TASK BUDGET:	\$632.029

TASK NAME: Model Data Distribution and Support

Carryover		Ongoing	$\overline{\square}$	PROJECT MANAGER: Hao Cheng
-----------	--	---------	----------------------	----------------------------





SUMMARY OF PROJECT TASK EXPENDITURES

Category	SCAG	Consultant	Consultant TC	Non-Profits/IHL	<u>Total</u>
Salary	136,397	0	0	0	136,397
Benefits	88,706	0	0	0	88,706
Indirect Cost	334,432	0	0	0	334,432
In-Kind Commits	72,494	0	0	0	72,494
Total	\$632,029	\$0	\$0	\$0	\$632,029

SUMMARY OF PROJECT TASK REVENUES

Fund Source	SCAG	Consultant	Consultant TC	Non-Profits/IHL	<u>Total</u>
FHWA PL	559,535	0	0	0	559,535
In-Kind Commits	72,494	0	0	0	72,494
Total	\$632,029	\$0	\$0	\$0	\$632,029

PREVIOUS ACCOMPLISHMENTS

Delivered more than 100 modeling and socioeconomic data requests to support planning and research needs from for SCAG members and other stakeholders; provided technical assistance and modeling services to regional and subregional agencies in support of their model development and enhancement.

OBJECTIVES

SCAG provides modeling data and technical analysis to support stakeholders' planning programs, to assist in the development and maintenance of city and subregional models, and to help in project analyses. SCAG provides modeling data services to member agencies, universities, and other public agencies by providing model setups, model input data, and model results.

Step No	Step Description	Work Type	Start Date	End Date
1	Provide technical assistance; model setups; model input data; model results; and model documentation to member agencies and external stakeholders.	Staff	07/01/2024	06/30/2025





Product No	Product Description	Completion Date
1	Various modeling data and technical advice to stakeholders	06/30/2025

PROJECT: Model Application & Analysis

DEPARTMENT NAME: 425 - Modeling & Forecasting Dept.

MANAGER: Hsi-Hwa Hu TOTAL BUDGET: \$1,296,104

PROJECT DESCRIPTION

Provide modeling analysis for SCAG's plans, programs, and projects, including: the RTP/SCS, RTP Amendments, FTIP, STIP, AQMP, Corridor Studies, and Special Planning Studies. In addition, provide Air Quality and Conformity Analysis for SCAG's plans, programs and projects.

TASK: **070.0147.01** TASK BUDGET: \$957,581

TASK NAME: RTP/FTIP Modeling, Coordination and Analysis

Carryover Ongoing PROJECT MANAGER: Mana Sangkapichai

SUMMARY OF PROJECT TASK EXPENDITURES

Category	SCAG	Consultant	Consultant TC	Non-Profits/IHL	<u>Total</u>
Salary	206,653	0	0	0	206,653
Benefits	134,398	0	0	0	134,398
Indirect Cost	506,695	0	0	0	506,695
In-Kind Commits	109,835	0	0	0	109,835
Total	\$957,581	\$0	\$0	\$0	\$957,581

SUMMARY OF PROJECT TASK REVENUES

Fund Source	SCAG	Consultant	Consultant TC	Non-Profits/IHL	<u>Total</u>
FHWA PL	847,746	0	0	0	847,746
In-Kind Commits	109,835	0	0	0	109,835
Total	\$957,581	\$0	\$0	\$0	\$957,581



OWP Report

PREVIOUS ACCOMPLISHMENTS

- 1. Coordinated with Planning staff, provided both modeling services and emission conformity analysis that led to the successful completion and approval of SCAG's 2024 RTP/SCS and 2024 PEIR.
- 2. Coordinated with Planning staff, provided both modeling services and emission conformity analysis for 2025 FTIP and completed on-time delivery of modeling and conformity output and analysis.
- 3. Coordinated with Planning staff, provided both modeling services and emission conformity analysis for transportation conformity budgets in the SCAG region.

OBJECTIVES

To provide modeling analysis for developing SCAG's RTP/SCS, RTP amendments and FTIP. Major tasks include: coordinating with planning staff, developing and updating model inputs, conducting model runs, analyzing model results, performing conformity analysis, producing summary reports, and writing model documentation.

Step No	Step Description	Work Type	Start Date	End Date
1	Coordinate RTP/SCS and FTIP modeling activity with other SCAG departments, outside stakeholders, and State and Federal agencies	Staff	07/01/2024	06/30/2025
2	Prepare model inputs including highway and transit networks. Review and update model assumptions, parameters, and socio-economic data	Staff	07/01/2024	06/30/2025
3	Perform transportation model runs, evaluate model results and produce summary reports	Staff	07/01/2024	06/30/2025
4	Apply air quality emission models and perform conformity analysis. Also, coordinate and provide technical assistance and data to SCAG's Air Quality staff	Staff	07/01/2024	06/30/2025

Product No	Product Description	Completion Date
1	Model and Air quality results and summary reports	06/30/2025

TASK:	C	70.0147.03		TASK BUDGET:	\$338,523	
TASK NAME	: 5	Special Planning S	Studies I	Modeling and Analysis		
Carryover		Ongoing	$\overline{\mathbf{Q}}$	PROJECT MANAGER: Bayarmaa	Aleksandr	





SUMMARY OF PROJECT TASK EXPENDITURES

Category	SCAG	Consultant	Consultant TC	Non-Profits/IHL	<u>Total</u>
Salary	73,056	0	0	0	73,056
Benefits	47,512	0	0	0	47,512
Indirect Cost	179,126	0	0	0	179,126
In-Kind Commits	38,829	0	0	0	38,829
Total	\$338,523	\$0	\$0	\$0	\$338,523

SUMMARY OF PROJECT TASK REVENUES

Fund Source	SCAG	Consultant	Consultant TC	Non-Profits/IHL	<u>Total</u>
FHWA PL	299,694	0	0	0	299,694
In-Kind Commits	38,829	0	0	0	38,829
Total	\$338,523	\$0	\$0	\$0	\$338,523

PREVIOUS ACCOMPLISHMENTS

Provided technical support for RTP/SCS Transportation Strategy quantification , conducted analyses on Work from home and AOC. Completed Model sensitivity report and technical report .

OBJECTIVES

To participate in policy development and provide modeling support and technical analysis for regional planning initiatives, corridor studies, and scenario testing and analysis. coordinate and support planning departments to analyze travel impact of planning strategies in terms of modeling and off-model approach

Step No	Step Description	Work Type	Start Date	End Date
1	Coordinate planners and update technical report	Staff	07/01/2024	06/30/2025
2	Review and update transportation strategy methodology	Staff	07/01/2024	06/30/2025
3	Explore new data and conduct data analyses on emerging technology	Staff	07/01/2024	06/30/2025
4	Update technical methodology	Staff	07/01/2024	06/30/2025



OWP Report FY 2024 - 2025

Product No Product Description		Completion Date
1	Modeling and planning analyses for internal and external applications	06/30/2025

PROJECT: Scenario Planning and Growth Forecasting

DEPARTMENT NAME: 425 - Modeling & Forecasting Dept.

MANAGER: Hsi-Hwa Hu TOTAL BUDGET: \$3,448,847

PROJECT DESCRIPTION

Develop tools for the collection of data for Scenario development and the creation of small area growth forecast. Facilitate communication between SCAG and local jurisdictions in the process of local input and public outreach. Provide member agencies with tools to analyze the outreach. Impacts of their land use and planning decisions.

TASK: **070.2665.01** TASK BUDGET: \$998,869

TASK NAME: Scenario Planning and Modeling

Carryover ☐ Ongoing ☐ PROJECT MANAGER: Jung A Uhm

Category	SCAG	Consultant	Consultant TC	Non-Profits/IHL	<u>Total</u>
Salary	214,916	0	0	0	214,916
Benefits	139,771	0	0	0	139,771
Indirect Cost	526,955	0	0	0	526,955
Travel	3,000	0	0	0	3,000
In-Kind Commits	114,227	0	0	0	114,227
Total	\$998,869	\$0	\$0	\$0	\$998,869



OWP Report FY 2024 - 2025

SUMMARY OF PROJECT TASK REVENUES

Fund Source	SCAG	Consultant	Consultant TC	Non-Profits/IHL	<u>Total</u>
FHWA PL	881,642	0	0	0	881,642
TDA	3,000	0	0	0	3,000
In-Kind Commits	114,227	0	0	0	114,227
Total	\$998,869	\$0	\$0	\$0	\$998,869

PREVIOUS ACCOMPLISHMENTS

Enhanced SPM's analytic capabilities by updating its modeling components, including the addition of accessibility analysis module to support 2024 Connect SoCal activities. Also performed model runs to estimate the performance of 2024 Connect SoCal on land consumption and consrvation, bike and pedestrian accessibility, energy and water use, household costs, public health and local infrastructure costs.

OBJECTIVES

Maintain and enhance the current SPM system and analysis models for optimal system performance and analytic rigor. Also, research current and best practices on sketch planning tools and models to support analyzing regional issues and trends around reducing Vehicle Miles Traveled (VMT) with local and project level application.

STEPS AND PRODUCTS

Step No	Step Description	Work Type	Start Date	End Date
1	Assess the existing analysis models for enhancement	Staff	07/01/2024	06/30/2025
2	Research current and emerging methods and tools in sketch planning	Staff	07/01/2024	06/30/2025
3	Perform SPM maintenance and monitoring	Staff	07/01/2024	06/30/2025

Product No	Product Description	Completion Date	
1	Assessment report and enhancement plan	06/30/2025	
2	Technical report on sketch planning tools and models	06/30/2025	
3	SPM system maintenance and monitoring	06/30/2025	

TASK:	070.2665.02	TASK BUDGET: \$2	,449,978
3	SPM system maintenance and monitoring		06/30/2025
2	Technical report on sketch planning tools and models		06/30/2025

TASK NAME: **Growth Forecasting - Development, Outreach, and Collaboration**

PROJECT MANAGER: Ying Zhou Carryover Ongoing $\overline{\mathbf{V}}$





SUMMARY OF PROJECT TASK EXPENDITURES

Category	SCAG	Consultant	Consultant TC	Non-Profits/IHL	<u>Total</u>
Salary	510,920	0	0	0	510,920
Benefits	332,278	0	0	0	332,278
Indirect Cost	1,252,730	0	0	0	1,252,730
Travel	7,500	0	0	0	7,500
Consultant	0	75,000	0	0	75,000
In-Kind Commits	271,550	0	0	0	271,550
Total	\$2,374,978	\$75,000	\$0	\$0	\$2,449,978

SUMMARY OF PROJECT TASK REVENUES

Fund Source	SCAG	Consultant	Consultant TC	Non-Profits/IHL	<u>Total</u>
FHWA PL	1,518,517	0	0	0	1,518,517
TDA	584,911	75,000	0	0	659,911
In-Kind Commits	271,550	0	0	0	271,550
Total	\$2,374,978	\$75,000	\$0	\$0	\$2,449,978

PREVIOUS ACCOMPLISHMENTS

Successfully completed the 2024 RTP/SCS growth forecast including population, household, and employment data at county/jurisdiction/TAZ levels, along with demographic characteristics and employment sectors. This forecast provided critical analytical foundation for 2024 RTP/SCS.

OBJECTIVES

Evaluate and incorporate zonal boundaries and socioeconomic data, encompassing demographic and economic information, to formulate the 2028 RTP/SCS base-year socioeconomic estimates





Step No	Step Description	Work Type	Start Date	End Date
1	Review and incorporated new zonal boundaries and survey data for establishing the minimum planning unit system.	Staff	07/01/2024	06/30/2025
2	Review emerging method and update demographic projection module.	Staff/Consultant	07/01/2024	06/30/2025
3	Collaborate and develop the draft growth forecast for 2028 RTP/SCS.	Staff	07/01/2024	06/30/2025

Product No	Product Description	Completion Date
1	Minimum Planning Unit system including new zonal boundaries and the latest socioeconomic estimates.	06/30/2025
2	Revision of the method/module for projecting demographic characteristics.	06/30/2025
3	The draft 2028 RTP/SCS growth forecast.	06/30/2025



PROGRAM: 080 - Performance Assessment, Monitoring & Strategy

MANAGER: Frank Wen TOTAL BUDGET: \$611,233

OBJECTIVE

Provide performance assessment and monitoring of the SCAG region that is consistent with federal performance-based planning, monitoring, and reporting guidance. Ensure the region is on track toward achieving the goals of the RTP/SCS (Connect SoCal) and in the implementation of Connect SoCal. Performance Assessment, Monitoring, and Strategy tasks including the collection and analysis of data needed to identify and evaluate regional growth and development trends, transportation system performance, environmental quality, regional sustainability and climate resilience, public health, housing affordability, and the socioeconomic well-being of people in the region.

The results of the regional performance monitoring and assessment program provide the basis for informed policy making, investment planning, and the effective implementation of Connect SoCal. To support this effort, SCAG is in the process of developing a regional performance monitoring dashboard application to enhance the visualization, communication, and reporting of regional performance relative Connect SoCal objectives. The provision of assistance to local jurisdictions in the implementation of the revised CEQA transportation impact assessment requirements established through SB 743 is also included in this task item. This program also coordinates with the California Department of Transportation (Caltrans) in the management of the annual local data collection process in support of the Highway Performance Monitoring System (HPMS).

On environmental justice (EJ), SCAG staff will monitor potential changes to EJ and equity requirements and related policies (i.e. SB1000, AB617, Justice40 Initiative), provide support services to member agencies, as needed, to ensure regulatory compliance, and provide on-going outreach opportunities with local jurisdictions and stakeholders to showcase equity in action best practices and discuss and solicit input on environmental justice and equity concerns relevant to the region by means of the Equity Working Group and equity focused Toolbox Tuesdays. SCAG staff will use these outreach opportunities to monitor implementation of EJ policies and incorporation of equity considerations and assist local jurisdictions that may benefit from SCAG's wide range of EJ and equity analysis and data. Lastly, SCAG staff will continue to conduct outreach with local jurisdictions/stakeholders and consultation with SCAG's Policy Committees to further improve on the Equity Analysis.

PROJECT: Performance Assessment & Monitoring

DEPARTMENT NAME: 416 - Planning Strategy

MANAGER: Frank Wen TOTAL BUDGET: \$611,233

PROJECT DESCRIPTION

Activities related to the assessment of current conditions within the SCAG region in support of various regional planning programs and projects, including development of the biennial Local Profiles reports, annual HPMS data collection, SB 743 local implementation, and enhancement of performance assessment tools.

TASK:	080.0153.04	TASK BUDGET:	\$132,255	
TASK NAME:	Regional Assessment			

Carryover ☐ Ongoing ☑ PROJECT MANAGER: Michael Gainor





Category	SCAG	Consultant	Consultant TC	Non-Profits/IHL	<u>Total</u>
Salary	28,542	0	0	0	28,542
Benefits	18,562	0	0	0	18,562
Indirect Cost	69,981	0	0	0	69,981
In-Kind Commits	15,170	0	0	0	15,170
Total	\$132,255	\$0	\$0	\$0	\$132,255

SUMMARY OF PROJECT TASK REVENUES

Fund Source	SCAG	Consultant	Consultant TC	Non-Profits/IHL	<u>Total</u>
FHWA PL	117,085	0	0	0	117,085
In-Kind Commits	15,170	0	0	0	15,170
Total	\$132,255	\$0	\$0	\$0	\$132,255

PREVIOUS ACCOMPLISHMENTS

Coordinated with local jurisdictions on the annual HPMS data collection and analysis process. Ongoing management of Average Vehicle Occupancy (AVO) reporting for two Orange County toll road facilities, including collection and analysis of data. Continual acquisition and processing of local jurisdictional data in support of Local Profiles database update. Ongoing acquisition, processing, and analysis of regional data in support of Connect SoCal regional assessment and implementation. Developed biennial CMAQ performance report. Completed annual CMAQ obligation reporting in coordination with County Transportation Commissions.

OBJECTIVES

Compile data resources, manage development, and organize quality control activities in support of jurisdictional Local Profiles reporting. Coordinate with local jurisdictions on enhancement of Local Profiles reports, including development of an online Regional Performance Monitoring dashboard application. Coordinate with Caltrans and local jurisdictions on annual HPMS data collection and outreach activities. Manage annual Average Vehicle Occupancy (AVO) analysis and reporting requirements for two Orange County toll facilities. Fulfill federally required Congestion Mitigation and Air Quality (CMAQ) Program reporting requirements, including the biennial CMAQ Performance Report. Coordinate with state and local agencies on implementation of SB 743 VMT impact assessment requirements.



OWP Report FY 2024 - 2025

ST	EPS	AND	PRO	DUC	CTS

INNOVATING FOR A BETTER TOMORROW

Step No	Step Description	Work Type	Start Date	End Date
1	Acquisition, processing, and analysis of data and information to assess and report progress toward achievement of regional performance objectives. This task item includes the submittal of annual CMAQ program performance and obligation information through the online federal CMAQ reporting portal.	Staff	07/01/2024	06/30/2025
2	Collection, analysis, and processing of local jurisdictional data in support of Local Profiles database update process, including information related to demographics, transportation, housing, education, and economic indicators.	Staff	07/01/2024	06/30/2025
3	Manage annual regional jurisdictional HPMS data collection and outreach efforts. Coordinate with Caltrans on development and distribution of HPMS program information and data collection updates to local agencies.	Staff	07/01/2024	06/30/2025
4	Coordination with transportation management agencies in Orange County on the reporting of average vehicle occupancy (AVO) for users of two toll lane facilities. Review and analyze vehicle occupancy data and submit required AVO performance reports and letters to agencies confirming continued compliance.	Staff	07/01/2024	06/30/2025

Product No	Product Description	Completion Date
1	Reports related to the annual regional HPMS data collection and outreach effort, including number and share of local jurisdictions reporting new data by county, and outreach activities conducted in support of the annual HPMS data collection effort.	06/30/2025
2	Local Profiles dataset available for download from the SCAG website providing updated local performance information for 201 local jurisdictions in the SCAG region.	06/30/2025
3	Average Vehicle Occupancy (AVO) analysis reports and letters of concurrence in support of the SR-91 Expressway and the Eastern/San Joaquin Hills Transportation Corridor toll facilities in Orange County.	06/30/2025
4	Reports and datasets related to the development and implementation of a regional performance monitoring program, with a focus on compliance with federal transportation performance management monitoring and reporting requirements.	06/30/2025

4	perf	06/30/2025			
TASK:	(080.0153.05		TASK BUDGET: \$47	78,978
TASK NAME	:	Environmental Jus	tice O	utreach and Policy Coordination	
Carryover		Ongoing	$\overline{\mathbf{Q}}$	PROJECT MANAGER: Annaleigh Ekma	an





Category	SCAG	Consultant	Consultant TC	Non-Profits/IHL	<u>Total</u>
Salary	103,367	0	0	0	103,367
Benefits	67,225	0	0	0	67,225
Indirect Cost	253,447	0	0	0	253,447
In-Kind Commits	54,939	0	0	0	54,939
Total	\$478,978	\$0	\$0	\$0	\$478,978

SUMMARY OF PROJECT TASK REVENUES

Fund Source	SCAG	Consultant	Consultant TC	Non-Profits/IHL	<u>Total</u>
FHWA PL	424,039	0	0	0	424,039
In-Kind Commits	54,939	0	0	0	54,939
Total	\$478,978	\$0	\$0	\$0	\$478,978

PREVIOUS ACCOMPLISHMENTS

In FY24, staff completed and released the draft Connect SoCal 2024 Equity Analysis Technical Report in November 2023 which includes the newly developed Priority Equity Communities to address equity concerns throughout the region. Staff also hosted two external EWG meetings (March and November 2023) and will be hosting two more meetings prior to the end of the fiscal year and hosted two equity focused Toolbox Tuesday sessions (December 2023 and January 2024) and have plans to host more sessions prior to the end of the fiscal year.

OBJECTIVES

SCAG staff will continue to monitor environmental justice and equity legislation, provide support services to member agencies, as needed, to ensure regulatory compliance, and provide on-going outreach opportunities with local jurisdictions and stakeholders to showcase equity in action and best practices, and discuss and solicit input on environmental justice and equity concerns relevant to the region by means of the Equity Working Group. SCAG staff will use these outreach opportunities to monitor implementation of EJ/equity policies and assist local jurisdictions that may benefit from SCAG's wide range of EJ/equity analysis and data. Lastly, SCAG staff will continue to conduct outreach with local jurisdictions and stakeholders and consultation with SCAG's Policy Committees to further improve SCAG's Connect SoCal 2024 Equity Analysis and the development of the Equity Dashboard.





Step No	Step Description	Work Type	Start Date	End Date
1	Monitor environmental justice and equity legislation. Work with stakeholders on environmental justice and equity concerns as they relate to transportation planning as needed.	Staff	07/01/2024	06/30/2025
2	Monitor and assess regional environmental and equity concerns in collaboration with other local, regional, and statewide planning partners and stakeholders.	Staff	07/01/2024	06/30/2025
3	Continue to coordinate with local jurisdictions and stakeholders through the Equity Working Group to showcase equity in action and best practices and discuss and solicit input on environmental and equity concerns in the region.	Staff	07/01/2024	06/30/2025
4	Continue to advance equity efforts within the agency through the development of an Equity Dashboard.	Staff	07/01/2024	06/30/2025

Product No	Product Description	Completion Date
1	Equity Working Group development and outreach documentation (meeting agenda, summaries, presentations, etc.)	06/30/2025
2	Memo describing progress on Equity Dashboard	06/30/2025



PROGRAM: 090 - Public Information & Communications

MANAGER: Ana Vallianatos TOTAL BUDGET: \$5,321,472

OBJECTIVE

Develop and execute a comprehensive external communications program that informs the region's diverse audiences about SCAG programs, plans, initiatives, and services. SCAG's communications strategies facilitate the agency's transportation planning activities by helping to inform the general public, media, agency stakeholders and partners about the existence, purpose and potential impact of these activities, and to convey this information in ways that are engaging and easy to understand for general audiences. SCAG communicates through various email and social media channels, engagement with local media, video production, websites, print collateral and workshops/events.

PROJECT: Public Information and Communication

DEPARTMENT NAME: 432 - Media and Public Affairs Dept.

MANAGER: Ana Vallianatos TOTAL BUDGET: \$5,321,472

PROJECT DESCRIPTION

Develop and execute a comprehensive external communications program that informs the region's diverse audiences about SCAG programs, plans, initiatives and services. SCAG's communications strategies facilitates the agency's transportation planning activities by helping to inform the general public, media, agency stakeholders and partners about the existence, purpose and potential impact of these activities, and to convey this information in ways that are engaging and easy to understand for general audiences. SCAG communicates through various email and social media channels, engagement with local media, video production, websites, print collateral and workshops/events.

TASK: **090.0148.01** TASK BUDGET: \$4,539,642

TASK NAME: Public Information and Communication

Carryover ☐ Ongoing ☐ PROJECT MANAGER: Ana Vallianatos





Category	SCAG	Consultant	Consultant TC	Non-Profits/IHL	<u>Total</u>
Salary	841,141	0	0	0	841,141
Benefits	547,038	0	0	0	547,038
Indirect Cost	2,062,403	0	0	0	2,062,403
Other	100,000	0	0	0	100,000
Consultant TC	0	0	542,000	0	542,000
In-Kind Commits	447,060	0	0	0	447,060
Total	\$3,997,642	\$0	\$542,000	\$0	\$4,539,642
Toll Credits/Not an Expenditure	0	0	62,168	0	62,168

SUMMARY OF PROJECT TASK REVENUES

Fund Source	SCAG	Consultant	Consultant TC	Non-Profits/IHL	<u>Total</u>
FTA 5303	1,718,878	0	542,000	0	2,260,878
FTA 5303 C/O	1,731,704	0	0	0	1,731,704
TDA	100,000	0	0	0	100,000
In-Kind Commits	447,060	0	0	0	447,060
Total	\$3,997,642	\$0	\$542,000	\$0	\$4,539,642
Toll Credits/Not a revenue	0	0	62,168	0	62,168

PREVIOUS ACCOMPLISHMENTS

Created and deployed content to facilitate community engagement and public input for 2024 RTP/SCS development; created, produced and deployed information to support SCAG's annual signature convenings; created and produced materials to support legislative trips; created and produced material to support other SCAG programs and activities, including FTIP, REAP and RTP/SCS PEIR.



OBJECTIVES

Develop and implement external communications strategies to promote partnerships, build consensus, and foster inclusiveness in the decision-making process. SCAG's communications strategies facilitates the agency's transportation planning activities by helping to inform the general public, media, agency stakeholders and partners about the existence, purpose and potential impact of these activities and to convey this information in ways that are engaging and easy to understand for general audiences. Materials developed for this purpose include website content, videos, news releases, fact sheets, signage, posters, and other publications. Related activities include developing materials for public outreach meetings and workshops and programming content for special events.

STEPS AND PRODUCTS

Step No	Step Description	Work Type	Start Date	End Date
1	Produce videos showcasing agency programs, plans, policies and services.	Staff/Consultant	07/01/2024	06/30/2025
2	Write, edit, design and distribute newsletters.	Staff	07/01/2024	06/30/2025
3	Write, edit, design and distribute event and other agency outreach/informational materials.	Staff/Consultant	07/01/2024	06/30/2025
4	Enhance and maintain website content.	Staff/Consultant	07/01/2024	06/30/2025

Product No	Product Description	Completion Date
1	Videos about agency programs, plan, policies and services.	06/30/2025
2	Website with information about SCAG programs, plans, policies and services, as well as interactive maps and other resources.	06/30/2025
3	Email newsletters	06/30/2025
4	Fact sheets, new member orientation materials, brochures, advertisements and event handouts.	06/30/2025

TASK: **090.0148.02** TASK BUDGET: \$781,830

TASK NAME: Media Support for Planning Activities

Carryover
☐ Ongoing
☐ PROJECT MANAGER: Ana Vallianatos





Category	SCAG	Consultant	Consultant TC	Non-Profits/IHL	<u>Total</u>
Salary	116,715	0	0	0	116,715
Benefits	75,906	0	0	0	75,906
Indirect Cost	286,175	0	0	0	286,175
Other	5,000	0	0	0	5,000
Consultant TC	0	0	236,000	0	236,000
In-Kind Commits	62,034	0	0	0	62,034
Total	\$545,830	\$0	\$236,000	\$0	\$781,830
Toll Credits/Not an Expenditure	0	0	27,070	0	27,070

SUMMARY OF PROJECT TASK REVENUES

Fund Source	SCAG	Consultant	Consultant TC	Non-Profits/IHL	<u>Total</u>
FTA 5303	478,796	0	236,000	0	714,796
TDA	5,000	0	0	0	5,000
In-Kind Commits	62,034	0	0	0	62,034
Total	\$545,830	\$0	\$236,000	\$0	\$781,830

PREVIOUS ACCOMPLISHMENTS

Responded to ongoing media requests about topics areas related to SCAG's work as well as specific to SCAG programs; tracked news coverage and media mentioned; proactively pitched media stories and seeded information to news outlets representing SCAG's work and programs of public interest in SCAG's programs.

OBJECTIVES

Provide media support to build awareness of SCAG, its mission, planning activities and critical issues affecting the region to a broad constituency representative of the region's diversity.





Step No	Step Description	Work Type	Start Date	End Date
1	Monitor news mentions of SCAG, archive clips and generate coverage reports.	Staff/Consultant	07/01/2024	06/30/2025
2	Develop media strategy, plans, talking points and proactive crisis materials for SCAG, as well as its programs and initiatives.	Staff/Consultant	07/01/2024	06/30/2025
3	Write, edit and disseminate news releases, media advisories and op-eds, translating as needed, and responding to media inquiries.	Staff/Consultant	07/01/2024	06/30/2025

Product No	Product Description	Completion Date
1	Media log, op-eds, news releases and media advisories intended for print and online media.	06/30/2025



PROGRAM: 095 - Regional Outreach and Public Participation

MANAGER: Sarah Patterson TOTAL BUDGET: \$5,443,522

OBJECTIVE

Provide support for federal and state mandated public outreach for SCAG's planning activities. Engage regional stakeholders in the SCAG planning and programming process through the support, assessment, and enhancement of outreach efforts to local governments, tribal governments, and members of the various stakeholder entities, including academia, business, community, and environmental groups, as well as other interested parties. The SCAG Regional Offices are critical components in these efforts, with SCAG staff assigned to an office in each county in the SCAG region.

PROJECT: Regional Transportation Plan Development Outreach

DEPARTMENT NAME: 433 - Regional Services Dept.

MANAGER: Sarah Patterson TOTAL BUDGET: \$1,265,453

PROJECT DESCRIPTION

Provide support for Federally/and State-mandated Public Outreach and media for SCAG Planning Activities. With emphasis on the implementation of the current Regional Transportation Plan and Sustainable Communities Strategy (RTP/SCS), along with the Development of the next RTP/SCS. The project also provides a framework for SCAG's Internship Program to improve its effectiveness.

TASK: **095.1533.01** TASK BUDGET: \$708,253

TASK NAME: Regional Transportation Plan Outreach

Carryover ☐ Ongoing ☑ PROJECT MANAGER: Sarah Patterson





Category	SCAG	Consultant	Consultant TC	Non-Profits/IHL	<u>Total</u>
Salary	56,100	0	0	0	56,100
Benefits	36,485	0	0	0	36,485
Indirect Cost	137,551	0	0	0	137,551
Travel	4,000	0	0	0	4,000
Other	4,000	0	0	0	4,000
Consultant TC	0	0	440,300	0	440,300
In-Kind Commits	29,817	0	0	0	29,817
Total	\$267,953	\$0	\$440,300	\$0	\$708,253
Toll Credits/Not an Expenditure	0	0	50,503	0	50,503

SUMMARY OF PROJECT TASK REVENUES

Fund Source	SCAG	Consultant	Consultant TC	Non-Profits/IHL	<u>Total</u>
FTA 5303	230,136	0	440,300	0	670,436
TDA	8,000	0	0	0	8,000
In-Kind Commits	29,817	0	0	0	29,817
Total	\$267,953	\$0	\$440,300	\$0	\$708,253

PREVIOUS ACCOMPLISHMENTS

Conducted 15 elected official workshops on the draft RTP in partnership with local government agencies, provided numerous presentations on the draft RTP to stakeholder groups, conducted advance work to support SCAG executives in their public appearances promoting the RTP.

OBJECTIVES

To support the development and implementation of the Regional Transportation Plan, conduct outreach and engagement efforts to local governments, tribal governments, and members of various stakeholder groups, including but not limited to academia, business, community, and environmental organizations. Organize and execute presentations at standing meetings, workshops, public meetings, and public hearings to support and inform these outreach and engagement efforts.





\sim TFD	$\sim \Lambda \Lambda \Pi$	ממי	\cap	$\cap T \cap$
STEP	SAINI) PR		$\mathbf{c} \cdot \mathbf{r} > \mathbf{r}$
	<u> </u>	<i>-</i>	$\circ \circ \circ$	\circ

Step No	Step Description	Work Type	Start Date	End Date
1	Monitor and manage project schedule, deliverables, and development of the agency's Public Participation Plan.	Staff	07/01/2024	06/30/2025
2	Liaise with local and tribal governments and SCAG for general assistance in identifying and preparing local applications for state and federal funding opportunities to implement portions of the the RTP.	Staff/Consultant	07/01/2024	06/30/2025
4	Organize and execute outreach meetings, workshops, public hearings, and other activities to support any amendments to the adopted RTP and future iterations of the RTP.	Staff	07/01/2024	06/30/2025
5	Conduct advance work to support the Executive Director and Planning Director in providing presentations and information on the RTP and how to implement the RTP's projects and programs.	Staff	07/01/2024	06/30/2025

Product No	Product Description	Completion Date
1	Outreach meetings to support and promote effective implementation of the RTP.	06/30/2025

TASK: **095.1533.02** TASK BUDGET: \$557,200

TASK NAME: Regional Planning & Policy Intern Program

Carryover ☐ Ongoing ☐ PROJECT MANAGER: James Ramirez

SUMMARY OF PROJECT TASK EXPENDITURES

Category	SCAG	Consultant	Consultant TC	Non-Profits/IHL	<u>Total</u>
Temp Staff	200,000	0	0	0	200,000
Indirect Cost	333,037	0	0	0	333,037
Other	24,163	0	0	0	24,163
Total	\$557,200	\$0	\$0	\$0	\$557,200





SUMMARY OF PROJECT TASK REVENUES

Fund Source	SCAG	Consultant	Consultant TC	Non-Profits/IHL	<u>Total</u>
TDA	557,200	0	0	0	557,200
Total	\$557,200	\$0	\$0	\$0	\$557,200

PREVIOUS ACCOMPLISHMENTS

Funding 16 interns' hourly rates in FY24. Improved engagement by introducing two new forms in Neogov, the Internship Expectation Form and the Intern Biography Questionnaire. Developed new intern mixer and developed additional intern engagement events. Developed intern programming for the 2024 Spring Intern Mixer. Initiated pre-recruitment for FY25 Intern recruitment, which included collecting intern requests and evaluating intern assignments. Open recruitment for approximately 20 new interns for FY25. Advertise positions at career fairs and online to attract candidates. Continue FY25 intern recruitment steps, including application review, interviews, and onboarding. Conclude assignments for FY24 interns, including exit interviews, to gather feedback to improve the program.

OBJECTIVES

To support an agency-wide Internship Program providing students in various fields of study the opportunity to gain real-world experience while providing policy research, data analyses, and other services to divisions/departments throughout the agency.

Step No	Step Description	Work Type	Start Date	End Date
1	Administer an intern program that includes program goals and objectives, administrative details (e.g. hiring procedures, term and compensation, supervision responsibility, budget), work detail, evaluation procedures, etc. to support SCAG's work plan and strategic goals.	Staff	07/01/2024	06/30/2025
2	Implement year seven of the intern program and continue to identify ways to reduce barriers of entry into the program and increase accessibility in the program to have even more diversity in the intern cohort.	Staff	07/01/2024	06/30/2025

Product No	Product Description	Completion Date
1	Intern cohort stats report	06/30/2025





PROJECT: Regional Outreach and Public Participation

DEPARTMENT NAME: 433 - Regional Services Dept.

MANAGER: Sarah Patterson TOTAL BUDGET: \$4,052,686

PROJECT DESCRIPTION

Engage regional stakeholders in the SCAG Planning and Programming processes through the SCAG main office and regional offices. The Public Outreach efforts include: presentations, workshops, public meetings, and public hearings on major SCAG initiatives throughout the region.

TASK: **095.1633.01** TASK BUDGET: \$4,052,686

TASK NAME: Public Involvement

Carryover ☐ Ongoing ☑ PROJECT MANAGER: Sarah Patterson

SUMMARY OF PROJECT TASK EXPENDITURES

Category	SCAG	Consultant	Consultant TC	Non-Profits/IHL	<u>Total</u>
Salary	867,263	0	0	0	867,263
Benefits	564,027	0	0	0	564,027
Indirect Cost	2,126,452	0	0	0	2,126,452
Travel	20,000	0	0	0	20,000
Other	14,000	0	0	0	14,000
In-Kind Commits	460,944	0	0	0	460,944
Total	\$4,052,686	\$0	\$0	\$0	\$4,052,686

SUMMARY OF PROJECT TASK REVENUES

Fund Source	SCAG	Consultant	Consultant TC	Non-Profits/IHL	<u>Total</u>
FTA 5303	3,557,742	0	0	0	3,557,742
TDA	34,000	0	0	0	34,000
In-Kind Commits	460,944	0	0	0	460,944
Total	\$4,052,686	\$0	\$0	\$0	\$4,052,686



Y 2024 - 2025

PREVIOUS ACCOMPLISHMENTS

Staff Government Affairs Officers operated the Regional Offices in Imperial, Orange, Riverside, San Bernardino, and Ventura counties to complement the outreach efforts being conducted at the Main SCAG Office in Los Angeles. Government Affairs officers tracked meetings attended and outreach conducted. Supporting materials included, presentations, agendas, meeting summaries, powerpoint presentations, briefing memos, fact sheets, monthly written reports, mobile workshop schedules, etc. The Government Affairs Officers also served as the link between SCAG and subregional stakeholders by representing SCAG at meetings throughout the region and facilitating the flow of information between SCAG and member jurisdictions. Stakeholder engagement was conducted between Government Affairs Officers and elected officials and their representatives, community based organizations, business and community leaders, subregional executive directors, city managers and planning leaders, and the general public. SCAG 101 presentations were provided to new members and other interested stakeholders. Government Affairs officers coordinated Regional Council District elections and prepared notices and conducted elections. Engagement efforts also included promotion of funding opportunities and grants through Go Human and REAP as well as hosting various public hearings for REAP program, FTIP and other procedural and programmatic topics.

OBJECTIVES

Engage and increase the number of regional stakeholders in the SCAG planning and programming process through the support and enhancement of outreach efforts to local governments, Tribal Governments, and members of various stakeholder entities, including community, environmental, non-profit, business, and academic groups, as well as other interested parties. Public outreach efforts include presentations, workshops, district elections, information sharing at public meetings, representation, and sponsorship of partner events. Support Policy Committees and coordinate presentations at committee meetings with outside groups. Host public meetings on major SCAG initiatives to solicit feedback. Promote SCAG programs, initiatives, and funding opportunities with local agencies.

Step No	Step Description	Work Type	Start Date	End Date
1	Manage Regional Offices and foster engagement with subregional partners and other diverse stakeholders by sponsoring events, hosting mobile workshops with SCAG leadership, representing SCAG at events, and providing regular updates at public meetings.	Staff	06/30/2024	07/01/2025
2	Conduct and assist in the outreach efforts and public meetings related to major SCAG initiatives and programs, including but not limited to, Regional Transportation Plan/Sustainable Communities Strategy, Sustainability Program, Active Transportation, Housing.	Staff	06/30/2024	07/01/2025
3	Prepare external communications, including creating presentations, briefing memos, agendas, newsletters, weekly reports, and coordinating onboarding and equity resource materials for new members to increase SCAG's visibility and value to its members.	Staff	06/30/2024	07/01/2025
4	Monitor budget, prepare regular progress reports, & provide timely coordinated and accurate support to the Regional Council, Policy Committees and any other ad-hoc committees or working groups. Work with staff and Policy Committee Chairs on an agenda outlook and coordinate special presentations at committee meetings from outside groups.	Staff	06/30/2024	07/01/2025



OWP Report FY 2024 - 2025

Product No	Product Description	Completion Date
1	Tracking log of meetings attended and outreach presentations by Regional Affairs Officers, including supporting documentation, such as agendas, meeting summaries, recordings of presentations, reports etc.	06/30/2025

PROJECT: Tribal Government Engagement

DEPARTMENT NAME: 433 - Regional Services Dept.

MANAGER: Sarah Patterson TOTAL BUDGET: \$125,383

PROJECT DESCRIPTION

To increase substantive engagement and collaboration with tribal governments of the SCAG region. SCAG is required to consult with our local tribal governments and is committed to doing so through our Public Participation Plan and Connect SoCal documents.

TASK: **095.4906.01** TASK BUDGET: \$125,383

TASK NAME: Tribal Government Engagement

Carryover ☐ Ongoing ☑ PROJECT MANAGER: Sarah Patterson

SUMMARY OF PROJECT TASK EXPENDITURES

Category	SCAG	Consultant	Consultant TC	Non-Profits/IHL	<u>Total</u>
Salary	14,110	0	0	0	14,110
Benefits	9,177	0	0	0	9,177
Indirect Cost	34,596	0	0	0	34,596
Consultant	0	60,000	0	0	60,000
In-Kind Commits	7,500	0	0	0	7,500
Total	\$65,383	\$60,000	\$0	\$0	\$125,383





SUMMARY OF PROJECT TASK REVENUES

Fund Source	SCAG	Consultant	Consultant TC	Non-Profits/IHL	<u>Total</u>
FTA 5303	57,883	0	0	0	57,883
TDA	0	60,000	0	0	60,000
In-Kind Commits	7,500	0	0	0	7,500
Total	\$65,383	\$60,000	\$0	\$0	\$125,383

PREVIOUS ACCOMPLISHMENTS

A consultant has completed tribal engagement and provided support for the SCP Call 4 scheduling of 1-1 meetings, developed collateral and materials, and coordinated the release of Call for Projects. Supported SCAG Tribal Members throughout the RTP-SCS outreach and engagement process. Successfully onboarded 2 new members to SCAG Committees while further engaging tribal member staff. SCAG is actively engaging tribal member and their staff to support ongoing efforts to meet the regions climate goals and transportation infrastructure and access needs.

OBJECTIVES

Improve relationships and formal collaboration and consultation with federally-recognized tribal governments within the SCAG region.

Step No	Step Description	Work Type	Start Date	End Date
1	Conduct Tribal Government Engagement	Staff	07/01/2024	06/30/2025
2	Develop and implement the tribal government consultant plan/strategy	Consultant	07/01/2024	06/30/2025

Product No	Product Description	Completion Date
1	Tribal Government Consultation Plan/Strategy	06/30/2025





PROGRAM: 100 - Intelligent Transportation Systems (ITS) and Smart Cities

MANAGER: Philip Law TOTAL BUDGET: \$4,283,601

OBJECTIVE

Under this program, staff will identify and create plans, policies, and tools to support deployment and integration of technologies and Smart Cities strategies, to achieve regional goals including mobility, equity, and sustainability. SCAG will plan for and support ubiquitous regional broadband deployment, access and adoption to provide the necessary infrastructure and supporting policies for Smart Cities Strategies and other transportation planning initiatives and will work towards documenting and disseminating the benefits of these strategies equitably throughout the region. SCAG will continue engaging with regional stakeholders on ITS and ITS related matters, including use and maintenance of the updated Regional ITS Architecture. Additionally, SCAG will maintain the web-accessible Architecture and provide documentation to maximize its usability and ensure on-going maintenance. SCAG will seek to provide training and educational opportunities to stakeholders on ITS related topics in partnership with FHWA/Caltrans as opportunities become available.

PROJECT: Intelligent Transportation Systems Planning

DEPARTMENT NAME: 417 - Mobility Planning and Goods Movement Dept.

MANAGER: Philip Law TOTAL BUDGET: \$238,263

PROJECT DESCRIPTION

The goal of this project is to continue the integration of Intelligent Transportation Systems (ITS) into common architecture via participation with Regional partners in the implementation of its integration and architecture.

TASK: 100.1630.02 TASK BUDGET: \$69,450

TASK NAME: Intelligent Transportation Systems (ITS) Planning

Carryover ☐ Ongoing ☐ PROJECT MANAGER: Javier Silva

SUMMARY OF PROJECT TASK EXPENDITURES

Category	SCAG	Consultant	Consultant TC	Non-Profits/IHL	<u>Total</u>
Salary	14,988	0	0	0	14,988
Benefits	9,748	0	0	0	9,748
Indirect Cost	36,748	0	0	0	36,748
In-Kind Commits	7,966	0	0	0	7,966
Total	\$69,450	\$0	\$0	\$0	\$69,450



SUMMARY OF PROJECT TASK REVENUES

Fund Source	SCAG	Consultant	Consultant TC	Non-Profits/IHL	<u>Total</u>
FHWA PL	61,484	0	0	0	61,484
In-Kind Commits	7,966	0	0	0	7,966
Total	\$69,450	\$0	\$0	\$0	\$69,450

PREVIOUS ACCOMPLISHMENTS

Coordination efforts regarding ITS integration between agencies. Integration of ITS analysis into Connect SoCal. Updates to SCAG's website.

OBJECTIVES

The objective of this task is to plan for transportation technology advancements and assess potential impacts to the transportation system, and to support the effective implementation of technology through the integration of ITS into common architecture, via participation with regional partners in the implementation and maintenance of the Regional ITS architecture.

Step No	Step Description	Work Type	Start Date	End Date
1	Continue maintenance and update of the multi-county Regional ITS Architecture, incorporating revisions to existing projects and any proposed new projects as part of the RTP/SCS development.	Staff	07/01/2024	06/30/2025
2	Continue participation in statewide and county Regional ITS Architecture update efforts.	Staff	07/01/2024	06/30/2025
3	Manage consultant technical studies under the 100.1630 project, including review of deliverables, progress reports and invoices.	Staff	07/01/2024	06/30/2025

Product No	Product Description	Completion Date
1	Technical reports, memoranda, and presentation materials documenting ITS planning activities conducted as part of the metropolitan transportation planning process	06/30/2025

TASK:	100.	1630.04		TASK BUDGET:	\$168,813
TASK NAME:	: Regi	ional ITS Arc	chitecture	Update – Ph 2	
Carryover		Ongoing		PROJECT MANAGER: Javier Silva	ı





Category	SCAG	Consultant	Consultant TC	Non-Profits/IHL	<u>Total</u>
Salary	3,844	0	0	0	3,844
Benefits	2,500	0	0	0	2,500
Indirect Cost	9,425	0	0	0	9,425
Travel	1,000	0	0	0	1,000
Consultant	0	150,000	0	0	150,000
In-Kind Commits	2,044	0	0	0	2,044
Total	\$18,813	\$150,000	\$0	\$0	\$168,813

SUMMARY OF PROJECT TASK REVENUES

Fund Source	SCAG	Consultant	Consultant TC	Non-Profits/IHL	<u>Total</u>
FHWA PL	15,769	0	0	0	15,769
TDA	1,000	150,000	0	0	151,000
In-Kind Commits	2,044	0	0	0	2,044
Total	\$18,813	\$150,000	\$0	\$0	\$168,813

PREVIOUS ACCOMPLISHMENTS

On-going coordination efforts between Consultant and CTCs. Consultant/SCAG currently updating SCAG's ITS database. Integration of ITS language in Connect SoCal 2024

OBJECTIVES

SCAG is federally required to prepare and maintain the Regional ITS Architecture . Additionally, and per the request of county transportation commissions (CTC) SCAG will assist willing CTCs with initiating an update to the county level architecture covering their jurisdictions.

ITS work efforts and analysis will also be incorporated to current and upcoming RTP/SCS plans.



STEPS AND PRODUC	CTS	S
------------------	-----	---

Step No	Step Description	Work Type	Start Date	End Date
1	Solicit stakeholder participation and input on data and needs, including Interstate projects.	Staff/Consultant	07/01/2024	06/30/2025
2	Collect data and update architecture inventory as needed.	Staff/Consultant	07/01/2024	06/30/2025
3	Prepare updated Regional ITS Architectures	Staff/Consultant	09/01/2024	06/30/2025

Product No	Product Description	Completion Date
1	Updated Regional ITS Architecture	06/30/2025

PROJECT: Broadband Program

DEPARTMENT NAME: 417 - Mobility Planning and Goods Movement Dept.

MANAGER: Philip Law TOTAL BUDGET: \$1,295,659

PROJECT DESCRIPTION

The goal of this project is to plan for ubiquitous broadband deployment and access in the SCAG region to facilitate economic prosperity and equitable access to digital services and opportunities and provide the necessary infrastructure and supporting policies for Smart Cities strategies, including emerging transportation technologies and innovations. To do this, SCAG will develop partnerships with public and private providers to seek funding opportunities for broadband deployment, collect and analyze data to assess existing conditions and identify areas of need, and conduct technical studies to understand the impacts of broadband and associated digital access on transportation, land use, the economy, and the environment.

TASK: 100.4901.01 TASK BUDGET: \$814,798

TASK NAME: Broadband Planning

Carryover
☐ Ongoing ☐ PROJECT MANAGER: Roland Ok





Category	SCAG	Consultant	Consultant TC	Non-Profits/IHL	<u>Total</u>
Salary	110,488	0	0	0	110,488
Benefits	71,856	0	0	0	71,856
Indirect Cost	270,906	0	0	0	270,906
Travel	2,500	0	0	0	2,500
Consultant	0	300,000	0	0	300,000
In-Kind Commits	59,048	0	0	0	59,048
Total	\$514,798	\$300,000	\$0	\$0	\$814,798

SUMMARY OF PROJECT TASK REVENUES

Fund Source	SCAG	Consultant	Consultant TC	Non-Profits/IHL	<u>Total</u>
FHWA PL	453,250	0	0	0	453,250
TDA	2,500	100,000	0	0	102,500
In-Kind Commits	59,048	0	0	0	59,048
Cash/Local Other	0	200,000	0	0	200,000
Total	\$514,798	\$300,000	\$0	\$0	\$814,798

PREVIOUS ACCOMPLISHMENTS

Secured \$996,058 LATA Grant from CPUC Awarded \$500,000 from FCC to conduct regionwide ACP Campaign Permit Streamlining project anticipated to be completed by 4/24 GIS/Technical Analysis under Strategic Services is in progress.





OBJECTIVES

The objective of this program is to assist local jurisdictions in bridging the digital divide and incorporate broadband based strategies to support transportation. To achieve this SCAG will work with local jurisdictions to plan for ubiquitous broadband deployment and access in the SCAG region. Work efforts will facilitate economic prosperity and equitable access to digital services and opportunities and provide the necessary infrastructure and supporting policies for Smart Cities strategies, including emerging transportation technologies and innovations. To do this, SCAG will develop partnerships with public and private providers to seek funding opportunities for broadband deployment, collect and analyze data to assess existing conditions and identify areas of need, and conduct technical studies to understand the impacts of broadband and associated digital access on transportation, land use, the economy, and the environment.

Step No	Step Description	Work Type	Start Date	End Date
1	Coordinate and develop partnerships between state and federal agencies, local jurisdictions, ISPs and other stakeholders to align broadband work efforts	Staff/Consultant	07/01/2024	06/30/2025
2	Collect and analyze broadband data, determine opportunity areas, and disseminate information	Staff/Consultant	07/01/2024	06/30/2025
3	Secure broadband funding for our local jurisdictions and stakeholders to deploy broadband infrastructure, digital devices, advance digital equity initiatives, and technical studies	Staff	07/01/2024	06/30/2025
4	Conduct technical and strategic studies, disseminate findings and inform decisionmakers, stakeholders and the public	Staff/Consultant	07/01/2024	06/30/2025
5	Perform other technical analysis to support other SCAG programs (i.e 2028 Connect SoCal Plan, Environmental Justice, Racial Equity, Telework, Smart Cities, ETC	Staff/Consultant	07/01/2024	06/30/2025

Product No	Product Description	Completion Date
1	Agency and stakeholder coordination/assistance, stakeholder meetings, workshops and presentations	06/30/2025
2	Grant applications or other documentation supporting pursuit of funding opportunities for broadband stakeholders	06/30/2025
3	Secure broadband funding for our local jurisdictions and stakeholders to deploy broadband infrastructure, digital devices, advance digital equity initiatives, and technical studies	06/30/2025
4	Technical Studies, memorandum and strategies that support broadband initiatives (accessibility, affordability, literacy)	06/30/2025



TASK: 100.4901.02 TASK BUDGET: \$480,861

TASK NAME: CPUC LATA Last Mile Services

Carryover ✓ Ongoing ☐ PROJECT MANAGER: Roland Ok

SUMMARY OF PROJECT TASK EXPENDITURES

Category	SCAG	Consultant	Consultant TC	Non-Profits/IHL	<u>Total</u>
Salary	11,144	0	0	0	11,144
Benefits	7,248	0	0	0	7,248
Indirect Cost	27,324	0	0	0	27,324
Consultant	0	435,145	0	0	435,145
Total	\$45,716	\$435,145	\$0	\$0	\$480,861

SUMMARY OF PROJECT TASK REVENUES

Fund Source	SCAG	Consultant	Consultant TC	Non-Profits/IHL	<u>Total</u>
State Other	45,716	435,145	0	0	480,861
Total	\$45,716	\$435,145	\$0	\$0	\$480,861

PREVIOUS ACCOMPLISHMENTS

Forecasted deliverables are: Completion of Regional Infrastructure Assessment and completion of Market Assessment Report.

OBJECTIVES

This project provides broadband technical assistance funded by the California Public Utilities Commission (CPUC). The intent of the project is to assess and evaluate regional broadband needs against existing and planned broadband infrastructure, as well as developing 2-3 shovel-ready local projects to expedite the expansion of broadband resources, particularly in disadvantaged communities with demonstration connectivity needs.





CTED			ווחו	\sim T \sim
SIFP	'S AND	PRU	וטוכונ	
<u> </u>	<u> </u>			<u> </u>

Step No	Step Description	Work Type	Start Date	End Date
1	Coordination with local agencies, ISPs, community partners, and stakeholders.	Staff/Consultant	07/01/2023	07/01/2025
2	Collect and assess available data and evaluate to understand regional needs.	Staff/Consultant	07/01/2023	07/01/2025
3	Provide local technical support for broadband expansion.	Staff/Consultant	07/01/2023	07/01/2025
4	Compile all findings, prepare a final report, and develop a sharing strategy.	Staff/Consultant	07/01/2023	07/01/2025

Product No	Product Description	Completion Date
1	Presentations and/or materials from coordination with local agencies, stakeholders, ISPs, and community partners.	07/01/2025
2	Regional needs assessment documentation and findings.	07/01/2025
3	Local technical assistance and materials to support broadband expansion in priority areas.	07/01/2025
4	Final report, presentations, memorandums, and other supportive conclusive documentation.	07/01/2025

PROJECT: Smart Cities & Mobility Innovations

DEPARTMENT NAME: 417 - Mobility Planning and Goods Movement Dept.

MANAGER: Philip Law TOTAL BUDGET: \$2,465,996

PROJECT DESCRIPTION

The objectives of this project are to prepare the SCAG region for future smart city efforts, align with best practices, explore partnerships for grant funding opportunities, and conduct technical studies which evaluate innovative emerging technologies.

TASK: 100.4911.01 TASK BUDGET: \$856,793

TASK NAME: Smart Cities Strategic Plan

Carryover ☑ Ongoing ☐ PROJECT MANAGER: Marisa Laderach





Category	SCAG	Consultant	Consultant TC	Non-Profits/IHL	<u>Total</u>
Salary	115,074	0	0	0	115,074
Benefits	74,839	0	0	0	74,839
Indirect Cost	282,151	0	0	0	282,151
Travel	3,000	0	0	0	3,000
Consultant	0	350,000	0	0	350,000
In-Kind Commits	31,729	0	0	0	31,729
Total	\$506,793	\$350,000	\$0	\$0	\$856,793

SUMMARY OF PROJECT TASK REVENUES

Fund Source	SCAG	Consultant	Consultant TC	Non-Profits/IHL	<u>Total</u>
FHWA PL	244,898	0	0	0	244,898
Federal Other	201,110	309,855	0	0	510,965
TDA	29,056	40,145	0	0	69,201
In-Kind Commits	31,729	0	0	0	31,729
Total	\$506,793	\$350,000	\$0	\$0	\$856,793

PREVIOUS ACCOMPLISHMENTS

FCPP Projects have been completed and data findings have been submitted to MSRC. Final SCAG report for FCPP Projects is underway.



OWP Report FY 2024 - 2025

OBJECTIVES

The objectives of this task are to prepare the SCAG region for future smart city efforts, align with best practices, explore partnerships for grant funding opportunities, and conduct technical studies which evaluate innovative emerging technologies. Program work under this task expands upon efforts completed in FY22 OWP #280-4824.03 (Future Communities Pilot Program, 'FCPP') and focuses on projects, programs, and strategies related to smart cities, curb space, connected/automated vehicles, new mobility innovations, SCS off-model strategies, and tele-commute/tele-health. FY23 work efforts continue to identify and plan for potential pilot demonstrations that build upon and advance the implementation of Connect SoCal, the FCPP, and the ongoing Sustainable Communities Program (SCP) Smart Cities and Mobility Innovations (SCMI) Call for Projects, contained in FY23 OWP #275-4895.

This task includes CRP - Other Federal funding and steps/products are reflecting the multi-year effort.

Step No	Step Description	Work Type	Start Date	End Date
1	Explore partnerships, grant funding opportunities, and collaborative groups to foster smart cities innovation and coordination.	Staff	07/01/2024	06/30/2026
2	Manage any consultant contracts related to the Vision Plan or any applicable research studies.	Staff	07/01/2024	06/30/2026
3	Draft and develop SCAG's Vision Plan for smart cities and emerging technology.	Staff/Consultant	07/01/2024	06/30/2026

Product No	Product Description	Completion Date
1	Materials related to any coordination/assistance, stakeholder meetings, and presentations.	06/30/2026
2	SCAG's Vision Plan and any relevant findings or materials related to the Plan.	06/30/2026

2	30/	AGS VISION Flan and any	relevant	illulings of materials related to the Flan.		06/30/2026
TASK:		100.4911.02		TASK BUDGET:	\$47	76,340
TASK NAME	:	Transportation Use	er Fee -	Planning Groundwork Project Phas	e II	
Carryover		Ongoing	$\overline{\mathbf{V}}$	PROJECT MANAGER: Jaimee Led	erma	an





Category	SCAG	Consultant	Consultant TC	Non-Profits/IHL	<u>Total</u>
Salary	35,286	0	0	0	35,286
Benefits	22,949	0	0	0	22,949
Temp Staff	81,600	0	0	0	81,600
Indirect Cost	207,751	0	0	0	207,751
Consultant	0	110,000	0	0	110,000
In-Kind Commits	18,754	0	0	0	18,754
Total	\$366,340	\$110,000	\$0	\$0	\$476,340

SUMMARY OF PROJECT TASK REVENUES

Fund Source	SCAG	Consultant	Consultant TC	Non-Profits/IHL	<u>Total</u>
FHWA PL	144,754	0	0	0	144,754
Federal Other	179,567	88,530	0	0	268,097
TDA	23,265	21,470	0	0	44,735
In-Kind Commits	18,754	0	0	0	18,754
Total	\$366,340	\$110,000	\$0	\$0	\$476,340

PREVIOUS ACCOMPLISHMENTS

Performed research, development, and demonstration specific to Southern California context. Explored partnerships with automobile manufacturers and technology developers, and local/regional business leaders, including targeted marketing and research specific to the SCAG region. Continue development of strategic action plan and initial demonstration framework. Considered efforts outside the region for their application in the Southern California context.

OBJECTIVES

Continue assessment of low-income travel and impacts of user fee mechanisms specific to Southern California context. Research, development, and engagement to support implementation of user fee mechanisms included in Connect SoCal. Consider efforts outside the region for their application in the Southern California context.

This task includes CRP - Other Federal funding and steps/products are reflecting the multi-year effort.





STE	PS A	חוא	$PR\cap$	ו וחו	CTS
OIL	10/		Γ	טטי	$\mathbf{C} \cdot \mathbf{C}$

Step No	Step Description	Work Type	Start Date	End Date
1	Conduct research and engagement activities on low-income travel in the SCAG region and impacts of user fee mechanisms.	Staff/Consultant	07/01/2024	06/30/2025
2	Identify and track implementation actions associated with the RTP/SCS user fee strategies.	Staff/Consultant	07/01/2024	06/30/2025

Product No	Product Description	Completion Date
1	Technical issue papers, memorandums and/or reports on transportation user fees.	06/30/2025

TASK: 100.4911.03 TASK BUDGET: \$417,188

TASK NAME: SB743 Mitigation Support

Carryover ☐ Ongoing ☐ PROJECT MANAGER: Warren Whiteaker

SUMMARY OF PROJECT TASK EXPENDITURES

Category	SCAG	Consultant	Consultant TC	Non-Profits/IHL	<u>Total</u>
Salary	48,225	0	0	0	48,225
Benefits	31,363	0	0	0	31,363
Indirect Cost	118,242	0	0	0	118,242
Consultant	0	200,000	0	0	200,000
In-Kind Commits	19,358	0	0	0	19,358
Total	\$217,188	\$200,000	\$0	\$0	\$417,188





SUMMARY OF PROJECT TASK REVENUES

Fund Source	SCAG	Consultant	Consultant TC	Non-Profits/IHL	<u>Total</u>
FHWA PL	149,414	0	0	0	149,414
Federal Other	42,861	177,060	0	0	219,921
TDA	5,555	22,940	0	0	28,495
In-Kind Commits	19,358	0	0	0	19,358
Total	\$217,188	\$200,000	\$0	\$0	\$417,188

PREVIOUS ACCOMPLISHMENTS

Explored potential programmatic VMT mitigation approaches and framework and engaged with key regional partners.

OBJECTIVES

This task will explore and identify potential programmatic VMT mitigation approaches and framework in coordination with Caltrans and regional partners, and support best practice approaches to VMT analyses for transportation projects under SB 743.

This task includes CRP - Other Federal funding and steps/products are reflecting the multi-year effort.

STEPS AND PRODUCTS

Step No	Step Description	Work Type	Start Date	End Date
1	Explore and identify potential programmatic VMT mitigation approaches and framework.	Staff/Consultant	07/01/2024	06/30/2026
2	Support development of regional VMT mitigation banking and exchange strategies as may be applicable with key regional partners.	Staff/Consultant	07/01/2024	06/30/2026
3	Provide technical support to VMT analyses approaches under SB 743 and coordinate with key stakeholders.	Staff/Consultant	07/01/2024	06/30/2026

Product No	Product Description	Completion Date
1	Staff reports, technical memoranda, and meeting materials including agendas, presentations, and meeting summaries exploring and identifying potential programmatic VMT mitigation approaches and framework in coordination with Caltrans and regional partners and supporting best practice approaches to VMT analyses for transportation projects under SB 743.	06/30/2026

TASK: 100.4911.04 TASK BUDGET: \$476,443

TASK NAME: Supporting Infrastructure for Zero-Emission Medium and Heavy-Duty Truck Study





Carryover ☑ Ongoing ☐ PROJECT MANAGER: Marisa Laderach

SUMMARY OF PROJECT TASK EXPENDITURES

Category	SCAG	Consultant	Consultant TC	Non-Profits/IHL	<u>Total</u>
Salary	40,944	0	0	0	40,944
Benefits	26,628	0	0	0	26,628
Indirect Cost	100,390	0	0	0	100,390
Consultant	0	300,000	0	0	300,000
In-Kind Commits	8,481	0	0	0	8,481
Total	\$176,443	\$300,000	\$0	\$0	\$476,443

SUMMARY OF PROJECT TASK REVENUES

Fund Source	SCAG	Consultant	Consultant TC	Non-Profits/IHL	<u>Total</u>
FHWA PL	65,455	0	0	0	65,455
Federal Other	90,750	177,060	0	0	267,810
TDA	11,757	22,940	0	0	34,697
State Other	0	100,000	0	0	100,000
In-Kind Commits	8,481	0	0	0	8,481
Total	\$176,443	\$300,000	\$0	\$0	\$476,443

PREVIOUS ACCOMPLISHMENTS

All primary ZETI study tasks completed, including:

- 1. Completed 6 Technical Advisory Committee (TAC) meetings,11 interviews, 5 focus groups and 100+ truck fleet manager surveys.
- 2. Completed travel demand and charging simulation work; all data and technical memos delivered, including maps showing infrastructure deployment over time.
- 3. Completed siting criteria development and delivered a scenario-based evaluation tool for identifying priority locations based on charging demand and siting criteria.
- 4. Site evaluation plans for 10 locations completed using siting criteria.
- 5. Regional Action Plan, Final Report and Local Agency Primer delivered, along with supporting materials.



OWP Report FY 2024 - 2025

OBJECTIVES

The task is to conduct modeling, outreach and policy analysis to determine a regional road map for medium and heavy duty zero emission infrastructure planning. The primary ZETI study will be completed by 6/30/2024, but additional support studies will be completed in FY25 to expand on specific components of the primary ZETI study, such as grid readiness or additional charging/fueling station plans. As additional post-project needs are identified during the primary ZETI study or post-completion, they will be added to this OWP task.

This task includes CRP - Other Federal funding and steps/products are reflecting the multi-year effort.

Step No	Step Description	Work Type	Start Date	End Date
1	Prepare existing conditions report on energy supply	Consultant	07/01/2024	06/30/2025
2	Prepare station conceptual plans	Consultant	07/01/2024	06/30/2025
3	Prepare additional supporting studies, training materials or support documents as needed to support the Regional Action Plan, local agency needs and the regional ZEV fleet transition process.	Staff/Consultant	07/01/2024	06/30/2025

Product No	Product Description	Completion Date
1	Existing Conditions report on energy supply.	06/30/2025
2	Station conceptual plans (final number of plans to be determined).	06/30/2025
3	Additional studies, tools and training materials as needed.	06/30/2025

3	Addit	ional studies, tools an	06/30/2025					
TASK:	1	00.4911.05		TASK BUDGET:	\$13	39,232		
TASK NAME: Express Travel Choices Phase III								
Carryover		Ongoing	[7]	PROJECT MANAGER: Annie Nam				





Category	SCAG	Consultant	Consultant TC	Non-Profits/IHL	<u>Total</u>
Salary	10,493	0	0	0	10,493
Benefits	6,824	0	0	0	6,824
Indirect Cost	25,727	0	0	0	25,727
Consultant	0	96,188	0	0	96,188
Total	\$43,044	\$96,188	\$0	\$0	\$139,232

SUMMARY OF PROJECT TASK REVENUES

Fund Source	SCAG	Consultant	Consultant TC	Non-Profits/IHL	<u>Total</u>
Federal Other	38,106	85,155	0	0	123,261
TDA	4,938	11,033	0	0	15,971
Total	\$43,044	\$96,188	\$0	\$0	\$139,232

PREVIOUS ACCOMPLISHMENTS

Coordinated with regional partners on Regional Express Lane assumptions in RTP/SCS.

OBJECTIVES

To continue to maintain regional express lanes network concept of operations, including coordination with regional and state partners.

This task includes CRP - Other Federal funding and steps/products are reflecting the multi-year effort.

Step No	Step Description	Work Type	Start Date	End Date
1	Manage project and consultant work activities.	Staff/Consultant	07/01/2024	06/30/2025
2	Coordinate meetings with regional and state partners.	Staff/Consultant	07/01/2024	06/30/2025



OWP Report FY 2024 - 2025

Product No	Product Description	Completion Date
1	Staff reports, technical memoranda, and meeting materials including agendas, presentations, and meeting summaries addressing updates to the Regional Express Lanes Concept of Operations, as needed, and associated research to facilitate the buildout of the planned express lane system and conduct related managed lanes and value pricing research.	06/30/2025

TASK: 100.4911.06 TASK BUDGET: \$100,000

TASK NAME: Innovative Clean Transit Regional Assessment

Carryover

Ongoing PROJECT MANAGER: Priscilla Freduah-Agyemang

SUMMARY OF PROJECT TASK EXPENDITURES

Category	SCAG	Consultant	Consultant TC	Non-Profits/IHL	<u>Total</u>
Consultant	0	100,000	0	0	100,000
Total	\$0	\$100,000	\$0	\$0	\$100,000

SUMMARY OF PROJECT TASK REVENUES

Fund Source	SCAG	Consultant	Consultant TC	Non-Profits/IHL	<u>Total</u>
Federal Other	0	88,530	0	0	88,530
TDA	0	11,470	0	0	11,470
Total	\$0	\$100,000	\$0	\$0	\$100,000

PREVIOUS ACCOMPLISHMENTS

This is a new task in FY25

OBJECTIVES

Assess SCAG regional readiness for zero emission fleet conversion. Identify best practices, assess existing conditions of zero emissions deployments, develop implementation action plan. Note: Starting January 1, 2029, all new bus purchases must be zero-emission buses. *Supports federally required Transit Asset Management (TAM) target setting and zero emission deployments under the Infrastructure and Investments Act (IIJA). Would inform target setting.

This task includes CRP - Other Federal funding and steps/products are reflecting the multi-year effort.



STEDS AND DRODUCTS

2

3

OWP Report FY 2024 - 2025

10/01/2024

02/01/2025

02/01/2025

06/30/2025

STEPS AND PRODUCTS					
Step No	Step Description	Work Type	Start Date	End Date	
1	Identify best practices.	Consultant	07/01/2024	12/31/2024	

Consultant

Consultant

Product No	Product Description	Completion Date
1	Best practices and existing conditions report.	02/01/2025
2	Implementation action plan and final report.	06/30/2025

PROJECT: SCAG Digital Equity Program

Develop implementation action plan.

DEPARTMENT NAME: 417 - Mobility Planning and Goods Movement Dept.

Assess existing conditions of zero emissions deployments.

MANAGER: Philip Law TOTAL BUDGET: \$283,683

PROJECT DESCRIPTION

This project would allow SCAG to promote the FCC's Affordable Connectivity Program (ACP). This program offers a \$30 monthly subsidy for qualified households experiencing underconnectivity to access affordable internet services. The ACP campaign by SCAG is an integral component of the "Go Human Evolution" project. This project not only builds upon Go Human's effective community engagement tactics in active transportation and mobility justice but also expands its scope to encompass various sectors such as housing, broadband, and more.

TASK: TASK NAME		00.4937.01 CAG Digital Equ	ity Prog		\$265,628
Carryover	$\overline{\mathbf{A}}$	Ongoing		PROJECT MANAGER: Javier Silva	





Category	SCAG	Consultant	Consultant TC	Non-Profits/IHL	<u>Total</u>
Salary	9,148	0	0	0	9,148
Benefits	5,950	0	0	0	5,950
Indirect Cost	22,430	0	0	0	22,430
Travel	600	0	0	0	600
Other	2,500	0	0	0	2,500
Consultant	0	225,000	0	0	225,000
Total	\$40,628	\$225,000	\$0	\$0	\$265,628

SUMMARY OF PROJECT TASK REVENUES

Fund Source	SCAG	Consultant	Consultant TC	Non-Profits/IHL	<u>Total</u>
Federal Other	40,628	225,000	0	0	265,628
Total	\$40,628	\$225,000	\$0	\$0	\$265,628

PREVIOUS ACCOMPLISHMENTS

SCAG staff produced and shared an ACP toolkit with out stakeholders.

OBJECTIVES

This project would allow SCAG to promote the FCC's Affordable Connectivity Program (ACP). This program offers a \$30 monthly subsidy for qualified households experiencing underconnectivity to access affordable internet services. The ACP campaign by SCAG is an integral component of the "Go Human Evolution" project. This project not only builds upon Go Human's effective community engagement tactics in active transportation and mobility justice but also expands its scope to encompass various sectors such as housing, broadband, and more.





\sim TFD	$\sim \Lambda \Lambda \Pi$	ממי	\cap	$\cap T \cap$
STEP	SAINI) PR		$\mathbf{c} \cdot \mathbf{r} > \mathbf{r}$
	<u> </u>	<i>-</i>	$\circ \circ \circ$	\circ

Step No	Step Description	Work Type	Start Date	End Date
1	Coordination with local agencies, ISPs, community partners, and stakeholders.	Staff/Consultant	07/01/2023	06/14/2025
2	Collect and assess available data and evaluate to understand regional needs.	Staff/Consultant	07/01/2023	06/14/2025
3	Conduct ACP Outreach Campaign (Digital Navigators/Media Purchase).	Staff/Consultant	07/01/2023	06/14/2025
4	Compile all findings, prepare a final report, and develop a sharing strategy, and report to FCC	Staff/Consultant	07/01/2023	06/14/2025

Product No	Product Description	Completion Date
1	Working groups, presentations and/or materials from coordination with local agencies, stakeholders, ISPs, and community partners.	06/14/2025
2	Regional needs assessment, methodology, digital equity tool kit and action plan.	06/14/2025
3	Conduct ACP Outreach Campaign (Digital Navigators/Media Purchase).	06/14/2025
4	Final report, presentations, memorandums, and other supportive conclusive documentation.	06/14/2025

TASK: 100.4937.02 TASK BUDGET: \$18,055

TASK NAME: SCAG Digital Equity Program (Management and Administrative)

Carryover
☐ PROJECT MANAGER: Javier Silva

SUMMARY OF PROJECT TASK EXPENDITURES

Category	SCAG	Consultant	Consultant TC	Non-Profits/IHL	<u>Total</u>
Other	18,055	0	0	0	18,055
Total	\$18,055	\$0	\$0	\$0	\$18,055

SUMMARY OF PROJECT TASK REVENUES

Fund Source	SCAG	Consultant	Consultant TC	Non-Profits/IHL	<u>Total</u>
Federal Other	18,055	0	0	0	18,055
Total	\$18,055	\$0	\$0	\$0	\$18,055



PREVIOUS ACCOMPLISHMENTS

SCAG staff produced and shared an ACP toolkit with out stakeholders.

OBJECTIVES

This project would allow SCAG to promote the FCC's Affordable Connectivity Program (ACP). This program offers a \$30 monthly subsidy for qualified households experiencing underconnectivity to access affordable internet services. The ACP campaign by SCAG is an integral component of the "Go Human Evolution" project. This project not only builds upon Go Human's effective community engagement tactics in active transportation and mobility justice but also expands its scope to encompass various sectors such as housing, broadband, and more.

This task is for costs incurred in support of grant administration.

Step No	Step Description	Work Type	Start Date	End Date
1	Review administrative items.	Staff	07/01/2023	06/14/2025

Product No	Product Description	Completion Date
1	Submitted administrative items.	06/14/2025





PROGRAM: 115 - Clean Technology Program

MANAGER: Philip Law TOTAL BUDGET: \$439,885

OBJECTIVE

Through the Clean Technology Program, SCAG will work towards the Connect So Cal long term vision of a zero-emission transportation system, using cleaner mobility options where zero emission options are not feasible. SCAG will identify and create plans, policies, and tools to support demonstration, deployment and integration of clean mobility strategies consistent with regional goals including equity and sustainability; to continue engaging with regional stakeholders on clean mobility related matters, develop planning tools, provide technical assistance, and prepare the region for funding opportunities to support this objective; and to develop and convey Clean Mobility strategies in the Connect SoCal update and support modeling efforts on clean mobility assumptions and analysis.

PROJECT: Clean Technology Program

DEPARTMENT NAME: 417 - Mobility Planning and Goods Movement Dept.

MANAGER: Philip Law TOTAL BUDGET: \$439,885

PROJECT DESCRIPTION

The project is to implement commitments from Connect SoCal; and prepare next plan to include progress and updated vision. Complete work to update off-model strategies. Continued outreach and incorporation of Electric Vehicle Charging Station Study (EVCSS) results into RTP/SCS planning.

TASK: 115.4912.01 TASK BUDGET: \$425.905

TASK NAME: Clean Technology Program

Carryover

Ongoing

PROJECT MANAGER: Marisa Laderach

Category	SCAG	Consultant	Consultant TC	Non-Profits/IHL	<u>Total</u>
Salary	91,914	0	0	0	91,914
Benefits	59,776	0	0	0	59,776
Indirect Cost	225,363	0	0	0	225,363
In-Kind Commits	48,852	0	0	0	48,852
Total	\$425,905	\$0	\$0	\$0	\$425,905



SUMMARY OF PROJECT TASK REVENUES

Fund Source	SCAG	Consultant	Consultant TC	Non-Profits/IHL	<u>Total</u>
FHWA PL	377,053	0	0	0	377,053
In-Kind Commits	48,852	0	0	0	48,852
Total	\$425,905	\$0	\$0	\$0	\$425,905

PREVIOUS ACCOMPLISHMENTS

Hosted two successful listening sessions and developing the associated content for each. Preparations nearly complete for the third listening session.

OBJECTIVES

This task is to implement commitments from Connect SoCal and prepare for the next plan update to include progress and updated vision. This includes completing work to update electric vehicle (EV) off-model strategies, and continued outreach and incorporation of Electric Vehicle Charging Station Study (EVCSS) results into Connect SoCal development. Creation of a Clean Technology compendium in support of Connect SoCal 2024 is also a part of this task.

Step No	Step Description	Work Type	Start Date	End Date
1	Outreach and Technical Assistance with Stakeholders	Staff	07/01/2024	06/30/2025
2	Execute Connect So Cal Strategies	Staff	07/01/2024	06/30/2025

Product No	Product Description	Completion Date
1	Outreach presentations	06/30/2025

TASK:	,	115.4912.03		TASK BUDGET:	\$13,980
TASK NAME:	: /	Al-Based Mobility	Monitori	ing System and Analytics Demonstr	ation Pilot
Carryover	V	Ongoing		PROJECT MANAGER: Marisa Lad	erach





Category	SCAG	Consultant	Consultant TC	Non-Profits/IHL	<u>Total</u>
Salary	3,408	0	0	0	3,408
Benefits	2,217	0	0	0	2,217
Indirect Cost	8,355	0	0	0	8,355
Total	\$13,980	\$0	\$0	\$0	\$13,980

SUMMARY OF PROJECT TASK REVENUES

Fund Source	SCAG	Consultant	Consultant TC	Non-Profits/IHL	<u>Total</u>
Federal Other	13,980	0	0	0	13,980
Total	\$13,980	\$0	\$0	\$0	\$13,980

PREVIOUS ACCOMPLISHMENTS

Developed the programming for two outreach engagement sessions and led these sessions with stakeholders. Additionally SCAG distributed the associated materials and notifications via existing and new communication channels.

OBJECTIVES

Development, evaluation, and deployment of emerging and future connected and autonomous vehicle technologies. Support University of California-Irvine on the AI-Based Mobility Monitoring System and Analytics Demonstration Pilot. Conduct listening sessions, disseminate outreach materials, and coordinate through the Clean Cities Coalition. This task is fully funded with other federal funds.

Step No	Step Description	Work Type	Start Date	End Date
1	Conduct listening session	Staff	07/01/2024	12/01/2024

Product No	Product Description	Completion Date
1	Listening session powerpoint and notes	12/31/2024
2	Outreach materials on key project details and findings.	12/31/2024





PROGRAM: 120 - OWP Development and Administration

MANAGER: Kana Sato-Nguyen TOTAL BUDGET: \$1,310,058

OBJECTIVE

Develop, administer, and monitor the Overall Work Program (OWP). The OWP is a required function of SCAG as the Metropolitan Planning Organization (MPO) for this region and provides a detailed description of the planning activities that will be completed by the MPO and its partners in the fiscal year.

PROJECT: OWP Development & Administration

DEPARTMENT NAME: 216 - Budget & Grants Dept.

MANAGER: Kana Sato-Nguyen TOTAL BUDGET: \$1,310,058

PROJECT DESCRIPTION

Development and administration of the Overall Work Program (OWP) is a required function of SCAG as the Metropolitan Planning Organization (MPO). The OWP is intended to provide a comprehensive overview of SCAG's transportation planning activities for the fiscal year.

TASK: 120.0175.01 TASK BUDGET: \$1,310,058

TASK NAME: **OWP Development & Administration**

Carryover ☐ Ongoing ☐ PROJECT MANAGER: Kana Sato-Nguyen

Category	SCAG	Consultant	Consultant TC	Non-Profits/IHL	<u>Total</u>
Salary	281,198	0	0	0	281,198
Benefits	182,878	0	0	0	182,878
Indirect Cost	689,471	0	0	0	689,471
Other	7,056	0	0	0	7,056
In-Kind Commits	149,455	0	0	0	149,455
Total	\$1,310,058	\$0	\$0	\$0	\$1,310,058





SUMMARY OF PROJECT TASK REVENUES

Fund Source	SCAG	Consultant	Consultant TC	Non-Profits/IHL	<u>Total</u>
FTA 5303	1,153,577	0	0	0	1,153,577
TDA	7,026	0	0	0	7,026
In-Kind Commits	149,455	0	0	0	149,455
Total	\$1,310,058	\$0	\$0	\$0	\$1,310,058

PREVIOUS ACCOMPLISHMENTS

Submitted final work products for FY 2023-24 OWP. Completed the administration of the FY 2023-24 OWP, including two budget amendments. Completed four quarterly progress reports for FY 2022-23 (Q4) & 2023-24 (Q1-Q3). Completed the development of the FY 2024-25 OWP.

OBJECTIVES

Develop and manage the annual Overall Work Program (OWP) including monitoring project performance; reporting on progress; and preparing budget amendments as required.

Step No	Step Description	Work Type	Start Date	End Date
1	Develop and submit OWP Amendments as needed.	Staff	07/01/2024	06/30/2025
2	Develop and submit OWP Quarterly Progress Reports to Caltrans.	Staff	07/01/2024	04/30/2025
3	Develop and submit the Draft and Final OWP to Caltrans, FHWA and FTA.	Staff	07/01/2024	05/31/2025
4	Attend Annual OWP Development and Coordination Meeting.	Staff	07/01/2024	01/31/2025
5	Collect and submit final OWP work products and year-end package to Caltrans.	Staff	07/01/2024	08/31/2024

Product No	Product Description	Completion Date
1	FY 2024-25 OWP Quarterly Progress Reports	04/30/2025
2	FY 2024-25 OWP Amendments	06/30/2025
3	FY 2025-26 Draft OWP Budget	03/01/2025
4	FY 2025-26 Final OWP Budget	05/15/2025
5	FY 2023-24 Final OWP Work Products and Year-End Pakcage	08/31/2024





PROGRAM: 130 - Goods Movement

MANAGER: Philip Law TOTAL BUDGET: \$5,678,457

OBJECTIVE

This work program focuses on integrating freight related transportation initiatives into the regional transportation planning process, including efforts to refine and support the implementation of the Comprehensive Regional Goods Movement Plan and Implementation Strategy. This includes but is not limited to a systems level plan for inland port strategies, along with strategic operational approaches to address increasing supply chain volatility and to prepare for major events. Under this program, SCAG will plan and advocate for funding, policies, and programs to optimize the intermodal goods movement network through increases in economic efficiency, congestion mitigation, safety and air quality improvements, mitigation of community impacts, and enhancements to system security.

PROJECT: Goods Movement

DEPARTMENT NAME: 417 - Mobility Planning and Goods Movement Dept.

MANAGER: Philip Law TOTAL BUDGET: \$5,678,457

PROJECT DESCRIPTION

SCAG's Good Movement Program works to integrate the movement of freight into the regional transportation planning process. SCAG focuses on continuing efforts to refine and support the implementation of a comprehensive regional goods movement plan and strategy. This strategy intends to enhance performance of goods movement proposals set forth in the RTP/SCS through the application of new technologies, development of regional rail strategies, identification of environmental mitigation strategies, considerations between land use and freight movement, and establishment of potential mechanisms for improved regional mobility.

TASK: 130.0162.02 TASK BUDGET: \$100.167

TASK NAME: Regional Partner Agency Collaboration

Carryover ☐ Ongoing ☑ PROJECT MANAGER: Scott Strelecki

Category	SCAG	Consultant	Consultant TC	Non-Profits/IHL	<u>Total</u>
Salary	21,617	0	0	0	21,617
Benefits	14,059	0	0	0	14,059
Indirect Cost	53,001	0	0	0	53,001
In-Kind Commits	11,490	0	0	0	11,490
Total	\$100,167	\$0	\$0	\$0	\$100,167



OWP Report FY 2024 - 2025

SUMMARY OF PROJECT TASK REVENUES

Fund Source	SCAG	Consultant	Consultant TC	Non-Profits/IHL	<u>Total</u>
FHWA PL	88,677	0	0	0	88,677
In-Kind Commits	11,490	0	0	0	11,490
Total	\$100,167	\$0	\$0	\$0	\$100,167

PREVIOUS ACCOMPLISHMENTS

SCAG staff have coordinated with numerous public, private and community stakeholders regarding key goods movement sustainability challenges and opportunities to inform comprehensive planning efforts.

OBJECTIVES

To fulfill the obligations of MOU signed by regional, state, and federal agencies, through the Southern California National Freight Gateway Collaboration, to advance Southern California's role as a national leader and support the identified regional goods movement system.

Step No	Step Description	Work Type	Start Date	End Date
1	Develop a database of key freight stakeholders and organize agenda materials for listening sessions, summits, working groups, and other engagement sessions.	Staff	07/01/2024	06/30/2025
2	Develop collateral material including fact sheets, one- pagers, talking points, research, reports, story maps, among others.	Staff	07/01/2024	06/30/2025

Product No	Product Description	Completion Date
1	Complete stakeholder working sessions, symposiums, listening sessions, and draft/final technical memos/reports, and collateral material.	06/30/2025

TASK:	130.0162.18 Goods Movement I	Planning		\$1,134,892
TAOK NAME.	oods Movement	laming		
Carryover	Ongoing	$\overline{\mathbf{Q}}$	PROJECT MANAGER: Scott Strele	ecki





Category	SCAG	Consultant	Consultant TC	Non-Profits/IHL	<u>Total</u>
Salary	230,891	0	0	0	230,891
Benefits	150,161	0	0	0	150,161
Indirect Cost	566,123	0	0	0	566,123
Travel	5,000	0	0	0	5,000
Other	60,000	0	0	0	60,000
In-Kind Commits	122,717	0	0	0	122,717
Total	\$1,134,892	\$0	\$0	\$0	\$1,134,892

SUMMARY OF PROJECT TASK REVENUES

Fund Source	SCAG	Consultant	Consultant TC	Non-Profits/IHL	<u>Total</u>
FHWA PL	947,175	0	0	0	947,175
TDA	65,000	0	0	0	65,000
In-Kind Commits	122,717	0	0	0	122,717
Total	\$1,134,892	\$0	\$0	\$0	\$1,134,892

PREVIOUS ACCOMPLISHMENTS

SCAG has completed 2024 Connect SoCal, including the Goods Movement Technical Report.

OBJECTIVES

Facilitate implementation of goods movement recommendations in 2024 Connect SoCal. Work with stakeholders on federal surface transportation re-authorization effort related to technical input and analyses associated with goods movement.





\sim τ r	$\sim \wedge \sim$	ם חו	DC	$\cap \top \cap$
STEP	'S AN	11) P	ĸO	~ 1.5
	O / 11			\circ . \circ

Step No	Step Description	Work Type	Start Date	End Date
1	Develop and perform technical analysis across goods movement systems, infrastructure and facilities supporting planning and modeling needs.	Staff	07/01/2024	06/30/2025
2	Develop recommendations, implementation strategies, and key initiatives to inform policy decisions and position the region for funding opportunities.	Staff	07/01/2024	06/30/2025

Product No	Product Description	Completion Date
1	Complete technical memos, fact sheets, stakeholder lists, listening sessions/surveys/workshops.	06/30/2025
2	Complete reports and supporting documents, databases, product tools, finalized fact sheets.	06/30/2025

TASK: 130.0162.19 TASK BUDGET: \$54,858

TASK NAME: Curb Management & Integrated Strategies to Catalyze Market Adoption of EVs

Carryover
☐ PROJECT MANAGER: Ryan Laws

SUMMARY OF PROJECT TASK EXPENDITURES

Category	SCAG	Consultant	Consultant TC	Non-Profits/IHL	<u>Total</u>
Salary	13,373	0	0	0	13,373
Benefits	8,697	0	0	0	8,697
Indirect Cost	32,788	0	0	0	32,788
Total	\$54,858	\$0	\$0	\$0	\$54,858

SUMMARY OF PROJECT TASK REVENUES

Fund Source	SCAG	Consultant	Consultant TC	Non-Profits/IHL	<u>Total</u>
Federal Other	54,858	0	0	0	54,858
Total	\$54,858	\$0	\$0	\$0	\$54,858



PREVIOUS ACCOMPLISHMENTS

SCAG has participated in coordination meetings, presented to project partner on related SCAG studies, provided input on project survey design, conducted outreach to community and private business stakeholders, and provided resources from prior studies and work to inform project approach and analysis.

OBJECTIVES

SCAG staff will participate as a member of the project's core team, research team, and the equity and communications team. SCAG will serve as an advisor to the study, leveraging resources and findings from complimentary SCAG-led projects. SCAG will support equity goals aligned with the overarching goal to advance equity in the region and engage public interest, disadvantaged and environmental justice advocates, and community-based organizations to participate in equity and communications committee throughout the project.

*This task is fully funded with other federal funds.

Step No	Step Description	Work Type	Start Date	End Date
1	Participate in monthly/quarterly meetings with project partners as a member of the project's core team, research team, and the equity and communications team.	Staff	01/20/2022	10/31/2024
2	Serve as an advisor to the study, leveraging resources and findings from complimentary SCAG-led projects, including the Last Mile Freight Program, Last Mile Freight Delivery Study, and Curb Space Management Study.	Staff	06/01/2022	10/31/2024
3	Engage public interest, disadvantaged and environmental justice advocates, and community-based organizations to participate in equity and communications subcommittee throughout the project.	Staff	09/01/2022	10/31/2024
4	Disseminate project findings and learnings at conferences and events through the Southern California Clean Cities Coalition.	Staff	07/01/2023	10/31/2024

Product No	Product Description	Completion Date
1	Project team presentation(s) of project findings and pedagogy.	10/31/2024
2	Technical issue papers, memorandums, and/or reports highlighting stakeholder engagement and data analysis.	10/31/2024

	engageme	ent and data ar	iaiysis.			
TASK:	130.0	162.20		TASK BU	IDGET: \$2	,594,100
TASK NAME	TASK NAME: Comprehensive Sustainable Freight Plan					
Carryover		Ongoing		PROJECT MANAGER: S	Scott Strelecki	





Category	SCAG	Consultant	Consultant TC	Non-Profits/IHL	<u>Total</u>
Salary	139,079	0	0	0	139,079
Benefits	90,451	0	0	0	90,451
Indirect Cost	341,010	0	0	0	341,010
Consultant	0	2,023,560	0	0	2,023,560
Total	\$570,540	\$2,023,560	\$0	\$0	\$2,594,100

SUMMARY OF PROJECT TASK REVENUES

Fund Source	SCAG	Consultant	Consultant TC	Non-Profits/IHL	<u>Total</u>
Federal Other	505,098	1,791,458	0	0	2,296,556
TDA	65,442	232,102	0	0	297,544
Total	\$570,540	\$2,023,560	\$0	\$0	\$2,594,100

PREVIOUS ACCOMPLISHMENTS

This is a new task in FY25.

OBJECTIVES

SCAG will be performing a holistic freight analysis through the development and completion of the Comprehensive Sustainable Freight Plan and Implementation Strategy.

This task includes CRP - Other Federal funding and steps/products are reflecting the multi-year effort.

Step No	Step Description	Work Type	Start Date	End Date
1	Develop and perform technical analysis across goods movement systems, infrastructure and facilities supporting planning and modeling needs.	Staff/Consultant	07/01/2024	06/30/2027
2	Develop recommendations, implementation strategies, and key initiatives to inform policy decisions and position the region for funding opportunities.	Staff/Consultant	07/01/2024	09/30/2026





Product No	Product Description	Completion Date
1	Complete technical memos, fact sheet, meeting notes, documented methods, stakeholder lists, listening sessions/surveys/workshops, presentation materials, planning and modeling team development, integration, testing, and completion.	09/30/2026
2	Complete draft and final report and supporting appendices, databases, product tools, finalized fact sheet, presentation materials.	06/30/2027

TASK: 130.0162.21 TASK BUDGET: \$1,229,660

TASK NAME: Last Mile Freight Program Phase 2

Carryover

Ongoing

PROJECT MANAGER: Scott Strelecki

SUMMARY OF PROJECT TASK EXPENDITURES

Category	SCAG	Consultant	Consultant TC	Non-Profits/IHL	<u>Total</u>
Salary	24,401	0	0	0	24,401
Benefits	15,869	0	0	0	15,869
Indirect Cost	59,829	0	0	0	59,829
Consultant	0	1,129,561	0	0	1,129,561
Total	\$100,099	\$1,129,561	\$0	\$0	\$1,229,660

SUMMARY OF PROJECT TASK REVENUES

Fund Source	SCAG	Consultant	Consultant TC	Non-Profits/IHL	<u>Total</u>
Federal Other	88,618	1,000,000	0	0	1,088,618
TDA	11,481	129,561	0	0	141,042
Total	\$100,099	\$1,129,561	\$0	\$0	\$1,229,660

PREVIOUS ACCOMPLISHMENTS

This is a new task in FY25.



OBJECTIVES

SCAG will be leveraging work from the Last Mile Freight Program Phase 1 to perform further operational analysis for near-zero and zero-emission technologies for medium- and heavy-duty trucks.

This task includes CRP - Other Federal funding and steps/products are reflecting the multi-year effort.

STEPS AND PRODUCTS

Step No	Step Description	Work Type	Start Date	End Date
1	Develop solicitation approach and process, MOU process/template and initiate.	Staff/Consultant	07/01/2024	06/30/2027
2	Determine projects to move forward with and negotiate and complete MOUs.	Staff/Consultant	07/01/2024	06/30/2025
3	Complete project implementation and final reporting.	Staff/Consultant	07/01/2024	06/30/2026

Product No	Product Description	Completion Date
1	Complete program fact sheet, solicitation process and materials .	06/30/2025
2	Select projects and completed MOUs .	06/30/2026
3	Complete final reporting and comprehensive program report .	06/30/2027

TASK: 130.0162.22 TASK BUDGET: \$564,780

TASK NAME: Alternative Technology Assessment for Freight

Carryover

Ongoing

PROJECT MANAGER: Scott Strelecki

Category	SCAG	Consultant	Consultant TC	Non-Profits/IHL	<u>Total</u>
Consultant	0	564,780	0	0	564,780
Total	\$0	\$564,780	\$0	\$0	\$564,780





SUMMARY OF PROJECT TASK REVENUES

Fund Source	SCAG	Consultant	Consultant TC	Non-Profits/IHL	<u>Total</u>
Federal Other	0	500,000	0	0	500,000
TDA	0	64,780	0	0	64,780
Total	\$0	\$564,780	\$0	\$0	\$564,780

PREVIOUS ACCOMPLISHMENTS

This is a new task in FY25.

OBJECTIVES

SCAG will be performing a technology assessment for innovative freight technologies including and not limited to hyperloop, inland ports, drone deliveries, among others.

This task includes CRP - Other Federal funding and steps/products are reflecting the multi-year effort.

Step No	Step Description	Work Type	Start Date	End Date
1	Develop and perform technical analysis across goods movement systems, infrastructure and facilities supporting alternative technology assessment.	Consultant	07/01/2024	06/30/2026
2	Develop recommendations and key initiatives to inform policy decisions, including identification of new innovative projects for further consideration within Connect SoCal.	Consultant	07/01/2024	06/30/2026

Product No	Product Description	Completion Date
1	Complete technical memos, fact sheet, meeting notes, documented methods, stakeholder lists, listening sessions/surveys/workshops, presentation materials, conceptual project development.	03/31/2026
2	Complete draft and final assessment report, supporting documentation, data/information finalized fact sheet, presentation materials .	06/30/2026



PROGRAM: 140 - Transit and Rail Planning

MANAGER: Philip Law TOTAL BUDGET: \$1,242,539

OBJECTIVE

SCAG supports and engages transit and rail operations in corridor and regional planning efforts and in further refining the transit and rail strategies for inclusion in future updates to Connect SoCal. In FY24-25, SCAG will continue to implement FTA requirements for performance-based planning and coordinate with transit operators to address transit safety and transit asset management (TAM). SCAG will continue to assess and monitor regional transit system performance and work with transit operators through the Regional Transit Technical Advisory Committee to ensure stakeholder input and participation in the metropolitan transportation planning process, consistent with the SCAG MOUs with the transit operators.

PROJECT: Transit and Rail Planning

DEPARTMENT NAME: 417 - Mobility Planning and Goods Movement Dept.

MANAGER: Philip Law TOTAL BUDGET: \$1,242,539

PROJECT DESCRIPTION

Conduct planning to support the development of the transit and rail element of the Regional Transportation Plan/Sustainable Communities Strategy (RTP/SCS).

Support regional transit operators in the planning process pursuant to the FTA's Metropolitan Transportation Planning Requirements and the SCAG MOU with transit operators. Address new requirements as they relate to transit safety and asset management/state of good repair.

Provide support and analysis for the region's passenger rail planning efforts, including participation in the LOSSAN Board and TAC, the Metrolink Board and TAC, CA High Speed Rail and other related planning activities.

TASK: 140.0121.01 TASK BUDGET: \$597,012

TASK NAME: Transit Planning

Carryover
Ongoing PROJECT MANAGER: Priscilla Freduah-Agyemang





Category	SCAG	Consultant	Consultant TC	Non-Profits/IHL	<u>Total</u>
Salary	127,761	0	0	0	127,761
Benefits	83,090	0	0	0	83,090
Indirect Cost	313,257	0	0	0	313,257
Travel	5,000	0	0	0	5,000
In-Kind Commits	67,904	0	0	0	67,904
Total	\$597,012	\$0	\$0	\$0	\$597,012

SUMMARY OF PROJECT TASK REVENUES

Fund Source	SCAG	Consultant	Consultant TC	Non-Profits/IHL	<u>Total</u>
FTA 5303	524,108	0	0	0	524,108
TDA	5,000	0	0	0	5,000
In-Kind Commits	67,904	0	0	0	67,904
Total	\$597,012	\$0	\$0	\$0	\$597,012

PREVIOUS ACCOMPLISHMENTS

Adopted final Connect SoCal 2024 - Mobility Technical Report, including transit/rail component, incorporating performance measures into existing conditions analyses. Convened Regional Transit Technical Advisory Committee and coordinated with stakeholders re: regional efforts (complying with federal/state regulations, plan updates, review of implementation projects, etc.). Provided technical memoranda and support to the Regional Transit Technical Advisory Committee. Participated in regional, state, and federal transit studies and forums.

OBJECTIVES

Support regional transit operators in the planning process pursuant to the FTA's Metropolitan Transportation Planning requirements and the SCAG MOU with transit operators. Monitor FTA guidance and rule-making, and coordinate with transit operators to address performance management requirements for transit asset management and safety, as they relate to metropolitan transportation planning. Provide technical memoranda and support to the Regional Transit Technical Advisory Committee. Assess and evaluate transit service to promote cost effectiveness. Provide environmental document review and analysis. Participate in regional, state, and federal transit studies and forums. Incorporate performance measures into existing conditions analyses.





SI	EP:	S Ar	ו טוי	PRC	טטט	CIS

Step No	Step Description	Work Type	Start Date	End Date
1	Convene Regional Transit Technical Advisory Committee (RTTAC) meetings.	Staff	07/01/2024	06/30/2025
2	Develop technical reports, memoranda, and presentation materials, documenting transit planning activities conducted as part of the metropolitan transportation planning process, including the RTP/SCS.	Staff	07/01/2024	06/30/2025
3	Establish, update, and report on progress in meeting required performance targets for transit asset management and transit safety, in accordance with federal rulemaking.	Staff	07/01/2024	06/30/2025
4	Manage consultant technical studies, including review of deliverables, progress reports and invoices.	Staff	07/01/2024	06/30/2025

Product No	Product Description	Completion Date
1	RTTAC meeting agendas and materials	06/30/2025
2	Technical reports, memoranda, and presentation materials documenting transit planning activities conducted as part of the metropolitan transportation planning process, including the RTP/SCS.	06/30/2025

TASK: 140.0121.02 TASK BUDGET: \$471,839

TASK NAME: Passenger Rail Planning

Carryover ☐ Ongoing ☑ PROJECT MANAGER: Priscilla Freduah-Agyemang

Category	SCAG	Consultant	Consultant TC	Non-Profits/IHL	<u>Total</u>
Salary	101,827	0	0	0	101,827
Benefits	66,223	0	0	0	66,223
Indirect Cost	249,669	0	0	0	249,669
In-Kind Commits	54,120	0	0	0	54,120
Total	\$471,839	\$0	\$0	\$0	\$471,839



SUMMARY OF PROJECT TASK REVENUES

Fund Source	SCAG	Consultant	Consultant TC	Non-Profits/IHL	<u>Total</u>
FTA 5303	417,719	0	0	0	417,719
In-Kind Commits	54,120	0	0	0	54,120
Total	\$471,839	\$0	\$0	\$0	\$471,839

PREVIOUS ACCOMPLISHMENTS

Staff provided support and analysis for the region's passenger rail planning efforts, including the Metrolink Southern California Optimized Rail Expansion (SCORE) program, the Los Angeles-San Diego-San Luis Obispo (LOSSAN) rail corridor, and Southern California sections of the California High Speed Rail project. Staff also promoted integration of passenger rail, transit oriented development, and economic development strategies to support implementation of Connect SoCal and regional goals for mobility, sustainability, and economic growth. SCAG staff developed passenger rail content (existing conditions, strategies, etc.) for Connect SoCal 2024 (RTP/SCS). In addition, staff attended LOSSAN, CHSRA, and Metrolink TAC and board meetings on a regular basis.

OBJECTIVES

Provide support and analysis for the region's passenger rail planning efforts, including the Metrolink Southern California Optimized Rail Expansion (SCORE) program, the Los Angeles-San Diego-San Luis Obispo (LOSSAN) rail corridor, and Southern California sections of the California High Speed Rail project. Promote integration of passenger rail, transit oriented development, and economic development strategies to support implementation of Connect SoCal and regional goals for mobility, sustainability, and economic growth.





STEPS AND PRODUCTS

Step No	Step Description	Work Type	Start Date	End Date
1	Support regional and statewide passenger rail planning efforts. Participate in the LOSSAN JPA (including working with FRA on corridor identification, developing a service plan, etc.) and other related LOSSAN efforts (e.g., potentially addressing SB 1128 requirements), the Metrolink Board and TAC, California High-Speed Rail (e.g., reviewing forthcoming EIR/EIS documents, exploring Brightline West connections), and other related passenger rail planning activities (e.g., CalSTA's Transit Transformation Task Force and Technical Working Group, LA28 Olympic and Paralympic Games discussions relating to planning for transit/rail).	Staff	07/01/2024	06/30/2025
2	Provide technical analysis and support for passenger rail studies and plans (e.g., OCTA's Coastal Rail Resiliency Study, CalSTA's Transit Transformation Task Force and Technical Working Group, etc.) and to support implementation of Connect SoCal, the RTP/SCS. This includes considering alignment with regional and statewide plans such as the California State Rail Plan (2023).	Staff	07/01/2024	06/30/2025
3	Coordinate with rail agencies to improve the functioning of passenger rail service (e.g., partnering on pilot projects to improve service, such as open loop payment and mobility hubs projects, evaluating opportunities to advance Metrolink's SCORE Program and Station Planning and Connectivity Study).	Staff	07/01/2024	06/30/2025

Product No	Product Description	Completion Date
1	Meeting agendas and notes from regional and state passenger rail planning efforts.	06/30/2025
2	Technical reports, memoranda, and presentation materials related to passenger rail studies and plans.	06/30/2025
3	Memoranda related to pilot projects and other efforts to advance Connect SoCal rail strategies.	06/30/2025

TASK: 140.0121.08 TASK BUDGET: \$173,688

TASK NAME: Transit Performance Monitoring and Target Setting

Carryover ☐ Ongoing ☑ PROJECT MANAGER: Priscilla Freduah-Agyemang





Category	SCAG	Consultant	Consultant TC	Non-Profits/IHL	<u>Total</u>
Salary	14,661	0	0	0	14,661
Benefits	9,535	0	0	0	9,535
Indirect Cost	35,946	0	0	0	35,946
Consultant	0	105,753	0	0	105,753
In-Kind Commits	7,793	0	0	0	7,793
Total	\$67,935	\$105,753	\$0	\$0	\$173,688

SUMMARY OF PROJECT TASK REVENUES

Fund Source	SCAG	Consultant	Consultant TC	Non-Profits/IHL	<u>Total</u>
FTA 5303	60,142	0	0	0	60,142
TDA	0	105,753	0	0	105,753
In-Kind Commits	7,793	0	0	0	7,793
Total	\$67,935	\$105,753	\$0	\$0	\$173,688

PREVIOUS ACCOMPLISHMENTS

Adopted transit targets (TAM, transportation safety). Reflected in Connect SoCal 2024.

OBJECTIVES

In coordination with transit operators and county transportation commissions, develop regional transit asset management inventory, performance measures and targets in support of the RTP/SCS update, and to fulfill federal mandates for state of good repair/transit asset management and transit safety.

Step No	Step Description	Work Type	Start Date	End Date
1	Provide technical assistance and support for SCAG TAM database and web application.	Staff/Consultant	07/01/2024	06/30/2025
2	Develop transit performance dashboard.	Staff/Consultant	07/01/2024	06/30/2025



Product No	Product Description	Completion Date
1	Updated TAM database and component files	06/30/2025
2	Transit performance dashboard	06/30/2025





PROGRAM: 230 - Regional Aviation and Airport Ground Access Planning

MANAGER: Warren Whiteaker TOTAL BUDGET: \$615,879

OBJECTIVE

The Regional Aviation and Airport Ground Access Planning (Aviation) program focuses on the region's airports and aviation system primarily from the perspective of airport ground access and the surface transportation system. Although SCAG does not have regulatory or developmental authority over the airports, it does maintain an updated list of airport ground access projects in the regional transportation plan. It also plays a critical consultative and collaborative role with the airports, federal agencies, Caltrans, the transportation agencies and commissions, academic institutions, industry associations, and other transportation stakeholders. During FY 2024-25, staff will continue ongoing work on regional airport and airport ground access planning, and explore new areas of research on aviation systems planning. There will be considerable collaboration with regional partners through ongoing communication and participation on working groups and committees, including the Aviation Technical Advisory Committee (ATAC), which SCAG manages and convenes.

PROJECT: Aviation System Planning

DEPARTMENT NAME: 412 - Integrated Planning & Programming Dept.

MANAGER: Warren Whiteaker TOTAL BUDGET: \$615,879

PROJECT DESCRIPTION

Support the completion and implementation of the RTP/SCS, collaborate with aviation and transportation stakeholders, and conduct aviation and transportation research and analyses.

TASK: 230.0174.05 TASK BUDGET: \$615.879

TASK NAME: Regional Aviation Program Development and Implementation in support of

RTP/SCS

Carryover
Ongoing PROJECT MANAGER: Hiroshi Ishikawa

Category	SCAG	Consultant	Consultant TC	Non-Profits/IHL	<u>Total</u>
Salary	118,884	0	0	0	118,884
Benefits	77,317	0	0	0	77,317
Indirect Cost	291,492	0	0	0	291,492
Consultant	0	65,000	0	0	65,000
In-Kind Commits	63,186	0	0	0	63,186
Total	\$550,879	\$65,000	\$0	\$0	\$615,879



SUMMARY OF PROJECT TASK REVENUES

Fund Source	SCAG	Consultant	Consultant TC	Non-Profits/IHL	<u>Total</u>
FHWA PL	487,693	0	0	0	487,693
TDA	0	65,000	0	0	65,000
In-Kind Commits	63,186	0	0	0	63,186
Total	\$550,879	\$65,000	\$0	\$0	\$615,879

PREVIOUS ACCOMPLISHMENTS

In fiscal year 2024, the aviation program: continued implementing Connect SoCal 2020, including working with the airports and other stakeholders on ground access projects as needed; explored new areas of research and opportunities in regional aviation systems planning, including working with Caltrans, the Federal Aviation Administration, the airports, and other transportation partners on potential grant applications and studies; engaged and collaborated with aviation and transportation stakeholders on different committees and working groups, such as the Transportation Research Board and the National Aviation Systems Planning Symposium; managed and convened the SCAG Aviation Technical Advisory Committee, and initiated the Southern California Advanced Air Mobility working group; gathered, maintained, and shared aviation and transportation data and information; and completed the data collection and writing for the aviation and airport ground access, and travel and tourism, elements of Connect SoCal 2024.

OBJECTIVES

In fiscal year 2025, the aviation program will: begin implementing Connect SoCal 2024, including working with the airports and other stakeholders on updating airport landside ground access projects on the respective project lists; exploring new areas of research and opportunities in regional aviation systems planning, including working with Caltrans, the Federal Aviation Administration, the airports, and other transportation partners on potential grant applications and studies, such as the Caltrans Strategic Partnerships grant; engaging and collaborating with aviation, transportation, and travel and tourism, stakeholders on different committees and working groups, such as the Transportation Research Board; managing and convening the SCAG Aviation Technical Advisory Committee and the Southern California Advanced Air Mobility Working Group; gathering, maintaining, and sharing aviation and transportation data and information, including publishing reports and other products as needed; and continue ongoing data collection for the aviation and airport ground access, and travel and tourism, elements of Connect SoCal 2028 and beyond.





Step No	Step Description	Work Type	Start Date	End Date
1	Support implementation of the aviation and tourism elements of the 2024 RTP/SCS	Staff	07/01/2024	06/30/2025
2	Ongoing data collection and analyses for aviation and tourism related research projects and the 2028 RTP/SCS.	Staff/Consultant	07/01/2024	06/30/2025
3	Research and apply to aviation planning and research related grants and funding opportunities	Staff	07/01/2024	06/30/2025
4	Provide staff support for the Aviation Technical Advisory Committee, Advanced Air Mobility Working Group, and potential travel and tourism working group.	Staff	07/01/2024	06/30/2025
5	Begin planning for the aviation and tourism elements of the 2028 RTP/SCS and beyond.	Staff	07/01/2024	06/30/2025

Product No	Product Description	Completion Date
1	Agendas, memos, meeting notes, technical papers, reports, presentations, and write-ups.	06/30/2025
2	Updated aviation data and statistics.	06/30/2025



PROGRAM: 235 - Local Information Services Program

MANAGER: Frank Wen TOTAL BUDGET: \$695,726

OBJECTIVE

The Local Information Services Program mainly focuses on the Local Information Services Team (LIST) and the Toolbox Tuesday Training Series to build local capacity in innovative and integrated transportation and planning tools and resources. LIST aims to (1) link SCAG's available information products (e.g., data, applications, model policies and best practices, topical white papers, etc.) to help address local needs, (2) provide local jurisdiction staff an opportunity to offer feedback on how SCAG can improve its products to facilitate better collaboration, and (3) coordinate and conduct one-on-one technical assistance meetings with local jurisdictions. Internally, LIST also work closely with subject matter experts at SCAG to provide technical, outreach, education, and engagement guidance on a number of proposed applications for local jurisdictions while aligning the objectives between local and regional planning. The Toolbox Tuesdays serve as important opportunities for inter-governmental communication. By bringing together planners from diverse areas of the region, the sessions provide opportunities for local jurisdictions to learn from each other about the successes and failures in new approaches to transportation and land use planning. In a region as vast as SCAG, forums, where staff from dense urban communities can share their concerns and successes with planners from less populated areas, are highly valued. Toolbox Training sessions equip local government planners to think beyond their traditional roles and respond to new mandates that require collaboration and public participation.

PROJECT: Local Information Services Team(LIST)

DEPARTMENT NAME: 416 - Planning Strategy

MANAGER: Frank Wen TOTAL BUDGET: \$695,726

PROJECT DESCRIPTION

The purpose of LIST is to (1) enhance staff planning knowledge and technical capabilities, (2) improve collaboration between planning departments (3) promote SCAG available products (e.g., HELPR tool, local profiles, vulnerability indicators, equity indicators, transportation variables, sensitive environmental layers, etc.) and (4) provide personalized (one-on-one) technical assistance to local jurisdictions to optimize their planning processes.

TASK: 235.4900.01 TASK BUDGET: \$427,038

TASK NAME: LIST - General Plan Technical Assistance, RDP Technical Assistance, or Local Data

Exchange Technical Assistance

Carryover ongoing PROJECT MANAGER: Tom Vo





Category	SCAG	Consultant	Consultant TC	Non-Profits/IHL	<u>Total</u>
Salary	92,158	0	0	0	92,158
Benefits	59,935	0	0	0	59,935
Indirect Cost	225,963	0	0	0	225,963
In-Kind Commits	48,982	0	0	0	48,982
Total	\$427,038	\$0	\$0	\$0	\$427,038

SUMMARY OF PROJECT TASK REVENUES

Fund Source	SCAG	Consultant	Consultant TC	Non-Profits/IHL	<u>Total</u>
FHWA PL	378,056	0	0	0	378,056
In-Kind Commits	48,982	0	0	0	48,982
Total	\$427,038	\$0	\$0	\$0	\$427,038

PREVIOUS ACCOMPLISHMENTS

Provide technical assistance and information to local jurisdictions, consultants, academics, and other requestors to support RDP, LDX, and Connect SoCal as well as providing GIS training services to both internal and external parties.

OBJECTIVES

LIST is aimed to support outreach to local jurisdictions in the development of the 2024 RTP/SCS, including technical assistance for the Regional Data Platform (RDP) and conducting the Local Data Exchange (LDX) meetings (i.e., one-on-one meetings with stakeholders to help inform the plan/establish a baseline of existing conditions). In addition, the purpose is to coordinate, plan, and prepare a team of SCAG technical staff to provide technical assistance to local jurisdictions to assist them with their local planning activities (e.g., Housing Element, Safety Element, and EJ Element, etc.) via (1) model policies, (2) data, and (3) tools.





STEP	C VVIL		ווחו	\cap TC
SIEF	S AINL	TO	יטטי	\cup \cup

Step No	Step Description	Work Type	Start Date	End Date
1	Develop a strategy for engagement with local jurisdictions in the RDP and LDX process development of the 2024 RTP/SCS	Staff	07/01/2024	06/30/2025
2	Develop strategy and training curriculum to providing training to SCAG staff on software, policies, data, and tools	Staff	07/01/2024	06/30/2025
3	Develop outreach strategy to communicate and schedule technical assistance with the requested local jurisdictions	Staff	07/01/2024	06/30/2025
4	Monitor and management the performance of technical assistance services	Staff	07/01/2024	06/30/2025
5	Coordinate with Managers and subject experts to develop training curriculum to train SCAG staff on the next topic of technical assistance	Staff	07/01/2024	06/30/2025
6	Coordinate and conduct technical assistance with local jurisdictions on RDP and the LDX process	Staff	07/01/2024	06/30/2025

Product No	Product Description	Completion Date
1	Strategy document for engagement with local jurisdictions in the RDP and LDX process for the implementation of the 2024 RTP/SCS	06/30/2025
2	Technical assistance services related to policies, data, and tools training on different planning topics (e.g., Housing Element, Safety Element, Environmental Justice Element, etc.)	06/30/2025
3	Personalized (one-on-one) technical assistance services to the requested local jurisdictions	06/30/2025
4	Training curriculum on different planning topics	06/30/2025
5	Outreach strategy and appointments with the requested local jurisdictions	06/30/2025

TASK: 235.4900.02 TASK BUDGET: \$268,688

TASK NAME: Local Technical Assistance and Toolbox Tuesdays

Carryover ☐ Ongoing ☑ PROJECT MANAGER: Tom Vo





Category	SCAG	Consultant	Consultant TC	Non-Profits/IHL	<u>Total</u>
Salary	63,791	0	0	0	63,791
Benefits	41,487	0	0	0	41,487
Indirect Cost	156,410	0	0	0	156,410
Travel	5,000	0	0	0	5,000
Other	2,000	0	0	0	2,000
Total	\$268,688	\$0	\$0	\$0	\$268,688

SUMMARY OF PROJECT TASK REVENUES

Fund Source	SCAG	Consultant	Consultant TC	Non-Profits/IHL	<u>Total</u>
TDA	268,688	0	0	0	268,688
Total	\$268,688	\$0	\$0	\$0	\$268,688

PREVIOUS ACCOMPLISHMENTS

Hosted more than five Toolbox Tuesday webinars on various topics that relate to the implementation of Connect SoCal strategies. Enhanced coordination with public affairs department staff. Established and began implementing new goals related to increasing webinar participation and incorporating equity into the training topics as well as making the webinars more accessible.

OBJECTIVES

Provide Local Technical Assistance and the Toolbox Training Series to build local capacity in innovative and integrated transportation and planning tools. The Toolbox Tuesdays serve as important opportunities for inter-governmental communication. By bringing together planners from diverse areas of the region the sessions provide opportunities for jurisdictions to learn from each other about successes and failures in new approaches to transportation and planning. In a region as vast as SCAG, forums, where staff from dense urban communities can share their concerns and successes with planners from less populated areas, are highly valued. Toolbox Training sessions equip local government planners to think beyond their traditional roles and respond to new mandates that require collaboration and public participation.





Step No	Step Description	Work Type	Start Date	End Date		
1	Engage SCAG departments and outside agencies to identify topics and schedule training sessions. Create a shared calendar of training sessions	Staff	07/01/2024	06/30/2025		
2	Prepare Toolbox Tuesdays sessions, promote attendance, and manage session logistics	Staff	07/01/2024	06/30/2025		
3	Prepare quarterly reports about sessions, attendance, and participatory feedback	Staff	07/01/2024	06/30/2025		

Product No	Product Description	Completion Date
1	Toolbox Tuesday training calendar	06/30/2025
2	Toolbox Tuesday training presentations, registration rosters, and announcements	06/30/2025
3	Quarterly reports about sessions, attendance, and participatory feedback	06/30/2025





PROGRAM: 303 - Economic Empowerment

MANAGER: Elizabeth Carvajal TOTAL BUDGET: \$291,038

OBJECTIVE

The Economic Empowerment Program is focused on the implementation of targeted, place-based programs aimed at achieving economic empowerment, environmental and restorative justice across intersectional policy goals identified in the RTP/SCS and the Regional Housing Needs Allocation (RHNA) process. This program will ensure that the recommendations of the Racial Equity and Regional Planning Subcommittee inform the strategies and implementation plans in Connect SoCal 2024. The staff in this program are also charged with identifying new partnerships, projects and funding sources to develop new programs for implementation of Connect SoCal 2020, the future Connect SoCal 2024, and SCAG's adopted Racial Equity Action Plan.

PROJECT: Economic Empowerment - New Funding and Partnerships

DEPARTMENT NAME: 428 - Housing Dept.

MANAGER: Victor Negrete TOTAL BUDGET: \$291,038

PROJECT DESCRIPTION

Outreach to potential partners such as the State, cities, foundations and non-profits, enter into agreements for partnerships, apply for grant funding.

TASK: 303.4917.01 TASK BUDGET: \$291,038

TASK NAME: Economic Empowerment - New Funding and Partnerships

Carryover Ongoing PROJECT MANAGER: Victor Negrete

Category	SCAG	Consultant	Consultant TC	Non-Profits/IHL	<u>Total</u>
Salary	70,946	0	0	0	70,946
Benefits	46,140	0	0	0	46,140
Indirect Cost	173,952	0	0	0	173,952
Total	\$291,038	\$0	\$0	\$0	\$291,038





SUMMARY OF PROJECT TASK REVENUES

Fund Source	SCAG	Consultant	Consultant TC	Non-Profits/IHL	<u>Total</u>
TDA	291,038	0	0	0	291,038
Total	\$291,038	\$0	\$0	\$0	\$291,038

PREVIOUS ACCOMPLISHMENTS

- -Worked with Planning Strategy to develop scope for CBO Partnering Strategy
- -Developed regional policies and Connect SoCal strategies to support Economic Empowerment activities
- Initiated research to align activities with future funding opportunities

OBJECTIVES

Execute programs targeted towards disadvantaged communities in the SCAG region.

Step No	Step Description	Work Type	Start Date	End Date
1	Continue to inform regional policies and strategies that support Economic Empowerment work program as part of Connect SoCal	Staff	07/01/2024	06/30/2025
2	Track and explore funding opportunities that can support targeted investment and support to disadvantaged communities in the SCAG region.	Staff	07/01/2024	06/30/2025

Product No	Product Description	Completion Date
1	Final Connect SoCal Plan	06/28/2025
2	Summary of potential funding opportunities that could support Economic Empowerment work program targeted investment and support of disadvantaged communities.	06/28/2025
3	Applications for external funding opportunities to support Economic Empowerment activities	04/30/2025



PROGRAM: 310 - Planning Strategy Development and Implementation

MANAGER: Frank Wen TOTAL BUDGET: \$5,700,781

OBJECTIVE

This program will develop a strategic framework for coordinating the implementation, monitoring, and performance assessment of the current Connect SoCal (Regional Transportation Plan/Sustainable Communities Strategy) alongside coordinating the integration of existing strategies, emerging trends and technologies across all SCAG departments to develop of the next Connect SoCal. This project will coordinate and advance planning division priorities and major work programs, and coordinate projects that fall in different departments. Additionally, this program will foster partnerships with federal, state, regional, and local agencies. To accomplish above objectives, the Planning Strategy Department will coordinate planning teams in the following program areas: Connect SoCal Development, Connect SoCal Strategies, and Performance Measurement and Monitoring., Local Planning and Program Assistance, and Local Jurisdiction Technical and Information Assistance.

PROJECT: Planning Strategy Development and Implementation

DEPARTMENT NAME: 416 - Planning Strategy

MANAGER: Frank Wen TOTAL BUDGET: \$5,441,921

PROJECT DESCRIPTION

This project will support a strategic framework for implementing the current Connect SoCal (2020 Regional Transportation Plan/Sustainable Communities Strategy) and for integrating existing strategies with development of the next Connect SoCal (2024 RTP/SCS). This project will coordinate and advance planning division priorities and major work programs, and coordinate projects that fall in different departments. Additionally, this project will foster partnerships with federal, state, regional, and local agencies, and identify, seek, and manage resources to advance portfolio projects.

TASK: 310.4874.01 TASK BUDGET: \$2,924,284

TASK NAME: Connect SoCal Development

Carryover ☐ Ongoing ☑ PROJECT MANAGER: Sarah Dominguez





Category	SCAG	Consultant	Consultant TC	Non-Profits/IHL	<u>Total</u>
Salary	615,053	0	0	0	615,053
Benefits	400,001	0	0	0	400,001
Indirect Cost	1,508,056	0	0	0	1,508,056
Travel	5,000	0	0	0	5,000
Other	69,278	0	0	0	69,278
In-Kind Commits	326,896	0	0	0	326,896
Total	\$2,924,284	\$0	\$0	\$0	\$2,924,284

SUMMARY OF PROJECT TASK REVENUES

Fund Source	SCAG	Consultant	Consultant TC	Non-Profits/IHL	<u>Total</u>
FHWA PL	2,523,110	0	0	0	2,523,110
TDA	74,278	0	0	0	74,278
In-Kind Commits	326,896	0	0	0	326,896
Total	\$2,924,284	\$0	\$0	\$0	\$2,924,284

PREVIOUS ACCOMPLISHMENTS

SCAG staff completed the development and production of Connect SoCal 2024 with an approval of the final plan and submission to state and federal reviewers.

OBJECTIVES

The objective for this task is to organize internal coordination to produce the 2028 RTP/SCS. For this stage in the cycle, the focus will be on work plan development and assessing any process improvements.





SI	EP:	S AN	D P	ROL	UC	IS

Step No	Step Description	Work Type	Start Date	End Date
1	Outline an approach for 2028 RTP/SCS Development	Staff	07/01/2024	10/31/2024
2	Prepare a workplan including process and required data needs	Staff	07/01/2024	06/30/2025
3	Develop a stakeholder engagement approach for each phase of development	Staff	07/01/2024	06/30/2025
4	Prepare overall approach and work plan for 2028 RTP/SCS development including schedule, process improvements and resources needed	Staff	07/01/2024	06/30/2025

Product No	Product Description	Completion Date
1	2028 RTP/SCS Work Plan and Schedule	06/30/2025
2	Stakeholder Matrix	06/30/2025

TASK: 310.4874.02 TASK BUDGET: \$433,358

TASK NAME: Connect SoCal 2024 Implementation Strategies

Carryover ☐ Ongoing ☑ PROJECT MANAGER: Sarah Dominguez

SUMMARY OF PROJECT TASK EXPENDITURES

Category	SCAG	Consultant	Consultant TC	Non-Profits/IHL	<u>Total</u>
Salary	93,522	0	0	0	93,522
Benefits	60,822	0	0	0	60,822
Indirect Cost	229,307	0	0	0	229,307
In-Kind Commits	49,707	0	0	0	49,707
Total	\$433,358	\$0	\$0	\$0	\$433,358



OWP Report

SUMMARY OF PROJECT TASK REVENUES

Fund Source	SCAG	Consultant	Consultant TC	Non-Profits/IHL	<u>Total</u>
FHWA PL	383,651	0	0	0	383,651
In-Kind Commits	49,707	0	0	0	49,707
Total	\$433,358	\$0	\$0	\$0	\$433,358

PREVIOUS ACCOMPLISHMENTS

SCAG staff completed the update and revision of the Key Connections, now referred to as the Regional Planning Policies and Implementation Strategies for Connect SoCal, as integrated in the the final Connect SoCal 2024.

OBJECTIVES

This task will lead the agencywide tracking of Implementation Strategies related to Connect SoCal 2024 by working with Planning Division staff as well as the Public Affairs department. This will ensure that projects such as research, stakeholder outreach and grant funding programs remain aligned with the Implementation Strategies identified in Connect SoCal 2024 and provide a method to regularly report to SCAG's Policy Committees and stakeholders in a coherent fashion that showcases how SCAG's many individual projects work to implement Connect SoCal 2024.

STEPS AND PRODUCTS

Step No	Step Description	Work Type	Start Date	End Date
1	Outline roles and responsibilities for Connect SoCal 2024 Implementation Strategies	Staff	07/01/2024	06/30/2025
2	Prepare regular reporting structure to track progress of Implementation Strategies	Staff	07/01/2024	06/30/2025

Product No	Product Description	Completion Date
1	Implementation Strategies Work Plan and Tracking Sheet	06/30/2025

TASK: 310.4874.03 TASK BUDGET: \$1,331,261

TASK NAME: Planning Studios

Carryover ☐ Ongoing ☐ PROJECT MANAGER: Marco Anderson





Category	SCAG	Consultant	Consultant TC	Non-Profits/IHL	<u>Total</u>
Salary	276,830	0	0	0	276,830
Benefits	180,037	0	0	0	180,037
Indirect Cost	678,761	0	0	0	678,761
Consultant	0	48,500	0	0	48,500
In-Kind Commits	147,133	0	0	0	147,133
Total	\$1,282,761	\$48,500	\$0	\$0	\$1,331,261

SUMMARY OF PROJECT TASK REVENUES

Fund Source	SCAG	Consultant	Consultant TC	Non-Profits/IHL	<u>Total</u>
FHWA PL	1,135,628	0	0	0	1,135,628
TDA	0	48,500	0	0	48,500
In-Kind Commits	147,133	0	0	0	147,133
Total	\$1,282,761	\$48,500	\$0	\$0	\$1,331,261

PREVIOUS ACCOMPLISHMENTS

Staff conducted a refresh of the Planning Studios program resulting in 5 studios, three previously existing and two new. Staff concluded the Education & Engagement Planning Studio (EEPS). Materials were co-developed with the Media and Public Affairs business unit in the Government and Affairs department in FY23. Staff restarted the GIS Power Users Group (GISPUG) at the beginning of the fiscal year, and the Equity Working Group (EWG), and the renamed Resilience Planning Studio in Q3 of FY24. New workplans for these two studios were developed and approved in January of 2024. The EWG was rescoped as an applied practice group composed of project managers assessing their projects for equity practices. The assessments will utilize the assessment tools develop by the working group in previous years: the Equity Toolkit (Building Equity Across the Region (BEAR), featuring a total of 6 tools). Two new studios were formed in Q1 and finalized workplans in Q2. The Communications Planning Studio picked up were the EEPS left off, but instead was more focused on developing training materials for staff who present to the board, policy committees and Regional Planner Working Groups (RPWG) comprising technical stakeholders. The Big Data Planning Studio identified best practices for using big data in consultation with public partners. The studio used this information to develop a framework and tools for SCAG to support big data research, planning, and policy in the region. This planning studio was informed by the Big Data program which makes Streetlight platform available to SCAG staff and local jurisdictions and partners.



OWP Report

OBJECTIVES

The objectives of this task is to establish a "Standard of Excellence" in key planning disciplines, and build internal staff capacity (technical skills and/or subject matter expertise), and foster professional development across a broad range of policy and technical subjects. Subject matter expertise in areas such as GIS, equity analysis/outreach, population aging, economy and infrastructure resilience, etc., shall contribute to Connect SoCal development and strategy implementation. In addition to technical skills, topics will address the needs of disadvantaged and under-invested communities. This task will expand staff's policy development and technical skills, and facilitate the coordination of in-house research, the development of state-of-the art regional planning studies. In addition, the task will promote internal innovation and engagement with stakeholder and research communities to enhance SCAG's practices.

Step No	Step Description	Work Type	Start Date	End Date
1	Design and host internal working groups to develop technical research and analysis skills.	Staff	07/01/2024	06/30/2025
2	Develop and execute work plans for Planning Studios to coordinate and improve staff capacity for cross-cutting policy and practice topics.	Staff	07/01/2024	06/30/2025
3	Present and exchange findings (a) with staff (b) stakeholder groups and (c) at research-oriented meetings and conferences.	Staff	07/01/2024	06/30/2025

Product No	Product Description	Completion Date
1	Work Plans for each planning studio.	06/30/2025
2	Documentation of findings for planning studios and agendas for stakeholder and research-oriented exchanges.	06/30/2025

2		entation of findings ch-oriented exchan	•	ng studios and agendas for stakeholder and	06/30/2025	
TASK:	31	0.4874.04		TASK BUDGET:	\$753,018	
TASK NAME: Connect SoCal Performance Measurement & Monitoring						
Carryover	П	Ongoing	V	PROJECT MANAGER: Michael Ga	inor	





Category	SCAG	Consultant	Consultant TC	Non-Profits/IHL	<u>Total</u>
Salary	162,507	0	0	0	162,507
Benefits	105,687	0	0	0	105,687
Indirect Cost	398,452	0	0	0	398,452
In-Kind Commits	86,372	0	0	0	86,372
Total	\$753,018	\$0	\$0	\$0	\$753,018

SUMMARY OF PROJECT TASK REVENUES

Fund Source	SCAG	Consultant	Consultant TC	Non-Profits/IHL	<u>Total</u>
FHWA PL	666,646	0	0	0	666,646
In-Kind Commits	86,372	0	0	0	86,372
Total	\$753,018	\$0	\$0	\$0	\$753,018

PREVIOUS ACCOMPLISHMENTS

Developed performance measures in support of the 2024 RTP/SCS (Connect SoCal 2024). Measures include metrics for both Plan assessment and ongoing regional performance monitoring. Developed draft Connect SoCal 2024 Performance Monitoring Technical Report.

OBJECTIVES

This task will focus on the identification of key regional performance metrics in support of Connect SoCal and SCAG long-range planning efforts. This work also involves engaging with federal, state, and local stakeholders to monitor progress, including SB 150 reporting and federal performance measure coordination, among others. This task will also support implementation of Connect SoCal 2024 by identifying new metrics and new tools that may be utilized to facilitate achievement of the goals and objectives of the new plan and monitor regional progress after plan adoption. Coordinate with Caltrans and local stakeholders on development of statewide and regional federal performance monitoring measures and targets. Compile data resources for federal travel time reliability, peak hour excessive delay, and CMAQ performance measures. Manage preparation of SCAG region federal performance monitoring data for travel time reliability, peak hour excessive delay, and CMAQ performance measures. Develop and manage comprehensive on-going regional performance monitoring program to support implementation of the RTP/SCS. Refinement of regional performance monitoring tools and resources to support Connect SoCal 2024 implementation. Seek opportunities to enhance communication and reporting of on-going performance toward achievement of regional goals identified in Connect SoCal 2024.



OWP Report FY 2024 - 2025

STEPS AND PRODUCTS

Step No	Step Description	Work Type	Start Date	End Date
1	Procure and analyze regional data to support a comprehensive regional performance monitoring system to assess local implementation of Connect SoCal 2024.	Staff	07/01/2024	06/30/2025
2	Development and analyze data and regional performance targets in support of federal transportation performance management and reporting requirements.	Staff	07/01/2024	06/30/2025

Product No	Product Description	Completion Date
1	Regional transportation system performance report in compliance with federal MAP21/FAST Act performance management and reporting requirements to be included in Connect SoCal 2024 and in subsequent updates of the Federal Transportation Improvement Program (FTIP).	06/30/2025
2	Reports related to Connect SoCal 2024 regional performance monitoring and reporting, including planning activities related to the development of a web-based Regional Performance Monitoring Dashboard application.	06/30/2025

PROJECT: Transportation Safety

DEPARTMENT NAME: 416 - Planning Strategy

MANAGER: Frank Wen TOTAL BUDGET: \$258,860

PROJECT DESCRIPTION

Provide leadership and strategic policy formulation for transportation safety in the SCAG region. Develop appropriate transportation safety targets. Provide a forum for information sharing and identify best practices employed at the local level. Support adoption of local practices that implement the RTP/SCS and SHSP safety strategies via SCAG's Sustainable Communities Program. Promote active transportation safety and encouragement among the general population via Go Human.

TASK: 310.4883.01 TASK BUDGET: \$202,125

TASK NAME: Complete Streets: Transportation Safety (FY25)

Carryover

Ongoing PROJECT MANAGER: Michael Gainor





Category	SCAG	Consultant	Consultant TC	Non-Profits/IHL	<u>Total</u>
Salary	41,812	0	0	0	41,812
Benefits	27,193	0	0	0	27,193
Indirect Cost	102,519	0	0	0	102,519
Other	7,417	0	0	0	7,417
In-Kind Commits	23,184	0	0	0	23,184
Total	\$202,125	\$0	\$0	\$0	\$202,125

SUMMARY OF PROJECT TASK REVENUES

Fund Source	SCAG	Consultant	Consultant TC	Non-Profits/IHL	<u>Total</u>
FHWA PL	178,941	0	0	0	178,941
In-Kind Commits	23,184	0	0	0	23,184
Total	\$202,125	\$0	\$0	\$0	\$202,125

PREVIOUS ACCOMPLISHMENTS

Completed regional High Injury Network (HIN). Continued work on development of community safety tool. Participated on statewide SHSP Steering Committee and SHSP Bicycle/Pedestrian Challenge Area Work Group. Convened quarterly meetings of the SCAG Safeand Active Streets Working Group (SASWG) to provide regional forum for information exchange and sharing of best practices among regional transportation safety stakeholders. Established regional safety targets for calendar year 2024.

OBJECTIVES

Provide leadership and strategic policy formulation for transportation safety in the SCAG region. Develop annual transportation safety targets. Provide a forum for information sharing and identify best practices employed at the local level. Support adoption of local practices that implement the RTP/SCS and SHSP safety strategies via SCAG's Sustainable Communities Program. Coordinate with Caltrans on development of annual statewide and regional safety targets in support of federal transportation performance management and reporting requirements.





STEPS AND PRODUCTS

Step No	Step Description	Work Type	Start Date	End Date
1	Monitor regional safety performance and establish calendar year 2025 regional safety targets in support of federal transportation performance management and reporting requirements.	Staff	07/01/2024	06/30/2025
2	Develop and analyze regional transportation safety performance data and trends in support of Connect SoCal 2024.	Staff	07/01/2024	06/30/2025
3	Conduct quarterly meetings of the SCAG Safe and Active Streets Working Group (SASWG) to share best practices and support jurisdictions in the development and implementation of local transportation safety plans and strategies.	Staff	07/01/2024	06/30/2025
4	Serve on the statewide Strategic Highway Safety Plan (SHSP) Steering Committee and the SHSP Bicycle and Pedestrian Challenge Area working groups to provide MPO perspective.	Staff	07/01/2024	06/30/2025
5	Maintain and enhance the SCAG regional high injury network (HIN).	Staff	07/01/2024	06/30/2025
6	Develop enhanced regional transportation safety data, modeling, and analysis resources.	Staff	07/01/2024	06/30/2025

Product No	Product Description	Completion Date
1	Calendar year 2025 regional safety targets and presentation materials provided to the SCAG Regional Council.	06/30/2025
2	Safe and Active Streets Working Group (SASWG) meeting agendas and materials.	06/30/2025
3	Strategic Highway Safety Plan (SHSP) Steering Committee and SHSP Bicycle/Pedestrian Challenge Area meeting agendas and materials.	06/30/2025
4	Regional transportation safety data and resources in support of Connect SoCal 2024 implementation and performance monitoring.	06/30/2025

TASK: 310.4883.02 TASK BUDGET: \$56,735

TASK NAME: Transportation Safety

Carryover
☐ Ongoing ☐ PROJECT MANAGER: Michael Gainor





Category	SCAG	Consultant	Consultant TC	Non-Profits/IHL	<u>Total</u>
Salary	11,996	0	0	0	11,996
Benefits	7,802	0	0	0	7,802
Indirect Cost	29,413	0	0	0	29,413
Other	1,016	0	0	0	1,016
In-Kind Commits	6,508	0	0	0	6,508
Total	\$56,735	\$0	\$0	\$0	\$56,735

SUMMARY OF PROJECT TASK REVENUES

Fund Source	SCAG	Consultant	Consultant TC	Non-Profits/IHL	<u>Total</u>
FHWA PL	50,227	0	0	0	50,227
In-Kind Commits	6,508	0	0	0	6,508
Total	\$56,735	\$0	\$0	\$0	\$56,735

PREVIOUS ACCOMPLISHMENTS

Development of calendar year 2024 regional safety targets in support of federal transportation performance management and reporting requirements. Continued service on the statewide Strategic Highway Safety Plan (SHSP) Steering Committee and SHSP Bicycle and Pedestrian Challenge Area Working Groups. Convention of the quarterly SCAG Safe and Active Streets Working Group (SASWG) meeting.

OBJECTIVES

(This is a duplicate project 310-4883.01 to track FHWA PL separately)


This project is intended to separate out the portion funded regularly, separate from Complete Streets. Provide leadership and strategic policy formulation for transportation safety in the SCAG region. Develop annual transportation safety targets. Provide a forum for information sharing and identify best practices employed at the local level. Support adoption of local practices that implement the RTP/SCS and SHSP safety strategies via SCAG's Sustainable Communities Program.





Step No	Step Description	Work Type	Start Date	End Date
1	Monitor regional safety performance and establish calendar year 2025 regional safety targets in support of federal transportation performance management and reporting requirements.	Staff	07/01/2024	06/30/2025
2	Develop and analyze regional transportation safety performance data and trends in support of Connect SoCal 2024.	Staff	07/01/2024	06/30/2025
3	Conduct quarterly meetings of the SCAG Safe and Active Streets Working Group (SASWG) to share best practices and support jurisdictions in the development and implementation of local transportation safety plans and strategies.	Staff	07/01/2024	06/30/2025
4	Serve on the statewide Strategic Highway Safety Plan (SHSP) Steering Committee and SHSP Bicycle and Pedestrian Challenge Area Working Groups to provide MPO perspective.	Staff	07/01/2024	06/30/2025
5	Maintain and enhance the SCAG regional high injury network (HIN).	Staff	07/01/2024	06/30/2025
6	Develop enhanced regional transportation safety data, modeling, and analysis resources.	Staff	07/01/2024	06/30/2025

Product No	Product Description	Completion Date
1	Calendar year 2025 regional safety targets and presentation materials provided to the SCAG Regional Council.	06/30/2025
2	Safe and Active Streets Working Group (SASWG) meeting agendas and materials.	06/30/2025
3	Strategic Highway Safety Plan (SHSP) Steering Committee and SHSP Bicycle/Pedestrian Working Challenge Area Working Group meeting agendas and materials.	06/30/2025
4	Regional transportation safety data and resources in support of Connect SoCal 2024 implementation and performance monitoring.	06/30/2025





Final OVERALL WORK PROGRAM Fiscal Year 2024-25



SECTION IIISPECIAL GRANTS





PROGRAM: 156 - Climate Adaptation Planning

MANAGER: Ryan Wolfe TOTAL BUDGET: \$306,058

OBJECTIVE

To encourage local and regional identification of transportation system vulnerabilities and climate-related risks to existing transportation infrastructure, identification of adaptation planning projects that address climate risk impacts to existing transportation infrastructure, and planning for specific climate projects that can be programmed in existing local or regional transportation plans.

PROJECT: The Soboba Tribal Climate Change Adaptation Plan

DEPARTMENT NAME: 426 - Sustainable & Resilient Development Dept.

MANAGER: Ryan Wolfe TOTAL BUDGET: \$306,058

PROJECT DESCRIPTION

The Soboba Climate Change Adaptation Plan is a multi-phased project that includes an evaluation of existing conditions and vulnerability assessment to identify climate change threats to Tribal resources, including transportation infrastructure. This will be achieved by inventorying the Soboba road networks for erosion and drainage condition and using climate models that project primary and secondary effects for various emissions scenarios. This will allow for hotspots to be uncovered and targeted with improvement projects identified in the adaptation plan. This approach will be followed comprehensively for Tribal resources identified in this project.

TASK: 156.4939.01 TASK BUDGET: \$306,058

TASK NAME: The Soboba Tribal Climate Change Adaptation Plan

Carryover 🔽 Ongoing 🖂 PROJECT MANAGER: Kimberly Clark

SUMMARY OF PROJECT TASK EXPENDITURES

Category	SCAG	Consultant	Consultant TC	Non-Profits/IHL	<u>Total</u>
Salary	1,487	0	0	0	1,487
Benefits	967	0	0	0	967
Indirect Cost	3,645	0	0	0	3,645
Consultant	0	299,959	0	0	299,959
Total	\$6,099	\$299,959	\$0	\$0	\$306,058





SUMMARY OF PROJECT TASK REVENUES

Fund Source	SCAG	Consultant	Consultant TC	Non-Profits/IHL	<u>Total</u>
TDA	6,099	0	0	0	6,099
SHA	0	299,959	0	0	299,959
Total	\$6,099	\$299,959	\$0	\$0	\$306,058

PREVIOUS ACCOMPLISHMENTS

SCAG staff worked with Caltrans and the Soboba tribal nation to adopt a resolution designating SCAG as the main applicant and administrator of the Soboba Tribal Climate Adaptation Plan. The Soboba Band of Cahuilla Indians will lead development of the project.

OBJECTIVES

The Soboba Climate Change Adaptation Plan is a multi-phased project that includes an evaluation of existing conditions and vulnerability assessment to identify climate change threats to Tribal resources, including transportation infrastructure. This will be achieved by inventorying the Soboba road networks for erosion and drainage condition and using climate models that project primary and secondary effects for various emissions scenarios. This will allow for hotspots to be uncovered and targeted with improvement projects identified in the adaptation plan. This approach will be followed comprehensively for Tribal resources identified in this project.

Step No	Step Description	Work Type	Start Date	End Date
1	Conduct Vulnerability Assessment	Staff/Consultant	01/02/2024	04/30/2026
2	Develop Adaptation Strategies and Adaptation Plan	Staff/Consultant	01/02/2024	04/30/2026

Product No	Product Description	Completion Date
1	Vulnerability Assessment	04/30/2026
2	Adaptation Strategies and Adaptation Plan	04/30/2026



OWP Report

PROGRAM: 225 - Special Grant Projects

MANAGER: Frank Wen TOTAL BUDGET: \$12,841,408

OBJECTIVE

To fund and participate in environmental and transportation specialized projects with funding from discretionary grants and/or local funds contributed by local jurisdictions. Grants assist the region and local agencies to better integrate land use, technology and transportation planning to develop alternatives for addressing growth, sustainability and to assess efficient infrastructure investments that meet community needs. In addition, staff secured a grant through the Office of Traffic Safety to support Go Human, SCAG's Regional Active Transportation Safety and Encourage Campaign. The Campaign was implemented in partnership with the six county health departments and six county transportation commissions, and aimed to increase rates of walking and biking while reducing collisions. The multi-pronged campaign included partnership development with local agencies on temporary safety demonstration projects utilizing Go Human's Kit of Parts Lending Library, safety messaging campaigns and increasing public awareness of traffic safety measures through outreach and engagement. The multi-faceted campaign will include partnering with local agencies on demonstration projects, coordinating safety trainings and workshops, and increasing public awareness of the rules of the road through outreach and advertising partnerships.

PROJECT: SO. CALIF. Active Transportation Safety & Encouragement Campaign

DEPARTMENT NAME: 416 - Planning Strategy

MANAGER: Frank Wen TOTAL BUDGET: \$841,408

PROJECT DESCRIPTION

Campaign will educate all roadway users on the rules of the road, encourage more people to bike/walk through education, increase public awareness and support for active transportation as a mode of transportation, and build regional partnerships between transportation agencies, health departments, local agencies, non-profits, and private sector partners to cost effectively expand the reach of the Campaign.

TASK:	225.3	3564.14		TASK BUD	OGET:	\$53,443
TASK NAME:	SCA	G 2019 Loca	I Demonst	ration Initiative		
Carrvover r	7	Ongoing	П	PROJECT MANAGER: Ra	achel Om	





Category	SCAG	Consultant	Consultant TC	Non-Profits/IHL	<u>Total</u>
Salary	1,073	0	0	0	1,073
Benefits	698	0	0	0	698
Indirect Cost	2,630	0	0	0	2,630
Consultant	0	49,042	0	0	49,042
Total	\$4,401	\$49,042	\$0	\$0	\$53,443

SUMMARY OF PROJECT TASK REVENUES

Fund Source	SCAG	Consultant	Consultant TC	Non-Profits/IHL	<u>Total</u>
TDA	4,401	49,042	0	0	53,443
Total	\$4,401	\$49,042	\$0	\$0	\$53,443

PREVIOUS ACCOMPLISHMENTS

OBJECTIVES

Coordinate with local agencies to implement Go Human and Quick Build education and encouragement projects awarded through SCAG's 2018 Sustainable Communities Program.

Step No	Step Description	Work Type	Start Date	End Date
1	Procure and manage consultant	Staff	10/01/2019	02/29/2024
2	Deploy Go Human Ads and kit of Parts Resources	Staff/Consultant	01/01/2020	02/29/2024
3	Implement and evaluate Quick Build projects	Staff/Consultant	01/01/2020	02/29/2024

Product No	Product Description	Completion Date
1	Final Reports from each project	02/29/2024





TASK: **225.3564.19** TASK BUDGET: \$740,007

TASK NAME: FY24 OTS - Pedestrian and Bicycle Safety Program

Carryover ☑ Ongoing ☐ PROJECT MANAGER: Alina Borja

SUMMARY OF PROJECT TASK EXPENDITURES

Category	SCAG	Consultant	Consultant TC	Non-Profits/IHL	<u>Total</u>
Salary	54,118	0	0	0	54,118
Benefits	35,196	0	0	0	35,196
Indirect Cost	132,693	0	0	0	132,693
Travel	3,000	0	0	0	3,000
Other	17,500	0	0	0	17,500
Consultant	0	497,500	0	0	497,500
Total	\$242,507	\$497,500	\$0	\$0	\$740,007

SUMMARY OF PROJECT TASK REVENUES

Fund Source	SCAG	Consultant	Consultant TC	Non-Profits/IHL	<u>Total</u>
Federal Other	36,305	497,500	0	0	533,805
TDA	206,202	0	0	0	206,202
Total	\$242,507	\$497,500	\$0	\$0	\$740,007

PREVIOUS ACCOMPLISHMENTS

RFP developed and released. Guidelines for Go Human Grants developed. Participated in community traffic safety events.

OBJECTIVES

Improve traffic safety across the region through trainings, local community engagement and technical assistance by September 30, 2024.





STEPS AND PRODU	CIS	S
-----------------	-----	---

Step No	Step Description	Work Type	Start Date	End Date
1	Manage procurement , consultants, and project.	Staff/Consultant	10/01/2023	09/30/2024
2	Plan and implement community grants program co-branding, and Kit of Parts demonstrations.	Staff/Consultant	10/01/2023	09/30/2024
3	Manage brand research and refresh activities.	Consultant	10/01/2023	09/30/2024

Product No	Product Description	Completion Date
1	Complete streets demonstrations and co-branding final report and documentation.	09/30/2024
2	Community grants final reports and documentation.	09/30/2024
3	Brand research and refresh final report and recommendations.	09/30/2024

TASK: **225.3564.20** TASK BUDGET: \$47,958

TASK NAME: SCAG Transportation Safety Predictive Modeling and Analysis Platform

Carryover
☐ PROJECT MANAGER: Michael Gainor

SUMMARY OF PROJECT TASK EXPENDITURES

Category	SCAG	Consultant	Consultant TC	Non-Profits/IHL	<u>Total</u>
Salary	2,330	0	0	0	2,330
Benefits	1,516	0	0	0	1,516
Indirect Cost	5,712	0	0	0	5,712
Printing	800	0	0	0	800
Other	600	0	0	0	600
Consultant	0	37,000	0	0	37,000
Total	\$10,958	\$37,000	\$0	\$0	\$47,958





SUMMARY OF PROJECT TASK REVENUES

Fund Source	SCAG	Consultant	Consultant TC	Non-Profits/IHL	<u>Total</u>
Federal Other	10,958	37,000	0	0	47,958
Total	\$10,958	\$37,000	\$0	\$0	\$47,958

PREVIOUS ACCOMPLISHMENTS

Development of scope of work and release of Request for Proposals (RFP) in support of development of a regional transportation safety data analysis and predictive modeling platform.

OBJECTIVES

This effort seeks to develop the capacity for local agencies to access the data resources necessary to implement targeted safety investments, interventions, and plans based on observed high-quality data and emergent safety performance trends, as well as through the proactive assessment of high safety risk locations. SCAG is well-positioned to develop and provide technical assistance to local jurisdictions to ensure all communities have access to region-wide safety planning resources under the framework of the Regional Data Platform (RDP) and Local Information Services Program, including the recently developed SCAG Regional Safety Dashboard.

Step No	Step Description	Work Type	Start Date	End Date
1	Hold project kick-off.	Staff/Consultant	10/01/2023	09/30/2024
2	Procure proprietary real-time traffic data licensing.	Consultant	10/01/2023	09/30/2024
3	Outreach to regional stakeholders & safety planning agencies to solicit input on platform development & provide training.	Staff/Consultant	10/01/2023	09/30/2024
4	Develop web-based platform to house traffic safety data & conduct analysis.	Staff/Consultant	10/01/2023	09/30/2024
5	Develop predictive modeling component & integrate into regional safety data analysis platform.	Staff/Consultant	10/01/2023	09/30/2024
6	Develop platform instructional materials.	Staff/Consultant	10/01/2023	09/30/2024





Product No	Product Description	Completion Date
1	Project kick-off meeting agenda, meeting notes, presentation materials, & participation list.	09/30/2024
2	Documents related to the licensing agreement between the traffic data vendor and SCAG.	09/30/2024
3	Stakeholder outreach event agendas, comment summaries, meeting notes, presentation materials, & participation lists.	09/30/2024
4	Technical report describing the specifications & data elements of the regional transportation safety data analysis platform.	09/30/2024
5	Technical memorandum detailing the operation and maintenance of the predictive modeling component of the regional safety data platform.	09/30/2024
6	Publication of regional safety data platform factsheet, training materials, & comprehensive user guide.	09/30/2024

PROJECT: Safe Streets and Roads for All

DEPARTMENT NAME: 416 - Planning Strategy

MANAGER: Frank Wen TOTAL BUDGET: \$12,000,000

PROJECT DESCRIPTION

Improve traffic safety across the region through the development of a Regional Safety Action Plan, local community engagement and technical assistance through the Go Human program, and quick-build demonstration projects through a 5-year implementation period.

TASK: **225.4955.01** TASK BUDGET: \$12,000,000

TASK NAME: Safe Streets and Roads for All

Carryover

Ongoing

PROJECT MANAGER: Andres Carrasquillo

SUMMARY OF PROJECT TASK EXPENDITURES

Category	SCAG	Consultant	Consultant TC	Non-Profits/IHL	<u>Total</u>
Travel	13,000	0	0	0	13,000
Other	3,176,098	0	0	0	3,176,098
Consultant	0	8,810,902	0	0	8,810,902
Total	\$3,189,098	\$8,810,902	\$0	\$0	\$12,000,000





SUMMARY OF PROJECT TASK REVENUES

Fund Source	SCAG	Consultant	Consultant TC	Non-Profits/IHL	<u>Total</u>
Federal Other	3,189,098	8,810,902	0	0	12,000,000
Total	\$3,189,098	\$8,810,902	\$0	\$0	\$12,000,000

PREVIOUS ACCOMPLISHMENTS

OBJECTIVES

Improve traffic safety across the region through the development of a Regional Safety Action Plan, local community engagement and technical assistance through the Go Human program, and quick-build demonstration projects through a 5-year implementation period.

Step No	Step Description	Work Type	Start Date	End Date
1	Develop Regional Safety Action Plan and perform updates and assessment.	Staff/Consultant	12/01/2024	12/01/2029
2	Plan and implement Go Human safety initiatives to inform Regional Safety Action Plan, including safety advertisements, community grants, and pop-up safety demonstrations.	Staff/Consultant	12/01/2024	12/01/2029
3	Implement ten (10) quick-build safety projects and conduct assessment.	Staff/Consultant	12/01/2024	12/01/2029

Product No	Product Description	Completion Date
1	Regional Safety Action Plan	12/01/2029
2	Go Human Traffic Safety Program	12/01/2029
3	Sustainable Communities Program - Quick-Build Safety Projects	12/01/2029





PROGRAM: 267 - Clean Cities Program

MANAGER: Philip Law TOTAL BUDGET: \$106,190

OBJECTIVE

Administer the U.S. Department of Energy (DOE) Clean Cities Program for the SCAG Clean Cities Coalition, including performing outreach and marketing in support of expanding alternative fuels in the SCAG region. Partner with public and private entities to displace petroleum gasoline use by encouraging purchase of alternative vehicles, increasing efficiency of existing fleet vehicles, and reduction of vehicle miles traveled (VMT).

PROJECT: Clean Cities Coalition

DEPARTMENT NAME: 417 - Mobility Planning and Goods Movement Dept.

MANAGER: Philip Law TOTAL BUDGET: \$106.190

PROJECT DESCRIPTION

Administer The SCAG Clean Cities Coalition Program under a grant from the U.S. Department of Energy (DOE).

TASK: 267.1241.04 TASK BUDGET: \$106,190

TASK NAME: SCAG and DOE/NETL Clean Cities Coalition Coordination

Carryover
☐ PROJECT MANAGER: Marisa Laderach

SUMMARY OF PROJECT TASK EXPENDITURES

Category	SCAG	Consultant	Consultant TC	Non-Profits/IHL	<u>Total</u>
Salary	22,717	0	0	0	22,717
Benefits	14,774	0	0	0	14,774
Indirect Cost	55,699	0	0	0	55,699
Travel	7,000	0	0	0	7,000
Other	6,000	0	0	0	6,000
Total	\$106,190	\$0	\$0	\$0	\$106,190





SUMMARY OF PROJECT TASK REVENUES

Fund Source	SCAG	Consultant	Consultant TC	Non-Profits/IHL	<u>Total</u>
Federal Other	106,190	0	0	0	106,190
Total	\$106,190	\$0	\$0	\$0	\$106,190

PREVIOUS ACCOMPLISHMENTS

Factsheet released and disseminated. Quarter coordination meetings.

OBJECTIVES

Coordinate and promote the efforts of the Department of Energy (DOE) Clean Cities Program and fulfill all DOE Clean Cities Program requirements. Coordinate with and support alternative fuel vehicle stakeholders in the region.

Step No	Step Description	Work Type	Start Date	End Date
1	Plan and execute the required number of stakeholder meetings and events to further the goals of the Clean Cities Program.	Staff	04/01/2024	03/31/2025
2	Conduct a quarterly alternative fuels survey and submit results to DOE.	Staff	04/01/2024	03/31/2025
3	Participate in required Clean Cities conferences, seminars and training sessions.	Staff	04/01/2024	03/31/2025
4	Conduct an annual survey of members and stakeholders on alternative fuels in the SCAG region.	Staff	04/01/2024	03/31/2025
5	Conduct outreach and education activities to keep stakeholders informed.	Staff	04/01/2024	03/31/2025
6	Interact with Clean Cities Stakeholders.	Staff	04/01/2024	03/31/2025

Product No	Product Description	Completion Date
1	SCAG Clean Cities Coalition training materials.	03/31/2025
2	Documentation required by the Clean Cities Program, including annual survey and annual project management plan.	03/31/2025



OWP Report

PROGRAM: 275 - Sustainable Communities Program

MANAGER: Frank Wen TOTAL BUDGET: \$5,286,226

OBJECTIVE

The Sustainable Communities Program (SCP) is a proven, recognized and effective framework for deploying essential planning resources throughout the SCAG region. This collaborative initiative provides assistance to local jurisdictions to coordinate sustainable transportation, land use and regional policies and issues in local planning. The SCP seeks to provide needed planning resources to local jurisdictions for active transportation and multimodal planning efforts, sustainability, land use and planning for affordable housing; develop local plans that support the implementation of key strategies and goals outlined in Connect SoCal, the 2024 RTP/SCS; and increase the region's competitiveness for federal and state funds. In FY25, this also includes planning for mobility as a service as well as reconnecting communities previously divided by highway or railway facilities. The SCP aims to address and ensure health and equity in regional land use and transportation planning and to close the gap of racial injustice and better serve our communities of color. The program seeks planning solutions to local growth challenges and results in strategies that promote local and regional sustainability through the integration of transportation and land use, with particular focus on developing and practical strategies to reduce greenhouse gases. It will continue to be a critical tool in achieving SB 375 targets and other State goals aimed at reducing GHG emissions.

PROJECT: Sustainability Planning Grant Program

DEPARTMENT NAME: 416 - Planning Strategy

MANAGER: Frank Wen TOTAL BUDGET: \$2,399,222

PROJECT DESCRIPTION

The Sustainability Communities Program encourages and empowers local jurisdictions, CTCs, transit agencies and COGs to plan for sustainable development. Three main categories are (1) Integrated Land Use, (2) Active Transportation, and (3) Green Region Initiative. Each category has specific planning objectives. Overarching goals include integration of land use planning with transportation investments and reduced GHG emissions.

TASK: 275.4823.08 TASK BUDGET: \$1,834,442

TASK NAME: Connect SoCal Implementation Call for Projects (SCP Call 4) (FY24 SB 1 Formula)

Carryover Ongoing PROJECT MANAGER: Julia Lippe-Klein





Category	SCAG	Consultant	Consultant TC	Non-Profits/IHL	<u>Total</u>
Salary	7,433	0	0	0	7,433
Benefits	4,834	0	0	0	4,834
Indirect Cost	18,224	0	0	0	18,224
Consultant	0	1,800,000	0	0	1,800,000
In-Kind Commits	3,951	0	0	0	3,951
Total	\$34,442	\$1,800,000	\$0	\$0	\$1,834,442

SUMMARY OF PROJECT TASK REVENUES

Fund Source	SCAG	Consultant	Consultant TC	Non-Profits/IHL	<u>Total</u>
TDA	30,491	206,460	0	0	236,951
SB1 Formula	0	1,593,540	0	0	1,593,540
In-Kind Commits	3,951	0	0	0	3,951
Total	\$34,442	\$1,800,000	\$0	\$0	\$1,834,442

PREVIOUS ACCOMPLISHMENTS

SCP Call development.

OBJECTIVES

To support the Sustainable Communities Program Connect Socal 2024 Call for Projects (Call 4: Civic Engagement, Equity & Environmental Justice). The Sustainable Communities Program is a proven, recognized and effective framework for deploying essential planning resources throughout the SCAG region. It will continue to be a critical tool in achieving SB 375 targets and other State goals aimed at reducing GHG emissions. The SCP provides jurisdictions with resources to develop and update local plans and other programs and activities that support State priorities, reduce vehicle miles traveled (VMT), and advance the region's Sustainable Communities Strategy (SCS). Consultant category may include consultants as well as local governments, non-profits, and/or other partner agencies that would receive funding through a competitive call process and the partner agency information will be reported through the OWP progress report.





	Λ Λ Π \square		$\Delta \pi \Delta$
	Δ N \Box		
STEPS			\cup \cup

Step No	Step Description	Work Type	Start Date	End Date
1	Manage and coordinate consultant work for SCP CEEEJ projects including preparation of scope of work, monitoring project budget and schedule.	Staff	07/01/2024	02/28/2026
2	Complete local projects that showcase the local and regional benefits of sustainable planning and support Connect SoCal and other regional policies.		07/01/2024	02/28/2026

Product No	Product Description	Completion Date
1	Project materials for Civic Engagement, Equity & Environmental Justice (2020 Sustainable Communities Program Call 4 / SB 1)	02/28/2026

TASK: **275.4823.09** TASK BUDGET: \$564,780

TASK NAME: 2024 Sustainable Communities Program (FY25 SB 1 Formula)

Carryover

Ongoing

PROJECT MANAGER: Julia Lippe-Klein

SUMMARY OF PROJECT TASK EXPENDITURES

Category	SCAG	Consultant	Consultant TC	Non-Profits/IHL	<u>Total</u>
Consultant	0	564,780	0	0	564,780
Total	\$0	\$564,780	\$0	\$0	\$564,780

SUMMARY OF PROJECT TASK REVENUES

Fund Source	SCAG	Consultant	Consultant TC	Non-Profits/IHL	<u>Total</u>
TDA	0	64,780	0	0	64,780
SB1 Formula	0	500,000	0	0	500,000
Total	\$0	\$564,780	\$0	\$0	\$564,780

PREVIOUS ACCOMPLISHMENTS

This is a new task in FY25 OWP.





OBJECTIVES

Develop and implement a Call for Projects in alignment with the goals and policy direction of the adopted Connect SoCal to support implementation of shared regional planning goals and meet the needs of local communities.

STEPS AND PRODUCTS

Step No	Step Description	Work Type	Start Date	End Date
1	Manage and coordinate consultant work for 2024 SCP Call, including scope of work development, monitoring project budget and schedule.	Consultant	07/01/2024	02/28/2027
2	Complete local projects that showcase the local and regional benefits of sustainable planning and support Connect SoCal and other regional policies.		07/01/2024	02/28/2027

Product No	Product Description	Completion Date
1	Project materials for 2024 SCP Call.	02/28/2027

PROJECT: Sustainable Communities Program (SCP) - Project Delivery

DEPARTMENT NAME: 405 - Office of Planning Administration

MANAGER: Marco Anderson TOTAL BUDGET: \$723,792

PROJECT DESCRIPTION

This task is to manage and oversee the delivery of SCP Grant (SB 1 Planning Grant) funded projects.

TASK: **275.4882.03** TASK BUDGET: \$282,391

TASK NAME: Sustainable Communities Program (SCP) - Project Delivery (FY24 SB 1 Formula)

Carryover Ongoing PROJECT MANAGER: Megan Dearing

SUMMARY OF PROJECT TASK EXPENDITURES

Category	SCAG	Consultant	Consultant TC	Non-Profits/IHL	<u>Total</u>
Other	250,000	0	0	0	250,000
In-Kind Commits	32,391	0	0	0	32,391
Total	\$282,391	\$0	\$0	\$0	\$282,391



OWP Report FY 2024 - 2025

SUMMARY OF PROJECT TASK REVENUES

Fund Source	SCAG	Consultant	Consultant TC	Non-Profits/IHL	<u>Total</u>
SB1 Formula	250,000	0	0	0	250,000
In-Kind Commits	32,391	0	0	0	32,391
Total	\$282,391	\$0	\$0	\$0	\$282,391

PREVIOUS ACCOMPLISHMENTS

Supported Call 4 Call for Projects. Supported project managers with procurement for Calls 1-3 projects working their way through the program pipeline. Managed tools for tracking project status, including new excel tracking sheet for project status, along with a new spending tracking sheet. Began providing quarterly Technical Assistance Portfolio Delivery reports to planning and agency leadership.

OBJECTIVES

This task will support the implementation of the Sustainability Communities Program (SCP) Calls for projects and other local assistance projects that SCAG engages in. The Program serves as the primary funding vehicle where SCAG partners with local agencies to implement the goals, objectives and strategies outlined in Connect SoCal, and achieve an integrated regional development pattern that reduces greenhouse gas (GHG) emissions and Vehicle Miles Traveled (VMT), facilitates housing production, and promotes healthy, connected communities. The program delivery entails creation of tools and resources to ensure timely completion of the projects, as well as adherence to funding guidelines. This also includes the time spent by staff in providing technical assistance to the projects under the SCP program.

Step No	Step Description	Work Type	Start Date	End Date
1	Coordinate with project sponsors and project managers to guide the projects.	Staff	07/01/2023	06/30/2024
2	Facilitate discussion with PMs to integrate with SCAG planning priorities.	Staff	07/01/2023	06/30/2024
3	Manage execution of deliverables and schedule.	Staff	07/01/2023	06/30/2024

Product No	Product Description	Completion Date
1	Presentations, notes, memos and reports related to budget, schedule, and project delivery for SCP and other local assistance programs.	06/30/2024

1	Presentations, notes, memos and reports related to budget, schedule, and project delivery for SCP and other local assistance programs.			06/30/2024
TASK: TASK NAME	75.4882.04 ustainable Comi	munities	TASK BUDGET: Program (SCP) - Project Delivery (FY)	\$441,401 25 SB 1 Formula)
Carryover	Ongoing		PROJECT MANAGER: Megan Deari	ng





Category	SCAG	Consultant	Consultant TC	Non-Profits/IHL	<u>Total</u>
Salary	95,258	0	0	0	95,258
Benefits	61,951	0	0	0	61,951
Indirect Cost	233,563	0	0	0	233,563
In-Kind Commits	50,629	0	0	0	50,629
Total	\$441,401	\$0	\$0	\$0	\$441,401

SUMMARY OF PROJECT TASK REVENUES

Fund Source	SCAG	Consultant	Consultant TC	Non-Profits/IHL	<u>Total</u>
SB1 Formula	390,772	0	0	0	390,772
In-Kind Commits	50,629	0	0	0	50,629
Total	\$441,401	\$0	\$0	\$0	\$441,401

PREVIOUS ACCOMPLISHMENTS

This is a new task in FY25.

OBJECTIVES

This task is a continuation of 275.4882.03 and will support the implementation of the Sustainability Communities Program (SCP) Calls for projects and other local assistance projects that SCAG engages in. The program serves as the primary funding vehicle where SCAG partners with local agencies to implement the goals, objectives and strategies outlined in Connect SoCal 2024, and achieve an integrated regional development pattern that reduces greenhouse gas (GHG) emissions and Vehicle Miles Traveled (VMT), facilitates housing production, and promotes healthy, connected communities. The program delivery entails creation of tools and resources to ensure timely completion of the projects, as well as adherence to funding guidelines. This also includes the time spent by staff in providing technical assistance to the projects under the SCP program.





STED	C VVIL		DUCTS	٩
SIEF	O AINL	FRU	בו טטעי	פ

Step No	Step Description	Work Type	Start Date	End Date
1	Coordinate with project sponsors and project managers to guide the projects.	Staff	07/01/2024	06/30/2026
2	Facilitate discussion with PMs to integrate with SCAG planning priorities.	Staff	07/01/2024	06/30/2026
3	Manage execution of deliverables and schedule.	Staff	07/01/2024	06/30/2026

Product No	Product Description	Completion Date
1	SCP project tracking across several calls, past and future, virtual mapping tool for stakeholder use, regular quarterly, annual, and other reports prepared for leadership and external parties as requested.	06/30/2026

PROJECT: Sustainable Communities Program - 2020 Call 1 (FY22 SB 1 Formula)

DEPARTMENT NAME: 417 - Mobility Planning and Goods Movement Dept.

MANAGER: Philip Law TOTAL BUDGET: \$1,597,212

PROJECT DESCRIPTION

The Sustainable Communities Program Active Transportation & Safety Category (SCP-ATS) will support planning and quick build projects that would result in increased rates of walking and biking, promote traffic safety, expand opportunities for multimodal transportation options, and better position local jurisdictions to be competitive for implementation funds. Project categories include Active Transportation Plans, Safety Plans, Network Visioning and Implementation, and Quick Build projects.

TASK: **275.4892.02** TASK BUDGET: \$1,597,212

TASK NAME: Sustainable Communities Program - 2020 Call 1 (ATP Cycle 5)

Carryover
☐ PROJECT MANAGER: Rachel Om

SUMMARY OF PROJECT TASK EXPENDITURES

Category	SCAG	Consultant	Consultant TC	Non-Profits/IHL	<u>Total</u>
Salary	27,678	0	0	0	27,678
Benefits	18,001	0	0	0	18,001
Indirect Cost	67,863	0	0	0	67,863
Consultant	0	1,483,670	0	0	1,483,670
Total	\$113,542	\$1,483,670	\$0	\$0	\$1,597,212





SUMMARY OF PROJECT TASK REVENUES

Fund Source	SCAG	Consultant	Consultant TC	Non-Profits/IHL	<u>Total</u>
TDA	113,542	0	0	0	113,542
State Other	0	1,483,670	0	0	1,483,670
Total	\$113,542	\$1,483,670	\$0	\$0	\$1,597,212

PREVIOUS ACCOMPLISHMENTS

Completed Banning Active Transportation Plan and Lynwood Safe Routes to School Plan. All other projects are underway.

OBJECTIVES

The Sustainable Communities Program Active Transportation & Safety Category (SCP-ATS) will support planning and quick build projects that would result in increased rates of walking and biking, promote traffic safety, expand opportunities for multimodal transportation options, and better position local jurisdictions to be competitive for implementation funds. Project categories include Active Transportation Plans, Safety Plans, Network Visioning and Implementation, and Quick Build projects.

STEPS AND PRODUCTS

Step No	Step Description	Work Type	Start Date	End Date
1	Manage and coordinate consultant work including preparation of scope of work monitoring project budget and schedule.	Staff	07/01/2021	12/30/2025
2	Complete local Active Transportation & Safety Planning projects that showcase the local and regional benefits of sustainable planning and support Connect SoCal and other regional policies.	Consultant	07/01/2021	06/30/2025

Product No	•	Completion Date
1	Project materials for Active Transportation & Safety Planning projects (2020 Sustainable Communities Program Call 1)	12/30/2025

PROJECT: Mobility as a Service (MaaS) and Transit Pilot Feasibility (FY 23 SB 1 Formula)

DEPARTMENT NAME: 417 - Mobility Planning and Goods Movement Dept.

MANAGER: Philip Law TOTAL BUDGET: \$70,000

PROJECT DESCRIPTION

Assess the feasibility of implementing Mobility as a Service (MaaS) and related transit pilots within the SCAG region, including identification of challenges and opportunities, and develop a strategic program for MaaS and related transit pilot demonstrations.





TASK: **275.4893.01** TASK BUDGET: \$70,000

TASK NAME: Mobility as a Service (MaaS) and Transit Pilot Feasibility (FY 23 SB 1 Formula)

Carryover 🗹 Ongoing 🗆 PROJECT MANAGER: Priscilla Freduah-Agyemang

SUMMARY OF PROJECT TASK EXPENDITURES

Category	SCAG	Consultant	Consultant TC	Non-Profits/IHL	<u>Total</u>
Consultant	0	70,000	0	0	70,000
Total	\$0	\$70,000	\$0	\$0	\$70,000

SUMMARY OF PROJECT TASK REVENUES

Fund Source	SCAG	Consultant	Consultant TC	Non-Profits/IHL	<u>Total</u>
TDA	0	8,029	0	0	8,029
SB1 Formula	0	61,971	0	0	61,971
Total	\$0	\$70,000	\$0	\$0	\$70,000

PREVIOUS ACCOMPLISHMENTS

SCAG staff included a mobility hubs strategy in Connect SoCal 2024. To advance this strategy, in FY24, SCAG staff secured consultant support to develop mobility hub design and implementation guidance. SCAG staff worked with a consultant to develop guidance to support locals as they implement mobility hubs across a variety of contexts (urban, suburban, rural). SCAG staff also worked to identify agencies to partner with on developing conceptual designs for mobility hubs using this guidance.

OBJECTIVES

Assess the feasibility of implementing Mobility as a Service and related transit pilots (e.g., mobility hubs) within the SCAG region, including identification of challenges and opportunities.

Step No	Step Description	Work Type	Start Date	End Date
1	Research best practices and policy and planning context. Consider case studies.	Consultant	02/28/2024	06/30/2024
2	Develop design and implementation guidance for mobility hubs.	Consultant	05/01/2024	08/31/2024
3	Provide training to locals on implementation guidance and consider priority projects for the region	Consultant	08/01/2024	02/28/2025



OWP Report

Product No	Product Description	Completion Date
1	Mobility Hub Design and Implementation Guidance	02/28/2025

PROJECT: Sustainable Communities Program - 2020 Call 3

DEPARTMENT NAME: 417 - Mobility Planning and Goods Movement Dept.

MANAGER: Philip Law TOTAL BUDGET: \$100,000

PROJECT DESCRIPTION

The Smart Cities & Mobility Innovations Call supports the implementation of three Connect SoCal Key Connections: Smart Cities & Job Centers, Go Zones, and Shared Mobility/Mobility as a Service. These Key Connections focus on advancing expanded mobility ecosystems and management strategies using innovative policy and/or technology to realize regional planning goals. Resources through this Call for Applications will support local jurisdictions to use technology and innovation to improve the efficiency and performance of the transportation system by implementing curb space management measures that encourage shared modes, manage parking effectively, and support commerce and the growth of housing and employment in job centers.

TASK: **275.4895.02** TASK BUDGET: \$100,000

TASK NAME: Sustainable Communities Program - 2020 Call 3 (FY23 SB 1 Formula)

Carryover Ongoing PROJECT MANAGER: Marisa Laderach

SUMMARY OF PROJECT TASK EXPENDITURES

Category	SCAG	Consultant	Consultant TC	Non-Profits/IHL	<u>Total</u>
Consultant	0	100,000	0	0	100,000
Total	\$0	\$100,000	\$0	\$0	\$100,000

SUMMARY OF PROJECT TASK REVENUES

Fund Source	SCAG	Consultant	Consultant TC	Non-Profits/IHL	<u>Total</u>
TDA	0	11,470	0	0	11,470
SB1 Formula	0	88,530	0	0	88,530
Total	\$0	\$100,000	\$0	\$0	\$100,000





PREVIOUS ACCOMPLISHMENTS

Seven of the eight SCP Call 3 projects have been implemented and completed. Of the seven, all three curb space projects, both of the parking projects, and two of three technology projects have concluded. Los Angeles, Long Beach, and Stanton (the three curb space projects) moved through their respective scopes of work to complete their data inventories, activity analyses, strategy and best practice development, and draft and final plan production. Desert Hot Springs and Garden Grove, the two parking projects, had completed analyses related to demand, data, and funding mechanisms as well as their draft and final reports. Lastly, the two technology projects were completed for Laguna Woods and Rialto. The Laguna Woods Mobility Technology Plan focused on data sharing, infrastructure, communications, and implementation, with a detailed concept of operations. The Rialto Smart Cities Plan for Warehousing had collected data, identified and prioritized technologies, conducted analyses related to barriers and feasibility, culminating in an action plan. The remaining project with San Gabriel Valley COG to analyze the GoSGV Regional E-Bike Share Program continues into FY25, but progress was made in FY24 to procure a consultant team and advance scope of work tasks.

OBJECTIVES

The Smart Cities & Mobility Innovations Call supports the implementation of three Connect SoCal Key Connections: Smart Cities & Job Centers, Go Zones, and Shared Mobility/Mobility as a Service. These Key Connections focus on advancing expanded mobility ecosystems and management strategies using innovative policy and/or technology to realize regional planning goals. Awarded local jurisdictions receive technical assistance to use technology and innovation to improve the efficiency and performance of the transportation system by implementing curb space management measures that encourage shared modes, manage parking effectively, and support commerce and the growth of housing and employment in job centers. The purpose of this task is to fully fund and complete the awarded projects. This task is a continuation of the program work under 275-4895.01.

STEPS AND PRODUCTS

Step No	Step Description	Work Type	Start Date	End Date
1	Manage and coordinate consultant work including preparation of scope of work, monitoring project budget and schedule.	Staff/Consultant	07/01/2022	02/28/2025
2	Complete local Smart Cities & Mobility Innovations Planning projects that showcase local and regional benefits and support Connect SoCal and other regional policies.	Staff/Consultant	07/01/2022	02/28/2025

Product No	Product Description	Completion Date
1	Final reports, plans, or studies for Smart Cities & Mobility Innovations projects (2020 Sustainable Communities Program Call 3)	02/28/2025

PROJECT: Highways to Boulevards Regional Study

DEPARTMENT NAME: 417 - Mobility Planning and Goods Movement Dept.

MANAGER: Philip Law TOTAL BUDGET: \$396,000

PROJECT DESCRIPTION

The Highways to Boulevards Regional Study will identify a path for communities to reknit by replacing aging highways with city streets that better fit the context of their surroundings. The study will identify and evaluate urban highways with the SCAG region, particularly those intersecting with Environmental Justice Areas, Disadvantaged Communities, and/or Communities of Concern, to identify candidates for conversion to city streets or "capping" projects.



OWP Report

TASK: **275.4923.01** TASK BUDGET: \$396,000

TASK NAME: Highways to Boulevards Regional Study (FY23 SB 1 Formula)

Carryover
☐ Ongoing ☐ PROJECT MANAGER: Hina Chanchlani

SUMMARY OF PROJECT TASK EXPENDITURES

Category	SCAG	Consultant	Consultant TC	Non-Profits/IHL	<u>Total</u>
Consultant	0	396,000	0	0	396,000
Total	\$0	\$396,000	\$0	\$0	\$396,000

SUMMARY OF PROJECT TASK REVENUES

Fund Source	SCAG	Consultant	Consultant TC	Non-Profits/IHL	<u>Total</u>
Federal Other	0	316,800	0	0	316,800
TDA	0	9,084	0	0	9,084
SB1 Formula	0	70,116	0	0	70,116
Total	\$0	\$396,000	\$0	\$0	\$396,000

PREVIOUS ACCOMPLISHMENTS

Kicked off Highways to Boulevards Regional Study and convened Project Advisory Committee. Developed the Study's Existing Conditions and Best Practices chapters.

OBJECTIVES

The Highways to Boulevards Regional Study will identify opportunities to reconnect communities by removing, retrofitting, or mitigating transportation facilities such as highways or railways that create barriers to community connectivity including to mobility, access, or economic development.





Step No	Step Description	Work Type	Start Date	End Date
1	Conduct stakeholder engagement	Consultant	11/14/2023	02/15/2025
2	Research best practices and policy & planning context (SB 1 Funded)	Consultant	11/14/2023	03/29/2024
3	Develop existing conditions assessment (SB 1 Funded)	Consultant	01/01/2024	05/30/2024
4	Identify and develop priority project recommendations.	Consultant	04/01/2024	01/30/2025
5	Develop local jurisdiction guidance.	Consultant	09/02/2024	12/30/2024
6	Develop draft and final report.	Consultant	09/02/2024	04/30/2025

Product No	Product Description	Completion Date
1	Stakeholder and public engagement plan	02/14/2025
2	Candidate corridor evaluation technical memorandum	01/30/2025
3	Local jurisdiction guidance (menu of options)	12/30/2024
4	Priority project analysis and concepts	01/30/2025
5	Draft and Final Report	04/30/2025
6	Draft and Final Best Practices and Existing Conditions Report (SB 1 Funded)	03/29/2024



OWP Report

PROGRAM: 280 - Future Communities Initiative

MANAGER: Hsi-Hwa Hu TOTAL BUDGET: \$253,319

OBJECTIVE

The Future Communities Initiative includes action items aimed at harnessing the power of new technologies, big data, open data as well as enhanced analytics to promote innovation in regional and local planning and reduce transportation demand. Tools and resources provided through the initiative will enable more informed regional and local policy making, increase the efficiency of public service delivery, and ensure the financial sustainability of future cities. The Future Communities Initiative will play a key role in reducing VMT and GHG emissions by modernizing regional land-use and transportation planning tools, fostering data-driven collaboration with SCAG's partner agencies, and providing local agencies with planning resources to pilot new technologies and initiatives to reduce travel demand.

PROJECT: Regional Data Platform

DEPARTMENT NAME: 425 - Modeling & Forecasting Dept.

MANAGER: Hsi-Hwa Hu TOTAL BUDGET: \$178,319

PROJECT DESCRIPTION

The foundation for a regional clearinghouse of public sector demographic, land-use, transportation, and public opinion data will be established. This will support regional and local planning for implementation of the SCS by (1) enhancing SCAG's existing data system capability to meet local needs for data-driven decision-making, government transparency, collaborative regional and community planning; (2) expanding SCAG's data infrastructure system, enhancing regional data standardization, performing best practices for improvements on data updates; and (3) improving system management, maintenance, and security in order to fully implement and facilitate the region's needs of open data, big data, and new technology utilization for data sharing and data visualization in innovative planning. This will result in an integrated data platform that supports the update of local general plans—including interactive dashboards that help local jurisdictions make decisions according to sustainability metrics included in SCAG's SCS.

TASK:		832.08		TASK BUDGET:	+ -, -
TASK NAME:	Regi	onal Data P	latform Ma	nagement and Enhancement (FY25	SB 1 Formula)
Carryover		Ongoing		PROJECT MANAGER: Jung Seo	



SUMMARY OF PROJECT TASK EXPENDITURES

Category	SCAG	Consultant	Consultant TC	Non-Profits/IHL	<u>Total</u>
Salary	22,297	0	0	0	22,297
Benefits	14,501	0	0	0	14,501
Indirect Cost	54,670	0	0	0	54,670
Consultant	0	75,000	0	0	75,000
In-Kind Commits	11,851	0	0	0	11,851
Total	\$103,319	\$75,000	\$0	\$0	\$178,319

SUMMARY OF PROJECT TASK REVENUES

Fund Source	SCAG	Consultant	Consultant TC	Non-Profits/IHL	<u>Total</u>
TDA	0	8,602	0	0	8,602
SB1 Formula	91,468	66,398	0	0	157,866
In-Kind Commits	11,851	0	0	0	11,851
Total	\$103,319	\$75,000	\$0	\$0	\$178,319

PREVIOUS ACCOMPLISHMENTS

This is a new task in FY25.

OBJECTIVES

The Regional Data Platform (RDP) is a platform for data sharing and collaboration between local and regional planning. The objective of this project task includes (1) existing RDP featured application enhancements based on user feedback, (2) data monitoring and updates for RDP Content Library and other RDP applications, and (3) collaboration with project managers and IT staff for the new RDP tool development and integration.

Step No	Step Description	Work Type	Start Date	End Date
1	Enhance existing RDP tools, modules and data.	Staff/Consultant	07/01/2024	06/30/2025
2	Support the new RDP tools and data development.	Staff/Consultant	07/01/2024	06/30/2025





Product No	Product Description	Completion Date
1	Documents and related materials of RDP tool/data development & enhancement	06/30/2025

PROJECT: Activity-Based Model (ABM) Development and Support (FY25 SB 1 Formula)

DEPARTMENT NAME: 425 - Modeling & Forecasting Dept.

MANAGER: Hsi-Hwa Hu TOTAL BUDGET: \$75,000

PROJECT DESCRIPTION

Enhance SCAG ABM to increase SCAG's ABM's responsiveness to infrastructure improvements, improve model run time efficiency.

TASK: **280.4945.01** TASK BUDGET: \$75,000

TASK NAME: Activity-Based Model (ABM) Development and Support (FY25 SB 1 Formula)

Carryover

Ongoing

PROJECT MANAGER: Bayarmaa Aleksandr

SUMMARY OF PROJECT TASK EXPENDITURES

Category	SCAG	Consultant	Consultant TC	Non-Profits/IHL	<u>Total</u>
Consultant	0	75,000	0	0	75,000
Total	\$0	\$75,000	\$0	\$0	\$75,000

SUMMARY OF PROJECT TASK REVENUES

Fund Source	SCAG	Consultant	Consultant TC	Non-Profits/IHL	<u>Total</u>
TDA	0	8,602	0	0	8,602
SB1 Formula	0	66,398	0	0	66,398
Total	\$0	\$75,000	\$0	\$0	\$75,000

PREVIOUS ACCOMPLISHMENTS

This is a new task in FY25.



OWP Report FY 2024 - 2025

OBJECTIVES

Prepare ABM for 2028 RTP/SCS. Continue ABM enhancement based on from peer review and internal evaluation. The improvement consists of 2 steps. In FY 25, i) Update key sub-models: vehicle ownership model, and mode choice, planning policy variable and ii) New household survey analyses and input data preparation

Step No	Step Description	Work Type	Start Date	End Date
1	Conduct literature review, data analyses	Consultant	07/01/2024	06/30/2025
2	Process Household travel survey files	Consultant	07/01/2024	06/30/2025
3	Conduct model estimation	Consultant	07/01/2024	06/30/2025
4	Update software	Consultant	07/01/2024	06/30/2025

Product No	Product Description	Completion Date
1	Final Household survey files	06/30/2025
2	Updated Model Software	06/30/2025
3	Technical memo	06/30/2025





PROGRAM: 290 - RESEARCH, PLANNING AND ENGAGEMENT FOR SUSTAINABLE COMMUNITIES

MANAGER: Ma'Ayn Johnson TOTAL BUDGET: \$8,202,611

OBJECTIVE

SCAG staff initiated the implementation of Connect SoCal immediately after its adoption, and has since launched research, planning and studies in preparation for the next plan, Connect SoCal 2024. Much of SCAG's research and planning is focused on reducing single occupancy vehicle trips and transportation related GHG through advancing mode shift, transportation demand management, operational efficiency, system accessibility, and integration of future transportation, employment and land use. Research is also focused on aligning land use and encouraging cities and counties to adopt land uses that promote growth in Connect SoCal identified Priority Growth Areas.

PROJECT: Mobility Innovations & Incentives – Revealed Preference Demonstration Study

DEPARTMENT NAME: 412 - Integrated Planning & Programming Dept.

MANAGER: Warren Whiteaker TOTAL BUDGET: \$1,097,309

PROJECT DESCRIPTION

A revealed preference demonstration experiment will be designed and executed integrating mobility choices and incentives to better understand the effectiveness of different TDM policies. This experiment will involve recruiting volunteers within various travel areas and using technology to assess the effectiveness of different TDM policies and mobility services. Before-and-after volunteer assessments will be conducted.

TASK: 290.4827.03 TASK BUDGET: \$1,097,309

TASK NAME: Mobility Innovations & Incentives Study

Carryover 🔽 Ongoing 🔽 PROJECT MANAGER: Annie Nam

SUMMARY OF PROJECT TASK EXPENDITURES

Category	SCAG	Consultant	Consultant TC	Non-Profits/IHL	<u>Total</u>
Salary	52,295	0	0	0	52,295
Benefits	34,011	0	0	0	34,011
Indirect Cost	128,223	0	0	0	128,223
Consultant	0	882,780	0	0	882,780
Total	\$214,529	\$882,780	\$0	\$0	\$1,097,309





SUMMARY OF PROJECT TASK REVENUES

Fund Source	SCAG	Consultant	Consultant TC	Non-Profits/IHL	<u>Total</u>
Federal Other	112,550	500,000	0	0	612,550
TDA	101,979	382,780	0	0	484,759
Total	\$214,529	\$882,780	\$0	\$0	\$1,097,309

PREVIOUS ACCOMPLISHMENTS

Research on integrating mobility choices and incentives to better understand the effectiveness of different policies and mobility services.

OBJECTIVES

A revealed preference demonstration experiment will be designed and executed integrating mobility choices and incentives to better understand the effectiveness of different policies. This experiment will involve recruiting volunteers within various travel areas and using technology to assess the effectiveness of different policies and mobility services.

This task includes CRP - Other Federal funding and steps/products are reflecting the multi-year effort.

Step No	Step Description	Work Type	Start Date	End Date
1	Research and design of revealed preference demonstration including technology assessment.	Staff/Consultant	07/01/2024	06/30/2025
2	Recruitment and assessment of volunteer respondents.	Consultant	07/01/2024	06/30/2025
3	Execution & Analysis of revealed preference demonstration.	Consultant	07/01/2024	06/30/2025
4	Develop Draft/Final Report	Consultant	07/01/2024	06/30/2025

Product No	Product Description	Completion Date
1	Draft final report	06/30/2025





PROJECT: Open Space Strategic Plan

DEPARTMENT NAME: 426 - Sustainable & Resilient Development Dept.

MANAGER: Ryan Wolfe TOTAL BUDGET: \$558,077

PROJECT DESCRIPTION

To implement key provisions of the Regional Transportation Plan and Sustainable Communities Strategy by crafting an Open Space and Natural Lands Mitigation Program. Continue to engage partners and stakeholders on potential approaches to prioritize Open Space resources in the SCAG region. Establish approaches to implement regional Open Space related policies and recommendations.

TASK: **290.4862.04** TASK BUDGET: \$60,000

TASK NAME: Regional Advance Mitigation and Conservation Planning (FY24 SB 1 Formula)

Carryover Ongoing PROJECT MANAGER: India Brookover

SUMMARY OF PROJECT TASK EXPENDITURES

Category	SCAG	Consultant	Consultant TC	Non-Profits/IHL	<u>Total</u>
Other	10,000	0	0	0	10,000
Consultant	0	50,000	0	0	50,000
Total	\$10,000	\$50,000	\$0	\$0	\$60,000

SUMMARY OF PROJECT TASK REVENUES

Fund Source	SCAG	Consultant	Consultant TC	Non-Profits/IHL	<u>Total</u>
TDA	10,000	5,735	0	0	15,735
SB1 Formula	0	44,265	0	0	44,265
Total	\$10,000	\$50,000	\$0	\$0	\$60,000

PREVIOUS ACCOMPLISHMENTS

Developed SoCal Greenprint Tool, created documentation of technical features, identified tool updates and provided user training for SCAG staff and stakeholders.



OWP Report FY 2024 - 2025

OBJECTIVES

Develop the SoCal Greenprint, an online regional environmental mapping tool that will support planners, conservation practitioners, developers, infrastructure agencies, and other stakeholders in integrating the protection of natural and agricultural resources into land use and infrastructure plans and avoid potential litigation by identifying and assessing environmental issues early in the planning process.

The final Greenprint tool and accompanying white paper will be used to help SCAG establish a Regional Advance Mitigation Program (RAMP), a goal included in the Sustainable Communities Strategy and its accompanying PEIR to help local jurisdictions identify areas well suited for conservation and mitigation opportunities.

Step No	Step Description	Work Type	Start Date	End Date
1	Develop Final Data Layer List	Consultant	07/01/2023	06/30/2024
2	Perform the tool development	Consultant	07/01/2023	06/30/2025
3	Develop Tool	Consultant	07/01/2023	06/30/2025
4	Documentation of Technical Features	Consultant	07/01/2023	06/30/2024
5	Tool Updates	Consultant	07/01/2023	06/30/2025
6	SoCal Greenprint Tool user training for SCAG Staff and stakeholders	Consultant	07/01/2023	06/30/2025
7	Stakeholder outreach	Staff/Consultant	07/01/2023	06/30/2024

Product No	Product Description	Completion Date
1	Screenshots and link to tool URL	06/30/2025
2	Document with guide to technical features	06/30/2025
3	Implementation report of proposed updates	06/30/2025
4	Training materials	06/30/2025
5	Outreach materials and presentations from outreach sessions	06/30/2025

5 Outreach materials and presentations from outreach sessions					06/30/2025
TASK: TASK NAME		290.4862.05	Mitigatio	TASK BUDGET: \$49 on and Conservation Planning (FY25 SE	98,077
TASK NAME	. г	Regional Advance	wiitigatic	on and Conservation Flamming (F125 SE	o i Formula)
Carryover		Ongoing		PROJECT MANAGER: India Brookover	





SUMMARY OF PROJECT TASK EXPENDITURES

Category	SCAG	Consultant	Consultant TC	Non-Profits/IHL	<u>Total</u>
Salary	107,489	0	0	0	107,489
Benefits	69,906	0	0	0	69,906
Indirect Cost	263,552	0	0	0	263,552
In-Kind Commits	57,130	0	0	0	57,130
Total	\$498,077	\$0	\$0	\$0	\$498,077

SUMMARY OF PROJECT TASK REVENUES

Fund Source	SCAG	Consultant	Consultant TC	Non-Profits/IHL	<u>Total</u>
SB1 Formula	440,947	0	0	0	440,947
In-Kind Commits	57,130	0	0	0	57,130
Total	\$498,077	\$0	\$0	\$0	\$498,077

PREVIOUS ACCOMPLISHMENTS

This is a new task in FY25 OWP.

OBJECTIVES

Provide technical assistance to support Regional Advanced Mitigation (RAMP) in the region & host convenings to help connect nascent RAMP efforts. The Regional Advance Mitigation Program (RAMP) is a strategy included in SCAG's 2024 RTP/SCS ("Connect SoCal") that would provide opportunities to identify potential environmental impacts from transportation projects early in the planning process and work with regulatory agencies to improve certainty, expedite project delivery and reduce permitting costs. The SCAG RAMP program would specifically help agencies identify and prioritize lands for conservation based on scientific data. Conservation of natural lands, as facilitated through RAMP prevents GHGs that would be generated by induced VMT should these lands be developed. This aligns with SB1 Sustainable Communities Grant objectives a) encourage local and regional multimodal and land use planning that furthers the region's RTP/SCS and b) contributes to the State's GHG reduction targets.





STEP	C VVI	D	\cup	CTC
SIEF	SAIN	D L V	ODO	CIS

Step No	Step Description	Work Type	Start Date	End Date
1	Host convenings	Staff	07/01/2024	06/30/2025
2	Provide technical assistance	Staff	07/01/2024	06/30/2025

Product No	Product Description	Completion Date
1	Convening and technical assistance summaries.	06/30/2025

PROJECT: Connect SoCal Implementation

DEPARTMENT NAME: 405 - Office of Planning Administration

MANAGER: Marco Anderson TOTAL BUDGET: \$2,060,764

PROJECT DESCRIPTION

This project will enable staff to identify meaningful ways to support implementation of Connect SoCal whether by adapting existing programs within SCAG or by supporting local jurisdictions in new ways. The framework produced will help to ensure a coordinated approach to implementation support.

TASK: 290.4871.04 TASK BUDGET: \$564,781

TASK NAME: Connect SoCal Implementation (FY24 SB 1 Formula)

Carryover

Ongoing PROJECT MANAGER: Marco Anderson

SUMMARY OF PROJECT TASK EXPENDITURES

Category	SCAG	Consultant	Consultant TC	Non-Profits/IHL	<u>Total</u>
Other	500,000	0	0	0	500,000
In-Kind Commits	64,781	0	0	0	64,781
Total	\$564,781	\$0	\$0	\$0	\$564,781





SUMMARY OF PROJECT TASK REVENUES

Fund Source	SCAG	Consultant	Consultant TC	Non-Profits/IHL	<u>Total</u>
SB1 Formula	500,000	0	0	0	500,000
In-Kind Commits	64,781	0	0	0	64,781
Total	\$564,781	\$0	\$0	\$0	\$564,781

PREVIOUS ACCOMPLISHMENTS

In FY24 the Assistant Planner Ltd Term cohort (formerly Jr. Planners) continued to provide substantial support to Connect SoCal Implementation efforts across the agency, including the Accelerated Electrification, Broadband planning, Environmental Justice & Equity, GIS, Go Human, Goods Movement, Performance Monitoring, and Priority Growth Area programs. Staff were assigned two-year projects within those subject areas such as coordinating working groups and conducted basic research and analysis. Implementation efforts across the agency, including the Accelerated Electrification, Environmental Justice & Equity, Go Human, Goods Movement, Modeling, Performance Monitoring, and Priority Growth Area programs. Staff were assigned two-year projects within those subject areas such as coordinating working groups and conducted basic research and analysis.

OBJECTIVES

This task will enable staff to support implementation of the 2024 Connect SoCal through existing programs within SCAG or by supporting local jurisdictions in implementing SCAG policies. Staff assigned to this task will be distributed throughout the agency to support research, data collection, analysis, outreach, and organizational support. Implementation programs with staff funded through this project include: resilience and climate adaption; Sustainable Communities Program (SCP); performance measures and monitoring; transportation safety programs; and implementation of sustainable development policies at the local level.

Step No	Step Description	Work Type	Start Date	End Date
1	Engage with internal and external stakeholders to assess successful implementation of Connect SoCal	Staff	07/01/2023	02/28/2026
2	Identify cross-sectional opportunities for linking plan implementation and research to development of Connect SoCal with an emphasis on equity, resilience and innovation	Staff	07/01/2023	02/28/2026
3	Conduct analysis to support Connect SoCal implementation projects	Staff	07/01/2023	02/28/2026

Product No	Product Description	Completion Date
1	Work plan for identifying new implementation priorities to connect approved Connect SoCal 2020, Connect SoCal 2024 (SCS) development and Connect SoCal visioning	02/28/2026
2	Connect SoCal 2024 implementation support projects and Connect SoCal 2024 (SCS) development projects (research, datasets, white papers, GIS products, and working group agendas)	02/28/2026



OWP Report

TASK: **290.4871.05** TASK BUDGET: \$1,495,983

TASK NAME: Connect SoCal Implementation (FY25 SB 1 Formula)

Carryover

Ongoing PROJECT MANAGER: Megan Dearing

SUMMARY OF PROJECT TASK EXPENDITURES

Category	SCAG	Consultant	Consultant TC	Non-Profits/IHL	<u>Total</u>
Salary	284,346	0	0	0	284,346
Benefits	184,925	0	0	0	184,925
Indirect Cost	697,191	0	0	0	697,191
Other	157,931	0	0	0	157,931
In-Kind Commits	171,590	0	0	0	171,590
Total	\$1,495,983	\$0	\$0	\$0	\$1,495,983

SUMMARY OF PROJECT TASK REVENUES

Fund Source	SCAG	Consultant	Consultant TC	Non-Profits/IHL	<u>Total</u>
SB1 Formula	1,324,393	0	0	0	1,324,393
In-Kind Commits	171,590	0	0	0	171,590
Total	\$1,495,983	\$0	\$0	\$0	\$1,495,983

PREVIOUS ACCOMPLISHMENTS

This task is new in FY25 OWP.

OBJECTIVES

This task will enable staff to support implementation of the 2024 Connect SoCal through existing programs within SCAG or by supporting local jurisdictions in implementing SCAG policies. Staff assigned to this task will be distributed throughout the agency to support research, data collection, analysis, outreach, and organizational support. Implementation programs with staff funded through this project include: resilience and climate adaptation; Sustainable Communities Program (SCP); performance measures and monitoring; transportation safety programs; and implementation of sustainable development policies at the local level.





STED	c a n d	DUCTS
OILI	O AIND	כו טטעי

Step No	Step Description	Work Type	Start Date	End Date
1	Engage with SCAG program leads and external stakeholders to further develop Connect SoCal 2024 implementation strategies.	Staff	07/01/2024	06/30/2026
2	Create workplans that support cross functional delivery of implementation actions for Connect SoCal 2024.	Staff	07/01/2024	06/30/2026
3	Conduct analysis and project support activities that supports Connect SoCal 2024 implementation projects and lays a foundation for early research in support of Connect SoCal 2028.	Staff	07/01/2024	06/30/2026

Product No	Product Description	Completion Date
1	Work plan for identifying new implementation priorities for the approved Connect SoCal 2024 (SCS) and development of Connect SoCal 2028	06/30/2026
2	Connect SoCal 2024 implementation support projects and Connect SoCal 2028 (SCS) development projects (research, datasets, white papers, GIS products, and working group agendas)	06/30/2026

PROJECT: Regional Resiliency Analysis

DEPARTMENT NAME: 426 - Sustainable & Resilient Development Dept.

MANAGER: Ryan Wolfe TOTAL BUDGET: \$316,707

PROJECT DESCRIPTION

Define "regional resilience", establish related goals and objectives, identify potential degree of disruptions to the region resulting from natural hazards, create a resilience framework for integration into the 2024 RTP/SCS

TASK: **290.4896.02** TASK BUDGET: \$170,000

TASK NAME: Regional Resiliency Analysis (FY23 SB 1 Formula)

Carryover
☐ PROJECT MANAGER: Sebastian Shetty

SUMMARY OF PROJECT TASK EXPENDITURES

Category	SCAG	Consultant	Consultant TC	Non-Profits/IHL	<u>Total</u>
Consultant	0	170,000	0	0	170,000
Total	\$0	\$170,000	\$0	\$0	\$170,000



OWP Report FY 2024 - 2025

SUMMARY OF PROJECT TASK REVENUES

Fund Source	SCAG	Consultant	Consultant TC	Non-Profits/IHL	<u>Total</u>
TDA	0	19,499	0	0	19,499
SB1 Formula	0	150,501	0	0	150,501
Total	\$0	\$170,000	\$0	\$0	\$170,000

PREVIOUS ACCOMPLISHMENTS

Kicked off work on the Regional Resilience Framework, produced a summary of SCAG's resilience work and efforts to-date, and completed outreach and engagement with community-based organizations and one tribal nation to identify needs for underserved communities, as well as define "regional resilience".

OBJECTIVES

Define "regional resilience", establish related goals and objectives, identify potential degree of disruptions to the region resulting from natural hazards, create a resilience framework for integration into the 2024 & 2028 RTP/SCS.

Step No	Step Description	Work Type	Start Date	End Date
1	Develop final resilience indicators to prepare for and understand the impact of near- and long-term disruptions to the SCAG region	Consultant	07/01/2022	02/28/2025
2	Engage with key stakeholders and partners, including local jurisdictions, subregional agencies, and regional planning working groups, on resilience planning	Consultant	07/01/2022	02/28/2025
3	Review exploratory scenario scenarios and develop narratives in preparation for Connect SoCal 2024 & 2028 plan development	Consultant	07/01/2022	02/28/2025

Product No	Product Description	Completion Date
1	Final matrix of resilience indicators	02/28/2025
2	Summary of stakeholder outreach	02/28/2025
3	Final resilience data layers to be integrated into Connect SoCal 2024	02/28/2025

<u> </u>	Fillal lesii	Final resilience data layers to be integrated into Connect 30Cai 2024					
TASK:	290.4	1896.03		TASK BUDGET:	\$1	46,707	
TASK NAME	: Regi	onal Resilier	ncy Analys	sis (FY25 SB 1 Formula)			
Carryover		Ongoing		PROJECT MANAGER: Sebastian S	Shett	ty	





SUMMARY OF PROJECT TASK EXPENDITURES

Category	SCAG	Consultant	Consultant TC	Non-Profits/IHL	<u>Total</u>
Salary	800	0	0	0	800
Benefits	520	0	0	0	520
Indirect Cost	1,961	0	0	0	1,961
Consultant	0	143,000	0	0	143,000
In-Kind Commits	426	0	0	0	426
Total	\$3,707	\$143,000	\$0	\$0	\$146,707

SUMMARY OF PROJECT TASK REVENUES

Fund Source	SCAG	Consultant	Consultant TC	Non-Profits/IHL	<u>Total</u>
TDA	0	16,402	0	0	16,402
SB1 Formula	3,281	126,598	0	0	129,879
In-Kind Commits	426	0	0	0	426
Total	\$3,707	\$143,000	\$0	\$0	\$146,707

PREVIOUS ACCOMPLISHMENTS

New task in FY25 OWP.

OBJECTIVES

Define "regional resilience", establish related goals and objectives, identify potential degree of disruptions to the region resulting from natural hazards, create a resilience framework for integration into Connect SoCal 2024 and Connect SoCal 2028. Develop a Regional Resilience Framework and conduct an exploratory scenario planning exercise.





FY 2024 - 2025

STEPS	; VVID	DDC	יו וח	\cap TC
SILF	HIND	FIVO	יטעי	$\mathbf{c}_{1}\mathbf{c}_{2}$

Step No	Step Description	Work Type	Start Date	End Date
1	Review exploratory scenario scenarios and develop narratives in preparation for Connect SoCal 2028 plan development	Staff/Consultant	07/01/2024	06/30/2025
2	Engage with key stakeholders and partners, including local jurisdictions, subregional agencies, and regional planning working groups, on resilience planning	Staff/Consultant	07/01/2024	06/30/2025
3	Engage with internal and external stakeholders to research and develop resilience best practices, policies, and metrics	Staff/Consultant	07/01/2024	06/30/2025
4	Explore and develop strategies to address pressing issues and potential near- and long-term disruptions that may impact the SCAG region.	Staff/Consultant	07/01/2024	06/30/2025

Product No	Product Description	Completion Date
1	Summary of resilience policies, best practices, and metrics to support integration of resilience into SCAG program areas	06/30/2025
2	Summary of stakeholder outreach	06/30/2025
3	Summary of regional scenario planning workshop outcomes	06/30/2025

PROJECT: Civic Spark Climate Fellows

DEPARTMENT NAME: 426 - Sustainable & Resilient Development Dept.

MANAGER: Ryan Wolfe TOTAL BUDGET: \$272,057

PROJECT DESCRIPTION

Consistent with the PEIR Mitigation Measure (SMM GHG-1), update the Green Region Initiative web tool to illustrate local best practices in sustainability, and link stakeholders to counterparts with adopted policies. Also, provide support to SCAG's climate adaptation & mitigation work, including implementation of PEIR Mitigation Measures relating to agriculture, wildlife, resource conservation, and resilience.

TASK: **290.4913.02** TASK BUDGET: \$57,000

TASK NAME: Civic Spark Climate Fellows (FY24 SB 1 Formula)

Carryover

☐ PROJECT MANAGER: Sebastian Shetty





SUMMARY OF PROJECT TASK EXPENDITURES

Category	SCAG	Consultant	Consultant TC	Non-Profits/IHL	<u>Total</u>
Consultant	0	57,000	0	0	57,000
Total	\$0	\$57,000	\$0	\$0	\$57,000

SUMMARY OF PROJECT TASK REVENUES

Fund Source	SCAG	Consultant	Consultant TC	Non-Profits/IHL	<u>Total</u>
TDA	0	6,537	0	0	6,537
SB1 Formula	0	50,463	0	0	50,463
Total	\$0	\$57,000	\$0	\$0	\$57,000

PREVIOUS ACCOMPLISHMENTS

Climate Fellows presented to the Energy & Environment Committee on SCAG's new information resource, Climate Resilient Urban Forestry Best Practices and conducted research on issues related to drought to support implementation of SCAG's Climate Change Action and Water Action Resolutions.

OBJECTIVES

Provide support to SCAG's climate adaptation & mitigation work in fulfillment of SCAG's Climate Action Resolution, Water Action Resolution, and Connect SoCal including implementation of PEIR Mitigation Measures relating to agriculture, wildlife, resource conservation, and resilience. One activity will be providing staffing resource support to integrate water considerations into climate adaptation and transportation planning, through the study of pervious pavements and urban greening strategies. In completing these activities, the Fellows will work closely with SCAG staff to develop subject matter expertise and soft-skills in working within a local agency. Consultant category may include consultants as well as local governments, non-profits, and/or other partner agencies that would receive funding through a competitive call process and the partner agency information will be reported through the OWP progress report.

Step No	Step Description	Work Type	Start Date	End Date
1	Develop technical resources to support local agencies in climate adaptation and mitigation planning	Consultant	07/01/2023	09/30/2024
2	Conduct trainings and informational sessions on climate adaptation and mitigation tools and resources with SCAG staff and key stakeholders	Consultant	07/01/2023	09/30/2024

Product No	Product Description	Completion Date
1	Technical and informational resources for local agencies' climate adaptation and mitigation work	09/30/2024



OWP Report FY 2024 - 2025

TASK: 290.4913.03 TASK BUDGET: \$215,057

TASK NAME: Civic Spark Climate Fellows (FY25 SB 1 Formula)

Carryover

Ongoing

PROJECT MANAGER: Sebastian Shetty

SUMMARY OF PROJECT TASK EXPENDITURES

Category	SCAG	Consultant	Consultant TC	Non-Profits/IHL	<u>Total</u>
Salary	27,420	0	0	0	27,420
Benefits	17,833	0	0	0	17,833
Indirect Cost	67,230	0	0	0	67,230
Consultant	0	88,000	0	0	88,000
In-Kind Commits	14,574	0	0	0	14,574
Total	\$127,057	\$88,000	\$0	\$0	\$215,057

SUMMARY OF PROJECT TASK REVENUES

Fund Source	SCAG	Consultant	Consultant TC	Non-Profits/IHL	<u>Total</u>
TDA	0	10,094	0	0	10,094
SB1 Formula	112,483	77,906	0	0	190,389
In-Kind Commits	14,574	0	0	0	14,574
Total	\$127,057	\$88,000	\$0	\$0	\$215,057

PREVIOUS ACCOMPLISHMENTS

Task is new in FY25 OWP.

OBJECTIVES

Provide support to SCAG's climate adaptation & mitigation work in fulfillment of SCAG's Climate Action Resolution and Water Action Resolution. Civic Spark Fellows will be providing staffing resource support to help advance the goals of Connect SoCal—primarily in the areas of climate change mitigation and adaptation, resilience, and resource conservation. In completing these activities, the Fellows will work closely with SCAG staff to develop subject matter expertise and soft-skills in working within a local agency. Consultant category may include consultants as well as local governments, non-profits, and/or other partner agencies that would receive funding through a competitive call process and the partner agency information will be reported through the OWP progress report.





STEPS AND PRODUCTS

Step No	Step Description	Work Type	Start Date	End Date
1	Support SCAG's climate adaptation and mitigation work	Staff/Consultant	08/01/2024	09/30/2025
2	Support implementation of SCAG's Climate Change Action Resolution commitments through collaboration with SCAG staff and engagement with key stakeholders.	Staff/Consultant	08/01/2024	09/30/2025

Product No	Product Description	Completion Date
1	Technical and informational resources to support local agencies' climate adaptation and mitigation work and the implementation of SCAG's Climate Change Action Resolution.	09/30/2025
2	Summary of analysis, research, and work steps to support climate adaptation & resilience activities	09/30/2025

PROJECT: Land Use Alternatives Development

DEPARTMENT NAME: 426 - Sustainable & Resilient Development Dept.

MANAGER: Ryan Wolfe TOTAL BUDGET: \$411,130

PROJECT DESCRIPTION

Develop technical alternatives that can be utilized for the Program Environmental Impact Report to analyze the impacts of the Plan scenario to potential differing outcomes.

TASK: 290.4914.01 TASK BUDGET: \$300,000

TASK NAME: Land Use Alternatives Development (FY23 SB 1 Formula)

Carryover
☐ PROJECT MANAGER: Kimberly Clark

SUMMARY OF PROJECT TASK EXPENDITURES

Category	SCAG	Consultant	Consultant TC	Non-Profits/IHL	<u>Total</u>
Consultant	0	300,000	0	0	300,000
Total	\$0	\$300,000	\$0	\$0	\$300,000





SUMMARY OF PROJECT TASK REVENUES

Fund Source	SCAG	Consultant	Consultant TC	Non-Profits/IHL	<u>Total</u>
TDA	0	34,410	0	0	34,410
SB1 Formula	0	265,590	0	0	265,590
Total	\$0	\$300,000	\$0	\$0	\$300,000

PREVIOUS ACCOMPLISHMENTS

SCAG staff provided an update on work related to this project at the Energy & Environment Committee, and had an expert speaker provide an update on water supply, storage, nature-based solutions, and conservation practices in the region. In FY 24, Staff authored a SOW for Phase I of the project's white paper and conducted the procurement process. The consultant project is anticipated to begin in March, 2024.

OBJECTIVES

Engage with stakeholders to foster implementation and regional coordination on sustainable land use and transportation strategies identified in Connect SoCal 2024 that can promote water conservation, avoid flood hazards, and increase water supply to facilitate future sustainable development through groundwater recharge, conservation, water storage, and improved stormwater management. This project helps to fulfill SCAG's adopted Water Action Resolution.

STEPS AND PRODUCTS

Step No	Step Description	Work Type	Start Date	End Date
1	Develop SOW for study on sustainable transportation and land use strategies to encourage regional scale planning for improved water management	Consultant	11/01/2022	06/30/2024
2	Provide technical assistance to encourage regional-scale planning for permeable pavements, urban greening, and other land use and transportation strategies that support water quality & groundwater recharge	Consultant	11/01/2022	02/28/2025
3	Facilitate cooperation and information sharing regarding specific transportation alignments in flood-hazard zones and rights-of-way planning for RTP/SCS projects	Consultant	11/01/2022	02/28/2025

Product No	Product Description	Completion Date
1	SOW-sustainable land use and trans strategies for water & VMT reduction	02/28/2025
2	Technical assistance materials & engagement log	02/28/2025

TASK: 290.4914.02 TASK BUDGET: \$111,130

TASK NAME: Land Use Alternatives Development (FY25 SB 1 Formula)



OWP Report

Carryover ☐ Ongoing ☐ PROJECT MANAGER: Kimberly Clark

SUMMARY OF PROJECT TASK EXPENDITURES

Category	SCAG	Consultant	Consultant TC	Non-Profits/IHL	<u>Total</u>
Salary	23,983	0	0	0	23,983
Benefits	15,597	0	0	0	15,597
Indirect Cost	58,803	0	0	0	58,803
In-Kind Commits	12,747	0	0	0	12,747
Total	\$111,130	\$0	\$0	\$0	\$111,130

SUMMARY OF PROJECT TASK REVENUES

Fund Source	SCAG	Consultant	Consultant TC	Non-Profits/IHL	<u>Total</u>
SB1 Formula	98,383	0	0	0	98,383
In-Kind Commits	12,747	0	0	0	12,747
Total	\$111,130	\$0	\$0	\$0	\$111,130

PREVIOUS ACCOMPLISHMENTS

New task in FY25 OWP.

OBJECTIVES

Develop and promote local adoption and regional coordination on sustainable land use and transportation strategies for use in Connect SoCal 2024 that can promote water conservation, avoid flood hazards, and increase water supply to facilitate future sustainable development through groundwater recharge and improved storm-water management. This project helps to fulfill Connect SoCal PEIR Mitigation Measures and fulfill SCAG's anticipated Water Action Resolution. Overall, clean, safe, affordable, and reliable water supply is central to Southern California's people, economy, and natural systems and necessary to support the region's Forecasted Development Pattern at the center of Connect SoCal, and the associated sustainable transportation and land use strategies that help to reduce greenhouse gas emissions in accordance with requirements under SB 375. Further, SB 375 calls for reduced water usage and avoidance of flood hazards as a key requirement for transportation priority projects, and also that flood hazards (among other resource areas) shall be a factor in the development of SCAG's Sustainable Communities Strategy. Resilience of the region's water systems and supply is key to supporting the continuation of Southern California's quality of life, as well as the heartiness of current and future transportation investments that are often impacted by floods and extreme weather events, such as hurricanes or heavy downpours. This work will include interviews of transportation agencies and flood control districts, amongst others, to develop recommendations on SCAG's potential role to help address water issues in the context of sustainable and connected communities.





STEP	C VVIL		ווחו	\cap Te
SIEF	S AINL	TO	יטטי	\cup \cup

Step No	Step Description	Work Type	Start Date	End Date
1	Initiate study on sustainable transportation and land use strategies to encourage regional scale planning for improved water management	Staff	07/01/2024	06/30/2025
2	Provide technical assistance to encourage regional-scale planning for permeable pavements, urban greening, and other land use and transportation strategies that support water quality & groundwater recharge	Staff	07/01/2024	06/30/2025
3	Facilitate cooperation and information sharing regarding specific transportation alignments in flood-hazard zones and rights-of-way planning for RTP/SCS projects	Staff	07/01/2024	06/30/2025

Product No	Product Description	Completion Date
1	Sustainable land use and transportation strategies for water & VMT reduction	06/30/2025
2	Technical assistance materials & engagement log.	06/30/2025

PROJECT: Connect SoCal - Development of Land Use Strategies

DEPARTMENT NAME: 426 - Sustainable & Resilient Development Dept.

MANAGER: Ryan Wolfe TOTAL BUDGET: \$982,179

PROJECT DESCRIPTION

Development and refinement of prospective land use strategies for the draft and final Connect SoCal 2024.

TASK: **290.4915.02** TASK BUDGET: \$50,000

TASK NAME: Connect SoCal - Development of Land Use Strategies (FY24 SB 1 Formula)

Carryover
☐ PROJECT MANAGER: Grieg Asher

SUMMARY OF PROJECT TASK EXPENDITURES

Category	SCAG	Consultant	Consultant TC	Non-Profits/IHL	<u>Total</u>
Consultant	0	50,000	0	0	50,000
Total	\$0	\$50,000	\$0	\$0	\$50,000



OWP Report

SUMMARY OF PROJECT TASK REVENUES

Fund Source	SCAG	Consultant	Consultant TC	Non-Profits/IHL	<u>Total</u>
TDA	0	5,735	0	0	5,735
SB1 Formula	0	44,265	0	0	44,265
Total	\$0	\$50,000	\$0	\$0	\$50,000

PREVIOUS ACCOMPLISHMENTS

Staff developed land use policies and implementation strategies in Connect SoCal 2024, and engaged with stakeholders to respond to questions and comments to finalize the Plan.

OBJECTIVES

The Land Use Strategies task will allow staff to implement regional planning policies and implementation strategies for activities that support local adoption of best practices around 15-minute communities to support communities across the region to utilize this concept and to inform the framing for a future call for projects. The land use strategies included in Connect SoCal, including 15-minute communities, will promote efficient land use, such as improving multimodal services or access, as well as VMT or GHG reductions. A 15-minute community is one in which you can access all of your most basic, day-to-day needs within a 15-minute walk or bike ride of your home. For SCAG's purposes, the 15-minute community includes access to day to day needs through a range of mobility options that create opportunities to reduce single occupant vehicle trips. It is an aspirational framework for making our cities more inclusive, more equitable, and thereby more effective. The 15-minute community concept has been included in Connect because the concept can apply broadly to many types of communities across the SCAG region and touches on a number of land use and policy goals integral to realizing the growth vision in Connect SoCal.

Step No	Step Description	Work Type	Start Date	End Date
1	Review and update FY23 prospective land use strategies for development into final Connect SoCal 2024 land use strategies.	Consultant	07/01/2023	06/30/2025

Product No	Product Description	Completion Date
1	Summary of land use strategies developed for ConnectSoCal 2024	06/30/2025
2	Outreach presentations	06/30/2025
3	Technical land use strategy analysis	06/30/2025

3	Tech	nical land use strategy	/ analysis	06/30/2025
TASK:		90.4915.03		TASK BUDGET: \$750,198
TASK NAME	: (Connect SoCal - D	evelopr	ment of Land Use Strategies (FY25 SB 1 Formula)
Carryover		Ongoing		PROJECT MANAGER: Grieg Asher





SUMMARY OF PROJECT TASK EXPENDITURES

Category	SCAG	Consultant	Consultant TC	Non-Profits/IHL	<u>Total</u>
Salary	118,737	0	0	0	118,737
Benefits	77,221	0	0	0	77,221
Indirect Cost	291,132	0	0	0	291,132
Consultant	0	200,000	0	0	200,000
In-Kind Commits	63,108	0	0	0	63,108
Total	\$550,198	\$200,000	\$0	\$0	\$750,198

SUMMARY OF PROJECT TASK REVENUES

Fund Source	SCAG	Consultant	Consultant TC	Non-Profits/IHL	<u>Total</u>
TDA	0	22,940	0	0	22,940
SB1 Formula	487,090	177,060	0	0	664,150
In-Kind Commits	63,108	0	0	0	63,108
Total	\$550,198	\$200,000	\$0	\$0	\$750,198

PREVIOUS ACCOMPLISHMENTS

New task in FY25 OWP.

OBJECTIVES

Development of non-PDA strategies, including designing a call-for-projects. This will be a staff-directed Consultant study which will use the 2024 Connect SoCal Land Use Technical Report and GHG modeling, as a base to develop a regional Call for Projects to give cities technical assistance, analysis and a set of new land-use strategies for communities in the region which are looking to reduce VMT while producing more housing. These goals are consistent with SB375 and SB1 objectives, and are consistent with the SCAG technical work over the past several RTP/SCS's.

Step No	Step Description	Work Type	Start Date	End Date
1	Development of best planning practices for non-PDA areas, including design of a call-for-projects	Staff/Consultant	07/01/2024	06/30/2025





Product No	Product Description	Completion Date
1	Strategic analysis/plan to help implement non-PDA strategies	06/30/2025

TASK: 290.4915.04 TASK BUDGET: \$181,981

TASK NAME: Connect SoCal-Development of 15-Minute Community Strategies (FY23 SB 1

Formula)

Carryover ☐ Ongoing ☐ PROJECT MANAGER: Grieg Asher

SUMMARY OF PROJECT TASK EXPENDITURES

Category	SCAG	Consultant	Consultant TC	Non-Profits/IHL	<u>Total</u>
Consultant	0	181,981	0	0	181,981
Total	\$0	\$181,981	\$0	\$0	\$181,981

SUMMARY OF PROJECT TASK REVENUES

Fund Source	SCAG	Consultant	Consultant TC	Non-Profits/IHL	<u>Total</u>
TDA	0	20,873	0	0	20,873
SB1 Formula	0	161,108	0	0	161,108
Total	\$0	\$181,981	\$0	\$0	\$181,981

PREVIOUS ACCOMPLISHMENTS

This is a new task in FY25.

OBJECTIVES

Development of implementation strategies for 15-minute communities, as outlined in Connect SoCal 2024.

Step No	Step Description	Work Type	Start Date	End Date
1	Develop & refine strategies to help implement 15-minute communities	Staff/Consultant	06/01/2024	02/28/2025
2	Conduct outreach activities	Staff/Consultant	06/01/2024	02/28/2025





Product No	Product Description	Completion Date
1	Report on implementation strategies for 15 minute communities	02/28/2025

PROJECT: Regional Advanced Mitigation Program Development

DEPARTMENT NAME: 426 - Sustainable & Resilient Development Dept.

MANAGER: Ryan Wolfe TOTAL BUDGET: \$31,101

PROJECT DESCRIPTION

Through engagement with stakeholders and in recognition of the Regional Advanced Mitigation Program (RAMP) policy framework, identify options for governance models for a regional RAMP in Southern California.

TASK: 290.4919.01 TASK BUDGET: \$31,101

TASK NAME: Regional Advanced Mitigation Program Development (FY23 SB 1 Formula)

Carryover
☐ PROJECT MANAGER: India Brookover

SUMMARY OF PROJECT TASK EXPENDITURES

Category	SCAG	Consultant	Consultant TC	Non-Profits/IHL	<u>Total</u>
Other	27,533	0	0	0	27,533
In-Kind Commits	3,568	0	0	0	3,568
Total	\$31,101	\$0	\$0	\$0	\$31,101

SUMMARY OF PROJECT TASK REVENUES

Fund Source	SCAG	Consultant	Consultant TC	Non-Profits/IHL	<u>Total</u>
SB1 Formula	27,533	0	0	0	27,533
In-Kind Commits	3,568	0	0	0	3,568
Total	\$31,101	\$0	\$0	\$0	\$31,101

PREVIOUS ACCOMPLISHMENTS

Facilitated Advisory Task Group for formation of SCAG RAMP Program, which informed the final RAMP Policy framework.





OBJECTIVES

Through engagement with stakeholders and in recognition of the Regional Advanced Mitigation Program (RAMP) policy framework, which implements the current Sustainable Communities Strategy, identify options for governance models for a regional RAMP in Southern California to help inform the future Sustainable Communities Strategy.

SCAG intends to work with regional stakeholders, including local jurisdictions and CTCs to define SCAG's role in a RAMP for southern California, such as information provider, mitigation planner, convener and coordinator, funder, mitigation sponsor, etc.

Step No	Step Description	Work Type	Start Date	End Date
1	Engage with local jurisdictions, county transportation commissions, and other stakeholders to seek feedback on RAMP establishment	Staff	07/01/2022	06/30/2023
2	Conduct Advisory Task Group for formation of SCAG's RAMP Program	Staff	07/01/2022	06/30/2023
3	Facilitate RAMP Advisory Task Group	Staff	07/01/2022	06/30/2023
4	Beta Testing to ensure SoCal Greenprint tool is aligned with RAMP Policy Framework	Staff	07/01/2023	02/28/2025
5	Outreach on Greenprint tool development	Staff	07/01/2023	02/28/2025
6	Engage with elected officials to showcase and demonstrate tool	Staff	07/01/2023	02/28/2025

Product No	Product Description	Completion Date
1	Outreach log of engagements with regional stakeholders to seek feedback on RAMP establishment	06/30/2023
2	RAMP Advisory Task Group Charter Document	06/30/2023
3	Materials from RAMP Advisory Task Group meetings	02/28/2025
4	Memo describing beta testing process, performance standards, and summary of findings	02/28/2025
5	Outreach log of engagements with regional stakeholders	02/28/2025
6	Materials from Policy Committee and Regional Council meetings	02/28/2025





PROJECT: Regional Housing Program

DEPARTMENT NAME: 428 - Housing Dept.

MANAGER: Ma'Ayn Johnson TOTAL BUDGET: \$560,356

PROJECT DESCRIPTION

Support and implement regional housing policy and coordinate with various housing programs. The Housing Program will develop policies, strategies, and tools that support housing production throughout the SCAG region and implement the objectives and strategies of SCAG's Connect SoCal Plan. The Program will support state planning priorities and the connected regional goals identified in the most recent version of Caltrans Regional Planning Handbook, such as promoting consistency among regional transportation, growth, and economic development patterns, prioritizing infill development and expanding existing infrastructure, improving the relationship between jobs and housing, and increasing access to resources for historically disadvantaged communities. Travel to conferences and other events to both network, learn, and share information on our programs is critical to these goals and to build our long term housing program, both in terms of funding and effectiveness.

TASK: 290.4924.01 TASK BUDGET: \$560,356

TASK NAME: Regional Housing Program

Carryover
☐ Ongoing ☐ PROJECT MANAGER: Ma'Ayn Johnson

SUMMARY OF PROJECT TASK EXPENDITURES

Category	SCAG	Consultant	Consultant TC	Non-Profits/IHL	<u>Total</u>
Salary	134,769	0	0	0	134,769
Benefits	87,647	0	0	0	87,647
Indirect Cost	330,440	0	0	0	330,440
Travel	7,500	0	0	0	7,500
Total	\$560,356	\$0	\$0	\$0	\$560,356

SUMMARY OF PROJECT TASK REVENUES

Fund Source	SCAG	Consultant	Consultant TC	Non-Profits/IHL	<u>Total</u>
TDA	560,356	0	0	0	560,356
Total	\$560,356	\$0	\$0	\$0	\$560,356





PREVIOUS ACCOMPLISHMENTS

Held quarterly Housing Working Group meetings to share information and housing program updates. Tracked legislation and funding opportunities made available by various public agencies. Coordinated outreach for housing-related programs.

OBJECTIVES

Support and implement regional housing policy and coordinate with various housing programs. The Housing Program will develop policies, strategies, and tools that support housing production throughout the SCAG region and implement the objectives and strategies of SCAG's Connect SoCal Plan. The Program will support state planning priorities and the connected regional goals identified in the most recent version of Caltrans Regional Planning Handbook, such as promoting consistency among regional transportation, growth, and economic development patterns, prioritizing infill development and expanding existing infrastructure, improving the relationship between jobs and housing, and increasing access to resources for historically disadvantaged communities. Travel to conferences and other events to both network, learn, and share information on our programs is critical to these goals and to build our long term housing program, both in terms of funding and effectiveness.

STEPS AND PRODUCTS

Step No	Step Description	Work Type	Start Date	End Date
1	Support Housing Working Group	Staff	07/01/2024	06/30/2025
2	Monitor State and federal housing legislation, funding opportunities, and State published guidance on housing-supportive strategies.	Staff	07/01/2024	06/30/2025
3	Conduct public outreach on SCAG's housing activities	Staff	07/01/2024	06/30/2025
4	Research and analyze economic impacts to deliver housing	Staff	07/01/2024	06/30/2025

Product No	Product Description	Completion Date
1	Housing Working Group materials	06/30/2025
2	List and summaries of relevant housing legislation, funding opportunities, and published guidance documents.	06/30/2025
3	Housing-related outreach materials	06/30/2025
4	Materials related to economic impacts on cost/benefits to deliver housing	06/30/2025

PROJECT: SCAG Regional Travel Survey

DEPARTMENT NAME: 425 - Modeling & Forecasting Dept.

MANAGER: Hsi-Hwa Hu TOTAL BUDGET: \$1,087,931

PROJECT DESCRIPTION

The proposed Regional Travel Survey is a new multi-year project starting from FY22/23 to FY24/25. The task effort was previously funded in 070-4908.01 in FY23 OWP. The goal in FY23/24 is to have the consultant onboard to review survey instrument, conduct pilot testing followed by a full survey collection.



OWP Report FY 2024 - 2025

TASK: 290.4931.01 TASK BUDGET: \$650,000

TASK NAME: SCAG Regional Travel Survey (FY24 SB 1 Formula)

Carryover ☑ Ongoing ☐ PROJECT MANAGER: Yang Wang

SUMMARY OF PROJECT TASK EXPENDITURES

Category	SCAG	Consultant	Consultant TC	Non-Profits/IHL	<u>Total</u>
Consultant	0	650,000	0	0	650,000
Total	\$0	\$650,000	\$0	\$0	\$650,000

SUMMARY OF PROJECT TASK REVENUES

Fund Source	SCAG	Consultant	Consultant TC	Non-Profits/IHL	<u>Total</u>
TDA	0	17,205	0	0	17,205
SB1 Formula	0	132,795	0	0	132,795
Cash/Local Other	0	500,000	0	0	500,000
Total	\$0	\$650,000	\$0	\$0	\$650,000

PREVIOUS ACCOMPLISHMENTS

Collaborated with other major MPOs in CA to learn the current industry trend and best practices.

OBJECTIVES

The proposed Regional Travel Survey is a new multi-year project starting from FY23 to FY25. In FY23, staff developed the SOW and secured funding eligible for project cost internally and externally. The goal in FY24 is to have the consultant onboard to review survey instrument, conduct pilot testing followed by a full survey collection.





STEPS AND PRODUCTS

funded)

Step No	Step Description	Work Type	Start Date	End Date
1	Issue an RFP, review proposals, and interview consultant(s). (SB1 funded)	Consultant	07/01/2023	02/28/2026
2	Consultant on-board, review and refine the existing survey questionnaire, prepare survey pretest and pilot survey. (SB1	Consultant	10/01/2023	02/28/2026

3	Conduct pilot survey, survey data collection and analysis. (SB1 funded)	Consultant	01/01/2024	02/28/2026
4	Refine survey instrument (if needed), conduct FY24 main survey. (SB1/LACMTA funded)	Consultant	04/01/2024	02/28/2026

Product No	Product Description	Completion Date
1	Pilot survey data collection. (SB1 funded)	02/28/2026
2	Finalized survey instrument. (SB1/LACMTA funded)	02/28/2026
3	FY24 main survey data collection. (SB1/LACMTA funded)	02/28/2026

TASK: 290.4931.02 TASK BUDGET: \$437,931

TASK NAME: SCAG Regional Travel Survey (FY25 SB 1 Formula)

Carryover ☐ Ongoing ☐ PROJECT MANAGER: Yang Wang

SUMMARY OF PROJECT TASK EXPENDITURES

Category	SCAG	Consultant	Consultant TC	Non-Profits/IHL	<u>Total</u>
Salary	45,708	0	0	0	45,708
Benefits	29,727	0	0	0	29,727
Indirect Cost	112,072	0	0	0	112,072
Travel	1,000	0	0	0	1,000
Consultant	0	225,000	0	0	225,000
In-Kind Commits	24,424	0	0	0	24,424
Total	\$212,931	\$225,000	\$0	\$0	\$437,931





SUMMARY OF PROJECT TASK REVENUES

Fund Source	SCAG	Consultant	Consultant TC	Non-Profits/IHL	<u>Total</u>
TDA	0	25,807	0	0	25,807
SB1 Formula	188,507	199,193	0	0	387,700
In-Kind Commits	24,424	0	0	0	24,424
Total	\$212,931	\$225,000	\$0	\$0	\$437,931

PREVIOUS ACCOMPLISHMENTS

New task in FY25 OWP.

OBJECTIVES

The SCAG Regional Travel Survey continues in FY25 (the second year of the three-year contract). The goal in FY25 includes analyzing pilot survey conducted in FY24, revising survey methodology (if needed), and conducting and analyzing the main survey collection for FY25.

Step No	Step Description	Work Type	Start Date	End Date
1	Conduct the first wave of the main survey, survey data process and analysis	Staff/Consultant	07/01/2024	12/31/2024
2	Revise survey instrument and methodology based on findings of the first wave of the main survey	Staff/Consultant	01/01/2025	03/31/2025
3	Conduct the second wave of the pilot survey, survey data process and analysis	Staff/Consultant	04/01/2025	06/30/2025

Product No	Product Description	Completion Date
1	Finalized Survey Instrument and Methodology for the First Wave of Main Survey	06/30/2025
2	Collected Survey Records of the First Wave of Pilot Survey	06/30/2025
3	Improved Survey Instrument and Methodology for the Second Wave of the Main Survey	06/30/2025
4	Collected Survey Records of the Second Wave of Pilot Survey	06/30/2025





PROJECT: Connect SoCal Performance Measurement & Monitoring (FY25 SB 1 Formula)

DEPARTMENT NAME: 416 - Planning Strategy

MANAGER: Frank Wen TOTAL BUDGET: \$200,000

PROJECT DESCRIPTION

Identification of new performance metrics, enhanced monitoring resources, and technical tools that may be utilized to facilitate achievement of the goals and objectives of Connect SoCal 2024 and to monitor regional progress toward achievement of regional objectives following plan adoption.

TASK: 290.4946.01 TASK BUDGET: \$200,000

TASK NAME: Connect SoCal Performance Measurement & Monitoring (FY25 SB 1 Formula)

Carryover

Ongoing

PROJECT MANAGER: Michael Gainor

SUMMARY OF PROJECT TASK EXPENDITURES

Category	SCAG	Consultant	Consultant TC	Non-Profits/IHL	<u>Total</u>
Consultant	0	200,000	0	0	200,000
Total	\$0	\$200,000	\$0	\$0	\$200,000

SUMMARY OF PROJECT TASK REVENUES

Fund Source	SCAG	Consultant	Consultant TC	Non-Profits/IHL	<u>Total</u>
TDA	0	22,940	0	0	22,940
SB1 Formula	0	177,060	0	0	177,060
Total	\$0	\$200,000	\$0	\$0	\$200,000

PREVIOUS ACCOMPLISHMENTS

This is a new task in FY25 OWP.

OBJECTIVES

Identification of performance metrics, enhanced monitoring resources, and technical tools that may be utilized to facilitate achievement of the goals and objectives of Connect SoCal 2024 and to monitor regional progress toward achievement of regional objectives following plan adoption.





STEP	C VVIL		ווחו	\cap Te
SIEF	S AINL	TO	יטטי	\cup \cup

Step No	Step Description	Work Type	Start Date	End Date
1	Development of Regional Performance Monitoring and Reporting Dashboard application.	Consultant	07/01/2024	06/30/2025

Product No	Product Description	Completion Date
1	Memo describing preparation for the development and implementation of a comprehensive regional performance monitoring dashboard application.	06/30/2025

PROJECT: Regional Partner Agency Collaboration (FY25 SB 1 Formula)

DEPARTMENT NAME: 417 - Mobility Planning and Goods Movement Dept.

MANAGER: Philip Law TOTAL BUDGET: \$100,000

PROJECT DESCRIPTION

To fulfill the obligations of MOU signed by regional, state, and federal agencies, through the Southern California National Freight Gateway Collaboration, to advance Southern California's role as a national leader and support the identified regional goods movement system. Key steps and products will involve SCAG staff leading efforts in unison with consultant work.

TASK: **290.4947.01** TASK BUDGET: \$100,000

TASK NAME: Regional Partner Agency Collaboration (FY25 SB 1 Formula)

Carryover

Ongoing

PROJECT MANAGER: Scott Strelecki

SUMMARY OF PROJECT TASK EXPENDITURES

Category	SCAG	Consultant	Consultant TC	Non-Profits/IHL	<u>Total</u>
Consultant	0	100,000	0	0	100,000
Total	\$0	\$100,000	\$0	\$0	\$100,000

SUMMARY OF PROJECT TASK REVENUES

Fund Source	SCAG	Consultant	Consultant TC	Non-Profits/IHL	<u>Total</u>
TDA	0	11,470	0	0	11,470
SB1 Formula	0	88,530	0	0	88,530
Total	\$0	\$100,000	\$0	\$0	\$100,000





PREVIOUS ACCOMPLISHMENTS

SCAG staff have coordinated with numerous public, private and community stakeholders regarding key goods movement sustainability challenges and opportunities to inform comprehensive planning efforts.

OBJECTIVES

To fulfill the obligations of MOU signed by regional, state, and federal agencies, through the Southern California National Freight Gateway Collaboration, to advance Southern California's role as a national leader and support the identified regional goods movement system. Key steps and products will involve SCAG staff leading efforts in unison with consultant work.

STEPS AND PRODUCTS

Step No	Step Description	Work Type	Start Date	End Date
1	Develop a database of key freight stakeholders and organize agenda materials for listening sessions, summits, working groups, and other engagement sessions.	Consultant	07/01/2024	06/30/2025
2	Develop collateral material including fact sheets, one- pagers, talking points, reports, story maps, among others.	Consultant	07/01/2024	06/30/2025

Product No	Product Description	Completion Date
1	Complete presentations, agendas, meeting notes/minutes, debriefs, and all collateral material.	06/30/2025

PROJECT: Scenario Planning and Modeling (FY25 SB 1 Formula)

DEPARTMENT NAME: 425 - Modeling & Forecasting Dept.

MANAGER: Hsi-Hwa Hu TOTAL BUDGET: \$75,000

PROJECT DESCRIPTION

Enhance SPM modeling components to improve their analytic rigor and relevance of model outputs in regional and local level analysis. Also maintain the current system to ensure optional performance.

TASK: **290.4948.01** TASK BUDGET: \$75,000

TASK NAME: Scenario Planning and Modeling (FY25 SB 1 Formula)

Carryover ☐ Ongoing ☐ PROJECT MANAGER: Jung A Uhm

SUMMARY OF PROJECT TASK EXPENDITURES

Category	SCAG	Consultant	Consultant TC	Non-Profits/IHL	<u>Total</u>
Consultant	0	75,000	0	0	75,000
Total	\$0	\$75,000	\$0	\$0	\$75,000





SUMMARY OF PROJECT TASK REVENUES

Fund Source	SCAG	Consultant	Consultant TC	Non-Profits/IHL	<u>Total</u>
TDA	0	8,602	0	0	8,602
SB1 Formula	0	66,398	0	0	66,398
Total	\$0	\$75,000	\$0	\$0	\$75,000

PREVIOUS ACCOMPLISHMENTS

This is a new task in FY25.

OBJECTIVES

Enhance SPM modeling components to improve their analytic rigor and relevance of model outputs in regional and local level analysis. Also maintain the current system to ensure optional performance. Update Scenario Planning Model (SPM)'s transportation analysis engine with the latest travel data from SCAG's regional model, accounting for various trip reduction policies and programs. Also, enhance its neighborhood level VMT analysis features to support local and regional level transportation and land use planning that promotes growth in Connect SoCal identified Priority Growth Areas to reduce Vehicle Miles Traveled (VMT) and transportation related Greenhouse Gas (GHG) emissions. Key deliverables include a web-based VMT analysis tool integrated with updated SPM transportation engine to assist in the analysis of the potential effects of land use and transportation decisions.

Step No	Step Description	Work Type	Start Date	End Date
1	Assess the existing analysis models	Consultant	07/01/2024	06/30/2025
2	Perform model update and feature enhancement	Consultant	07/01/2024	06/30/2025
3	SPM system maintenance and monitoring	Consultant	07/01/2024	06/30/2025

Product No	Product Description	Completion Date
1	Updated analysis models	06/30/2025
2	Technical summary report	06/30/2025
3	System maintenance and monitoring	06/30/2025





PROJECT: Connect SoCal Development (FY25 SB 1 Formula)

DEPARTMENT NAME: 416 - Planning Strategy

MANAGER: Frank Wen TOTAL BUDGET: \$200,000

PROJECT DESCRIPTION

Consultant support to assist with plan development improvements. This is for SCAG to prepare a robust scenario development practice in advance of preparation of Connect SoCal 2028.

TASK: **290.4949.01** TASK BUDGET: \$200,000

TASK NAME: Connect SoCal Development (FY25 SB 1 Formula)

Carryover

Ongoing

PROJECT MANAGER: Sarah Dominguez

SUMMARY OF PROJECT TASK EXPENDITURES

Category	SCAG	Consultant	Consultant TC	Non-Profits/IHL	<u>Total</u>
Consultant	0	200,000	0	0	200,000
Total	\$0	\$200,000	\$0	\$0	\$200,000

SUMMARY OF PROJECT TASK REVENUES

Fund Source	SCAG	Consultant	Consultant TC	Non-Profits/IHL	<u>Total</u>
TDA	0	22,940	0	0	22,940
SB1 Formula	0	177,060	0	0	177,060
Total	\$0	\$200,000	\$0	\$0	\$200,000

PREVIOUS ACCOMPLISHMENTS

This is a new task in FY25.

OBJECTIVES

Consultant support to assist with plan development improvements. This is for SCAG to prepare a robust scenario development practice in advance of preparation of Connect SoCal 2028.





CTEL	ос лип	DDC	וום	\sim TC
SIEF	PS AND	ノアベし	יטעי	し i ろ

Step No	Step Description	Work Type	Start Date	End Date
1	Prepare workplan for scenario development	Consultant	07/01/2024	06/30/2025
2	Identify stakeholders and key decision points	Consultant	07/01/2024	06/30/2025
3	Select scenario type and methods	Consultant	07/01/2024	06/30/2025

Product No	Product Description	Completion Date
1	Scenario development workplan and schedule	06/30/2025
2	List of stakeholders	06/30/2025

PROJECT: CBO Strategy

DEPARTMENT NAME: 416 - Planning Strategy

MANAGER: Frank Wen TOTAL BUDGET: \$250,000

PROJECT DESCRIPTION

Funding strategy development for Community Based Organizations to improve funding mechanisms for improved planning processes.

TASK: **290.4951.01** TASK BUDGET: \$250,000

TASK NAME: CBO Strategy (FY25 SB 1 Formula)

Carryover

Ongoing

PROJECT MANAGER: Julia Lippe-Klein

SUMMARY OF PROJECT TASK EXPENDITURES

Category	SCAG	Consultant	Consultant TC	Non-Profits/IHL	<u>Total</u>
Consultant	0	250,000	0	0	250,000
Total	\$0	\$250,000	\$0	\$0	\$250,000





SUMMARY OF PROJECT TASK REVENUES

Fund Source	SCAG	Consultant	Consultant TC	Non-Profits/IHL	<u>Total</u>
TDA	0	28,675	0	0	28,675
SB1 Formula	0	221,325	0	0	221,325
Total	\$0	\$250,000	\$0	\$0	\$250,000

PREVIOUS ACCOMPLISHMENTS

This is a new task in FY25 OWP.

OBJECTIVES

Secure a consultant and develop a funding strategy to improve collaboration with Community Based Organization partners and associated funding mechanisms to improve planning processes.

Step No	Step Description	Work Type	Start Date	End Date
1	Research and develop a plan to improve collaboration with Community Based Organizations at SCAG to improve planning across the region.	Consultant	07/01/2024	06/30/2025

Product No	Product Description	Completion Date
1	Draft and Final CBO Strategy Plan	06/30/2025





PROGRAM: 300 - Regional Early Action Planning (REAP) Grants Program - AB 101

MANAGER: Elizabeth Carvajal TOTAL BUDGET: \$265,859

OBJECTIVE

Under the California 2019-20 Budget Act, SCAG was awarded \$47 million in Regional Early Action Planning (REAP 1.0) funding to support local governments and stakeholders with housing planning activities that accelerate housing production and meet the region's goals for producing 1.3 million new units of housing by 2029, as determined by the 6th Cycle Regional Housing Needs Assessment (RHNA). The REAP 1.0 funding is a one-time planning program that authorizes subregional partnerships and encourages inter-governmental collaboration on projects that have a broader regional impact on housing production. SCAG is administering the REAP funds through a combination of direct technical assistance (including housing element data components and policy assessments), subregional partnerships with councils of government, community-based partnership grants in collaboration with philanthropic organizations, and planning support offered through the Sustainable Communities Program to local jurisdictions or entities serving single or multiple jurisdictions. The REAP grants program is focused on implementable solutions across land use, financing, development streamlining and other actions that accelerate housing production.

PROJECT: REAP Administration (AB 101)

DEPARTMENT NAME: 428 - Housing Dept.

MANAGER: Ma'Ayn Johnson TOTAL BUDGET: \$265,859

PROJECT DESCRIPTION

Conduct administrative work on AB 101 REAP grant program

TASK: 300.4891.01 TASK BUDGET: \$265,859

TASK NAME: Reporting and Invoicing (AB 101)

Carryover Ongoing PROJECT MANAGER: Megan Dearing

SUMMARY OF PROJECT TASK EXPENDITURES

Category	SCAG	Consultant	Consultant TC	Non-Profits/IHL	<u>Total</u>
Salary	64,808	0	0	0	64,808
Benefits	42,148	0	0	0	42,148
Indirect Cost	158,903	0	0	0	158,903
Total	\$265,859	\$0	\$0	\$0	\$265,859





SUMMARY OF PROJECT TASK REVENUES

Fund Source	SCAG	Consultant	Consultant TC	Non-Profits/IHL	<u>Total</u>
State Other	265,859	0	0	0	265,859
Total	\$265,859	\$0	\$0	\$0	\$265,859

PREVIOUS ACCOMPLISHMENTS

Submitted 4th invoice to HCD, reviewed quarterly reports, reviewed subrecipient and consultant invoices for payment, processed close-out reports for select projects.

OBJECTIVES

Conduct administrative work on AB 101 REAP grant program

Step No	Step Description	Work Type	Start Date	End Date
1	Process invoices for REAP grant activities	Staff	01/01/2021	10/31/2024
2	Develop metric and progress reports on REAP grant activities	Staff	01/01/2021	10/31/2024

Product No	Product Description	Completion Date	
1	Invoices for REAP grant activities	10/31/2024	
2	Metric and progress reports on REAP grant activities	10/31/2024	



OWP Report

PROGRAM: 305 - Regional Early Action Planning (REAP) Grants Program - REAP 2.0

MANAGER: Elizabeth Carvajal TOTAL BUDGET: \$203,004,546

OBJECTIVE

The REAP 2.0 program seeks to accelerate progress towards state housing goals and climate commitments through a strengthened partnership between the state, its regions, and local entities. REAP 2.0 seeks to accelerate infill housing development, reduce Vehicle Miles Traveled (VMT), increase housing supply at all affordability levels, affirmatively further fair housing, and facilitate the implementation of adopted regional and local plans to achieve these goals. SCAG's REAP 2.0 Program was developed through an inclusive and equitable outreach process with a variety of strategies to reach a wide range of regional stakeholders. SCAG's REAP 2.0 Program combines coordinated and transformative housing development, finance, land use, and transportation strategies to help achieve California's housing and greenhouse gas emission reduction goals. This program includes several projects across three major Program Areas, including Early Program Initiatives, Programs to Accelerate Transformative Housing (PATH) Program, and the Transportation Partnership Programs (TPP).

PROJECT: REAP 2.0 - Programs to Accelerate Transformative Housing (PATH)

DEPARTMENT NAME: 428 - Housing Dept.

MANAGER: Ma'Ayn Johnson TOTAL BUDGET: \$90,467,496

PROJECT DESCRIPTION

Support and implement regional housing policy and coordinate with other housing programs. Travel to conferences and other events to share results and findings, network, and learn is crucial to ensuring project goals are met and REAP 2.0 funds are expended effectively to achieve lasting impact. The REAP 2.0 Housing Programs will expend REAP 2.0 funding to grantee organizations and entities to accelerate infill development facilitating housing supply, choice, and affordability throughout the SCAG region in alignment with the objectives of the Connect SoCal Plan.

TASK: 305.4925.01 TASK BUDGET: \$90,467,496

TASK NAME: REAP 2.0 - Programs to Accelerate Transformative Housing (PATH)

Carryover
☐ Ongoing ☐ PROJECT MANAGER: Jacob Noonan





SUMMARY OF PROJECT TASK EXPENDITURES

Category	SCAG	Consultant	Consultant TC	Non-Profits/IHL	<u>Total</u>
Salary	886,461	0	0	0	886,461
Benefits	576,512	0	0	0	576,512
Indirect Cost	2,173,523	0	0	0	2,173,523
Travel	6,000	0	0	0	6,000
Consultant	0	86,825,000	0	0	86,825,000
Total	\$3,642,496	\$86,825,000	\$0	\$0	\$90,467,496

SUMMARY OF PROJECT TASK REVENUES

Fund Source	SCAG	Consultant	Consultant TC	Non-Profits/IHL	<u>Total</u>
State Other	3,642,496	86,825,000	0	0	90,467,496
Total	\$3,642,496	\$86,825,000	\$0	\$0	\$90,467,496

PREVIOUS ACCOMPLISHMENTS

Developed the PATH funding program, issued and evaluated the three calls for grant funding, and awarded funds to recipients.

OBJECTIVES

Support and implement regional housing policy and coordinate with other housing programs. Travel to conferences and other events to share results and findings, network, and learn is crucial to ensuring project goals are met and REAP 2.0 funds are expended effectively to achieve lasting impact. The REAP 2.0 Housing Programs will expend REAP 2.0 funding to grantee organizations and entities to accelerate infill development facilitating housing supply, choice, and affordability throughout the SCAG region in alignment with the objectives of the Connect SoCal Plan.





STEPS AND PROD

Step No	Step Description	Work Type	Start Date	End Date
1	Conduct Industry Forum - Utilities.	Staff/Consultant	07/01/2023	06/30/2026
2	Perform planning studies for urban cooling and housing.	Staff/Consultant	07/01/2023	06/30/2026
3	Perform planning studies and analysis on Infill-Public & Private Lands for Housing.	Staff/Consultant	07/01/2023	06/30/2026
4	Support regional utilities investments for housing.	Staff/Consultant	07/01/2023	06/30/2026
5	Support innovative finance and strategies for lasting affordability.	Staff/Consultant	07/01/2023	06/30/2026

Product No	Product Description	Completion Date
1	Report summarizing findings and strategic recommendations	06/30/2026
2	Studies and analyses re Urban Cooling and Housing	06/30/2026
3	Policies/initiatives within infill areas, focused on housing/AFFH	06/30/2026
4	Infrastructure planning and capital projects	06/30/2026
5	Public/Private Partnerships to finance & maintain affordable housing	06/30/2026

PROJECT: REAP 2.0 - Transportation Partnership Program

DEPARTMENT NAME: 418 - Partnerships for Innovative Deployment Dept.

MANAGER: Ma'Ayn Johnson TOTAL BUDGET: \$76,461,754

PROJECT DESCRIPTION

SCAG's two REAP 2.0 Transportation Partnership Programs, the CTC Partnership Program and Regional Pilot Initiative Program, include a mix of transportation planning and implementation activities that will connect infill housing to daily services and increase travel options that support multimodal communities to shift travel modes.

The CTC Partnership Program will provide immediate benefit to the region by supporting transformative planning activities aligned with Key Connection strategies identified in Connect SoCal, that can be implemented quickly to advance new concepts for reducing VMT while simultaneously achieving other program goals for REAP 2.0.

The Regional Pilot Initiatives Program (RPI Program), will identify evaluate, and award funding for regional or local pilots and

		eve regional transportati		and objectives.	gioriai or local piloto aria
TASK:		305.4926.01		TASK BUDGET:	\$76,461,754
TASK NAME	:	REAP 2.0 - Transpo	ortation	Partnership Program	
Carryover	$\overline{\checkmark}$	Ongoing		PROJECT MANAGER: Kate Kigong	go





SUMMARY OF PROJECT TASK EXPENDITURES

Category	SCAG	Consultant	Consultant TC	Non-Profits/IHL	<u>Total</u>
Salary	351,453	0	0	0	351,453
Benefits	228,569	0	0	0	228,569
Indirect Cost	861,732	0	0	0	861,732
Travel	20,000	0	0	0	20,000
Consultant	0	75,000,000	0	0	75,000,000
Total	\$1,461,754	\$75,000,000	\$0	\$0	\$76,461,754

SUMMARY OF PROJECT TASK REVENUES

Fund Source	SCAG	Consultant	Consultant TC	Non-Profits/IHL	<u>Total</u>
State Other	1,461,754	75,000,000	0	0	76,461,754
Total	\$1,461,754	\$75,000,000	\$0	\$0	\$76,461,754

PREVIOUS ACCOMPLISHMENTS

In FY24, managed and administered the Transportation Partnership Program, including processing MOU agreements, developing procurements and programs, and communication and coordination with local jurisdiction stakeholders and County Transportation Commissions.

OBJECTIVES

SCAG's two REAP 2.0 Transportation Partnership Programs, the CTC Partnership Program and Regional Pilot Initiative Program, include a mix of transportation planning and implementation activities that will connect infill housing to daily services and increase travel options that support multimodal communities to shift travel modes.

The CTC Partnership Program will provide immediate benefit to the region by supporting transformative planning activities aligned with Key Connection strategies identified in Connect SoCal, that can be implemented quickly to advance new concepts for reducing VMT while simultaneously achieving other program goals for REAP 2.0.

The Regional Pilot Initiatives Program (RPI Program), will identify, evaluate, and award funding for regional or local pilots and projects that that achieve regional transportation goals and objectives.





ST	EPS	AND	PRC	DU0	CTS

Step No	Step Description	Work Type	Start Date	End Date
1	Manage CTC Partnership: pass through funding.	Staff/Consultant	07/01/2023	06/30/2026
2	Manage RPI Program: SCAG led pilot projects.	Staff/Consultant	07/01/2023	06/30/2026

Product No	Product Description	Completion Date
1	CTC Partnership: Call for projects and pass through funding	06/30/2026
2	RPI Program: Consultant Program Framework	06/30/2026
3	RPI Program: Public Private Partnership MOUs	06/30/2026
4	RPI Program: SCAG Led P3 pilot projects	06/30/2026

PROJECT: REAP 2.0 - Early Program Initiatives

DEPARTMENT NAME: 416 - Planning Strategy

MANAGER: Frank Wen TOTAL BUDGET: \$30,351,933

PROJECT DESCRIPTION

SCAG's REAP 2.0 Early Program Initiatives will be part of the full application request for funding. These are projects for which significant outreach has already occurred through development of SCAG's Connect SoCal Implementation Strategy and are ready for swift actions which will result in the transformative impacts targeted by the REAP 2.0 trailer bill and framework paper. Staff will look to expand some existing programs in the Connect SoCal Implementation Strategy that support and build local capacity for GHG/VMT reducing planning activities and demonstration projects with a nexus to housing production in local jurisdictions throughout the SCAG region. When implemented, this suite of early program initiatives will address all REAP 2.0 program goals.

TASK: 305.4927.01 TASK BUDGET: \$1,000,000

TASK NAME: **REAP 2.0 - Early Program Initiatives**

Carryover
☐ PROJECT MANAGER: Jeffrey Cranmer

SUMMARY OF PROJECT TASK EXPENDITURES

Category	SCAG	Consultant	Consultant TC	Non-Profits/IHL	<u>Total</u>
Consultant	0	1,000,000	0	0	1,000,000
Total	\$0	\$1,000,000	\$0	\$0	\$1,000,000



OWP Report

SUMMARY OF PROJECT TASK REVENUES

Fund Source	SCAG	Consultant	Consultant TC	Non-Profits/IHL	<u>Total</u>
State Other	0	1,000,000	0	0	1,000,000
Total	\$0	\$1,000,000	\$0	\$0	\$1,000,000

PREVIOUS ACCOMPLISHMENTS

Programs are moving forward with MOU development and execution where applicable and shifting from early program actions to regular program delivery.

OBJECTIVES

SCAG's REAP 2.0 Early Program Initiatives will be part of the full application request for funding. These are projects for which significant outreach has already occurred through development of SCAG's Connect SoCal Implementation Strategy and are ready for swift actions which will result in the transformative impacts targeted by the REAP 2.0 trailer bill and framework paper. Staff will look to expand some existing programs in the Connect SoCal Implementation Strategy that support and build local capacity for GHG/VMT reducing planning activities and demonstration projects with a nexus to housing production in local jurisdictions throughout the SCAG region. When implemented, this suite of early program initiatives will address all REAP 2.0 program goals.

STEPS AND PRODUCTS

Step No	Step Description	Work Type	Start Date	End Date
1	Administer Housing Partnership.	Staff/Consultant	07/01/2023	06/30/2026

Product No	Product Description	Completion Date
1	Housing Campaign Partnership	06/30/2026

TASK: 305.4927.02 TASK BUDGET: \$5,276,776

TASK NAME: REAP 2.0 Early Program Initiatives - DMTTA

Carryover
☐ Ongoing ☐ PROJECT MANAGER: Nolan Borgman





SUMMARY OF PROJECT TASK EXPENDITURES

Category	SCAG	Consultant	Consultant TC	Non-Profits/IHL	<u>Total</u>
Salary	67,469	0	0	0	67,469
Benefits	43,879	0	0	0	43,879
Indirect Cost	165,428	0	0	0	165,428
Consultant	0	5,000,000	0	0	5,000,000
Total	\$276,776	\$5,000,000	\$0	\$0	\$5,276,776

SUMMARY OF PROJECT TASK REVENUES

Fund Source	SCAG	Consultant	Consultant TC	Non-Profits/IHL	<u>Total</u>
State Other	276,776	5,000,000	0	0	5,276,776
Total	\$276,776	\$5,000,000	\$0	\$0	\$5,276,776

PREVIOUS ACCOMPLISHMENTS

The big data contract has been executed and staff is working with both internal and external partners to ensure effective program delivery.

OBJECTIVES

DMTTA - SCAG's REAP 2.0 Early Program Initiatives will be part of the full application request for funding. These are projects for which significant outreach has already occurred through development of SCAG's Connect SoCal Implementation Strategy and are ready for swift actions which will result in the transformative impacts targeted by the REAP 2.0 trailer bill and framework paper. Staff will look to expand some existing programs in the Connect SoCal Implementation Strategy that support and build local capacity for GHG/VMT reducing planning activities and demonstration projects with a nexus to housing production in local jurisdictions throughout the SCAG region. When implemented, this suite of early program initiatives will address all REAP 2.0 program goals.

Step No	Step Description	Work Type	Start Date	End Date
1	Develop decision-making tools and provide technical assistance.	Staff/Consultant	07/01/2023	06/30/2026



OWP Report

Product No	Product Description	Completion Date
1	Big Data purchase	06/30/2026
2	Technical Assistance to jurisdiction	06/30/2026

TASK: 305.4927.03 TASK BUDGET: \$3,970,817

TASK NAME: REAP 2.0 Early Program Initiatives - SCP Call 4

Carryover ✓ Ongoing ☐ PROJECT MANAGER: Victor Negrete

SUMMARY OF PROJECT TASK EXPENDITURES

Category	SCAG	Consultant	Consultant TC	Non-Profits/IHL	<u>Total</u>
Salary	236,654	0	0	0	236,654
Benefits	153,909	0	0	0	153,909
Indirect Cost	580,254	0	0	0	580,254
Consultant	0	3,000,000	0	0	3,000,000
Total	\$970,817	\$3,000,000	\$0	\$0	\$3,970,817

SUMMARY OF PROJECT TASK REVENUES

Fund Source	SCAG	Consultant	Consultant TC	Non-Profits/IHL	<u>Total</u>
State Other	970,817	3,000,000	0	0	3,970,817
Total	\$970,817	\$3,000,000	\$0	\$0	\$3,970,817

PREVIOUS ACCOMPLISHMENTS

The application process has been completed and the Regional Council has approved the program awards. MOUs have been drafted and are currently being refined with awardees. Staff is working with awardees to refine scopes of work and move toward MOU execution.





OBJECTIVES

SCP Call 4 - SCAG's REAP 2.0 Early Program Initiatives will be part of the full application request for funding. These are projects for which significant outreach has already occurred through development of SCAG's Connect SoCal Implementation Strategy and are ready for swift actions which will result in the transformative impacts targeted by the REAP 2.0 trailer bill and framework paper. Staff will look to expand some existing programs in the Connect SoCal Implementation Strategy that support and build local capacity for GHG/VMT reducing planning activities and demonstration projects with a nexus to housing production in local jurisdictions throughout the SCAG region. When implemented, this suite of early program initiatives will address all REAP 2.0 program goals.

STEPS AND PRODUCTS

Step No	Step Description	Work Type	Start Date	End Date
1	Administer SCP Call 4.	Staff/Consultant	07/01/2023	06/30/2026

Product No	Product Description	Completion Date
1	SCP Call 4 project deliverables	06/30/2026

TASK: 305.4927.04 TASK BUDGET: \$20,104,340

TASK NAME: REAP 2.0 Early Program Initiatives - SRP 2.0

Carryover ☐ Ongoing ☐ PROJECT MANAGER: Ma'Ayn Johnson

SUMMARY OF PROJECT TASK EXPENDITURES

Category	SCAG	Consultant	Consultant TC	Non-Profits/IHL	<u>Total</u>
Salary	25,435	0	0	0	25,435
Benefits	16,542	0	0	0	16,542
Indirect Cost	62,363	0	0	0	62,363
Consultant	0	20,000,000	0	0	20,000,000
Total	\$104,340	\$20,000,000	\$0	\$0	\$20,104,340



OWP Report

SUMMARY OF PROJECT TASK REVENUES

Fund Source	SCAG	Consultant	Consultant TC	Non-Profits/IHL	<u>Total</u>
State Other	104,340	20,000,000	0	0	20,104,340
Total	\$104,340	\$20,000,000	\$0	\$0	\$20,104,340

PREVIOUS ACCOMPLISHMENTS

MOUs have been developed and are being shared with subrecipients. Staff is working with subrecipient to refine MOUs and scopes of work while working toward MOU execution.

OBJECTIVES

SPR2.0 - SCAG's REAP 2.0 Early Program Initiatives will be part of the full application request for funding. These are projects for which significant outreach has already occurred through development of SCAG's Connect SoCal Implementation Strategy and are ready for swift actions which will result in the transformative impacts targeted by the REAP 2.0 trailer bill and framework paper. Staff will look to expand some existing programs in the Connect SoCal Implementation Strategy that support and build local capacity for GHG/VMT reducing planning activities and demonstration projects with a nexus to housing production in local jurisdictions throughout the SCAG region. When implemented, this suite of early program initiatives will address all REAP 2.0 program goals.

Step No	Step Description	Work Type	Start Date	End Date
1	Administer Subregional Partnership 2.0 program.	Staff/Consultant	07/01/2023	06/30/2026

Product No	Product Description	Completion Date
1	Subregional Partnership project deliverables.	06/30/2026





PROJECT: REAP 2.0 - Program Development and Outreach

DEPARTMENT NAME: 428 - Housing Dept.

MANAGER: Ma'Ayn Johnson TOTAL BUDGET: \$361,492

PROJECT DESCRIPTION

SCAG's full funding application for REAP 2.0 funds will be driven by the state's program guidelines, released from the State in July 2022, and an extensive engagement process that meets state requirements. Since 2021 and through present SCAG has been and will continue to conduct outreach to a broad array of stakeholders to identify programs and partners and develop the complete REAP 2021 application, due to the State by December 2022. SCAG is eligible to apply for approximately \$246 million in grant funds through REAP 2.0. All funds must be obligated by June 2024 and expended by June 2026. Outreach and engagement will continue throughout the duration of the grant period.

The outreach contract efforts and task will allow for coordination across the multiple SCAG programs that are being coordinated across the region with a variety of stakeholders from COGs, local and regional agencies, Community Based Organizations, County Transportation Commissions, and others. The outreach task will support an array of outreach events focused on building awareness, vetting program guidelines, soliciting feedback all building towards submitting a successful application to the state for \$246M.

TASK: 305.4928.01 TASK BUDGET: \$361,492

TASK NAME: REAP 2.0 - Program Development and Outreach

Carryover
☐ PROJECT MANAGER: Alisha James

SUMMARY OF PROJECT TASK EXPENDITURES

Category	SCAG	Consultant	Consultant TC	Non-Profits/IHL	<u>Total</u>
Salary	14,990	0	0	0	14,990
Benefits	9,749	0	0	0	9,749
Indirect Cost	36,753	0	0	0	36,753
Consultant	0	300,000	0	0	300,000
Total	\$61,492	\$300,000	\$0	\$0	\$361,492

SUMMARY OF PROJECT TASK REVENUES

Fund Source	SCAG	Consultant	Consultant TC	Non-Profits/IHL	<u>Total</u>
State Other	61,492	300,000	0	0	361,492
Total	\$61,492	\$300,000	\$0	\$0	\$361,492



OWP Report

PREVIOUS ACCOMPLISHMENTS

SCAG staff and consultant provided outreach support for the Calls for Applications, including plans, schedules, and announcements. SCAG staff also coordinated award announcements including messaging, notifications, announcements and toolkits. SCAG staff maintained the REAP 2.0 website, messaging, talking points, PowerPoint slides, and all other public facing materials. SCAG staff worked with the Consultant to execute targeted outreach to Tribal Governments and provide support through the application process.

OBJECTIVES

SCAG's full funding application for REAP 2.0 funds will be driven by the state's program guidelines, released from the State in July 2022, and an extensive engagement process that meets state requirements. Since 2021 and through present SCAG has been and will continue to conduct outreach to a broad array of stakeholders to identify programs and partners and develop the complete REAP 2021 application, due to the State by December 2022. SCAG is eligible to apply for approximately \$246 million in grant funds through REAP 2.0. All funds must be obligated by June 2024 and expended by June 2026. Outreach and engagement will continue throughout the duration of the grant period.

The outreach contract efforts and task will allow for coordination across the multiple SCAG programs that are being coordinated across the region with a variety of stakeholders from COGs, local and regional agencies, Community Based Organizations, County Transportation Commissions, and others. The outreach task will support an array of outreach events focused on building awareness, vetting program guidelines, soliciting feedback all building towards submitting a successful application to the state for \$246M.

Step No	Step Description	Work Type	Start Date	End Date
1	Conduct tribal engagement	Staff/Consultant	07/01/2023	06/30/2026
2	Conduct general outreach for REAP 2.0	Staff/Consultant	07/01/2023	06/30/2026
3	Manage fellowship program	Staff/Consultant	07/01/2023	06/30/2026

Product No	Product Description	Completion Date
1	Tribal Action Plan	06/30/2026
2	Program Development Final Report	06/30/2026
3	Implementation Final Report	06/30/2026
4	Support for REAP 2.0 Program	06/30/2026





PROJECT: REAP 2.0 - Project Administration

DEPARTMENT NAME: 405 - Office of Planning Administration

MANAGER: Marco Anderson TOTAL BUDGET: \$5,361,871

PROJECT DESCRIPTION

REAP 2.0 administration will encompass all activities to administer the program, including contracts and MOU development, project coordination efforts, and attendance at REAP 2.0 related meetings and/or conferences.

TASK: 305.4929.01 TASK BUDGET: \$5,361,871

TASK NAME: REAP 2.0 - Project Administration

Carryover Ongoing PROJECT MANAGER: Megan Dearing

SUMMARY OF PROJECT TASK EXPENDITURES

Category	SCAG	Consultant	Consultant TC	Non-Profits/IHL	<u>Total</u>
Salary	192,162	0	0	0	192,162
Benefits	124,973	0	0	0	124,973
Indirect Cost	471,164	0	0	0	471,164
Travel	3,000	0	0	0	3,000
Other	4,570,572	0	0	0	4,570,572
Total	\$5,361,871	\$0	\$0	\$0	\$5,361,871

SUMMARY OF PROJECT TASK REVENUES

Fund Source	SCAG	Consultant	Consultant TC	Non-Profits/IHL	<u>Total</u>
State Other	5,361,871	0	0	0	5,361,871
Total	\$5,361,871	\$0	\$0	\$0	\$5,361,871



OWP Report FY 2024 - 2025

PREVIOUS ACCOMPLISHMENTS

Coordination efforts with state representatives, SCAG staff, and other stakeholders to develop a roadmap of program administration, including staff report tracking, preparation of advance application and full application for funding, advance funding request payment, and other administrative functions. Held biweekly meetings for Planning program staff, and monthly meetings for administrative meetings with key leadership from SCAG's administrative divisions. Completed procurement of an on-call services list (bench) of consultants, who will be able to propose services for SCAG-led efforts, subrecipient projects, and other applicable REAP 2.0 related procurements as required.

OBJECTIVES

REAP 2.0 administration will encompass all activities to administer the program, including contracts and MOU development, project coordination efforts, and attendance at REAP 2.0 related meetings and/or conferences.

Step No	Step Description	Work Type	Start Date	End Date
1	Process invoices for REAP 2.0 activities	Staff	07/01/2023	06/30/2026
2	Complete reporting for REAP 2.0 activity	Staff	07/01/2023	06/30/2026
3	Coordinate program efforts	Staff	07/01/2023	06/30/2026

Product No	Product Description	Completion Date
1	Invoices for REAP 2.0 activities	06/30/2026
2	Reports for REAP 2.0 activities	06/30/2026
3	Program tracking and coordination files	06/30/2026



OWP Report

PROGRAM: 315 - Last Mile Freight Program

MANAGER: Philip Law TOTAL BUDGET: \$100,780,155

OBJECTIVE

SCAG has partnered with the Mobile Source Air Pollution Reduction Review Committee (MSRC) to establish the Last Mile Freight Program (LMFP). The LMFP is intended to achieve immediate reductions in criteria pollutants and greenhouse gas emissions from commercially deployed vehicles/equipment serving the last mile delivery market. The LMFP will inform both industry and the public regarding zero-emissions/near-zero emissions vehicle/equipment and supporting infrastructure performance and how this information can be used to scale emissions reductions to contribute to regional air quality goals.

PROJECT: Last Mile Freight Program

DEPARTMENT NAME: 417 - Mobility Planning and Goods Movement Dept.

MANAGER: Philip Law TOTAL BUDGET: \$100,780,155

PROJECT DESCRIPTION

SCAG has partnered with the Mobile Source Air Pollution Reduction Review Committee (MSRC) to establish the Last Mile Freight Program (LMFP). The LMFP is intended to achieve immediate reductions in criteria pollutants and greenhouse gas emissions from commercially deployed vehicles/equipment serving the last mile delivery market. The LMFP will inform both industry and the public regarding zero-emissions/near-zero emissions vehicle/equipment and supporting infrastructure performance and how this information can be used to scale emissions reductions to contribute to regional air quality goals.

TASK: 315.4898.01 TASK BUDGET: \$100,780,155

TASK NAME: Last Mile Freight Program (MSRC)

Carryover ☑ Ongoing ☐ PROJECT MANAGER: Scott Strelecki





SUMMARY OF PROJECT TASK EXPENDITURES

Category	SCAG	Consultant	Consultant TC	Non-Profits/IHL	<u>Total</u>
Salary	80,975	0	0	0	80,975
Benefits	52,662	0	0	0	52,662
Indirect Cost	198,543	0	0	0	198,543
Travel	2,000	0	0	0	2,000
Other	2,000	0	0	0	2,000
Consultant	0	16,618,914	0	0	16,618,914
Cash/Local Other	0	83,825,061	0	0	83,825,061
Total	\$336,180	\$100,443,975	\$0	\$0	\$100,780,155

SUMMARY OF PROJECT TASK REVENUES

Fund Source	SCAG	Consultant	Consultant TC	Non-Profits/IHL	<u>Total</u>
TDA	336,180	50,000	0	0	386,180
State Other	0	16,568,914	0	0	16,568,914
Cash/Local Other	0	83,825,061	0	0	83,825,061
Total	\$336,180	\$100,443,975	\$0	\$0	\$100,780,155

PREVIOUS ACCOMPLISHMENTS

Project MOUs have been completed, project kick-off meetings have occurred, and Phase 1 of the program is now in implementation.

OBJECTIVES

SCAG has partnered with the Mobile Source Air Pollution Reduction Review Committee (MSRC) to establish the Last Mile Freight Program (LMFP). The LMFP is intended to achieve immediate reductions in criteria pollutants and greenhouse gas emissions from commercially deployed vehicles/equipment serving the last mile delivery market. The LMFP will inform both industry and the public regarding zero-emissions/near-zero emissions vehicle/equipment and supporting infrastructure performance and how this information can be used to scale emissions reductions to contribute to regional air quality goals.





STEPS	STEPS AND PRODUCTS					
Step No	Step Description	Work Type	Start Date	End Date		
1	Manage sub-recipients and implement Last Mile Freight Program projects.	Staff/Consultant	07/01/2021	06/30/2025		
2	Prepare progress reports and draft project final reports.	Staff/Consultant	07/01/2021	06/30/2025		

Product No	Product Description	Completion Date
1	Complete Draft Project Final Reports	12/31/2024
2	Complete Final Project Reports	06/30/2025





PROGRAM: 320 - Inclusive Economic Recovery Strategy (IERS) Implementation Grant

MANAGER: Victor Negrete TOTAL BUDGET: \$1,679,455

OBJECTIVE

Using \$3.5 million in one-time State-grant funding from the California Workforce Development Board, implement recommendations developed in the Inclusive Economic Recovery Strategy (IERS) adopted by SCAG's Regional Council on July 1, 2021. The five deliverables are focused on strategies that support expansion of the number of, and access to, middle wage jobs, strengthen supply chains and access to contracting opportunities for small businesses, expand construction apprenticeships and training, provide regional data to support both state efforts and broader inclusive economic growth efforts, and address human capital needs to realize economic opportunity.

PROJECT: Inclusive Economic Recovery Strategy (IERS) Implementation Grant

DEPARTMENT NAME: 428 - Housing Dept.

MANAGER: Victor Negrete TOTAL BUDGET: \$1,679,455

PROJECT DESCRIPTION

Implement recommendations developed in the Inclusive Economic Recovery Strategy (IERS) adopted by SCAG's Regional Council on July 1, 2021, including, but not limited to: supporting expansion of the number of, and access to, middle wage jobs, strengthening supply chains and access to contracting opportunities, construction apprenticeships and training, providing regional data to support both state efforts and broader inclusive economic growth efforts, and addressing human capital needs.

TASK: 320.4902.01 TASK BUDGET: \$1,679,455

TASK NAME: Inclusive Economic Recovery Strategy (IERS) Implementation Grant

Carryover Ongoing PROJECT MANAGER: Victor Negrete

SUMMARY OF PROJECT TASK EXPENDITURES

Category	SCAG	Consultant	Consultant TC	Non-Profits/IHL	<u>Total</u>
Salary	135,890	0	0	0	135,890
Benefits	88,376	0	0	0	88,376
Indirect Cost	333,189	0	0	0	333,189
Travel	12,000	0	0	0	12,000
Other	410,000	0	0	0	410,000
Consultant	0	700,000	0	0	700,000
Total	\$979,455	\$700,000	\$0	\$0	\$1,679,455





SUMMARY OF PROJECT TASK REVENUES

Fund Source	SCAG	Consultant	Consultant TC	Non-Profits/IHL	<u>Total</u>
State Other	979,455	700,000	0	0	1,679,455
Total	\$979,455	\$700,000	\$0	\$0	\$1,679,455

PREVIOUS ACCOMPLISHMENTS

Inclusive Contracting Toolkit published on 11/16/2023.

Job Quality Index Framework completed on 12/31/23.

Economic Impacts of Equity study completed and results shared at 2023 SCAG Economic Summit.

Consultant selected for Addressing Barriers to Economic Opportunities Report.

Consultant selected for Tribal Data Needs Assessment.

OBJECTIVES

Implement recommendations developed in the Inclusive Economic Recovery Strategy (IERS) adopted by SCAG's Regional Council on July 1, 2021, including, but not limited to: supporting expansion of the number of, and access to, middle wage jobs, strengthening supply chains and access to contracting opportunities, construction apprenticeships and training, providing regional data to support both state efforts and broader inclusive economic growth efforts, and addressing human capital needs.

Step No	Step Description	Work Type	Start Date	End Date
1	Support the expansion of the number of, and access to, family supporting jobs.	Staff/Consultant	01/01/2022	12/31/2024
2	Strengthen supply chains and access to contracting opportunities with both government and private sector institutions.	Staff/Consultant	01/01/2022	12/31/2024
3	Strengthen the form and implementation of training and apprenticeship opportunities.	Staff/Consultant	01/01/2022	12/31/2024
4	Provide regional data to support inclusive economic recovery.	Staff/Consultant	01/01/2022	12/31/2024
5	Address human capital needs such as childcare, healthcare, basic income, access to transportation, and training/educational opportunities.	Staff/Consultant	01/01/2022	12/31/2024



OWP Report FY 2024 - 2025

Product No	Product Description	Completion Date
1	Action-oriented implementation plan for 6 counties.	12/31/2024
2	Best practice toolkits (2).	12/31/2024
3	Recommendations for training programs.	12/31/2024
4	Sets of regional data identified in the IERS.	12/31/2024
5	Report: how to increase access to training and employment.	12/31/2024





PROGRAM: 325 - Regional Pilot Initiatives

MANAGER: Kate Kigongo TOTAL BUDGET: \$2,845,061

OBJECTIVE

To demonstrate innovative, next generation technologies and models of regional significance, specifically those with the potential to change transportation and housing paradigms towards building more sustainable communities. RPI relies on partnerships with the public sector (local jurisdictions, transit agencies, County Transportation Commissions, etc.) to permit, construct and operate these pilots, and with private sector vendors to implement the pilots. This multi-pronged program explores concepts such as accelerating active transportation improvements and the adoption of e-bike programs, Universal Basic Mobility, adoption of openloop fare payment systems, and the improvement and expansion of mobility hubs across the region, among other priorities.

PROJECT: Regional Pilot Initiative (RPI)

DEPARTMENT NAME: 418 - Partnerships for Innovative Deployment Dept.

MANAGER: Kate Kigongo TOTAL BUDGET: \$2,845,061

PROJECT DESCRIPTION

To demonstrate innovative, next generation technologies and models of regional significance, specifically those with the potential to change transportation and housing paradigms towards building more sustainable communities. RPI relies on partnerships with the public sector (local jurisdictions, transit agencies, County Transportation Commissions, etc.) to permit, construct and operate these pilots, and with private sector vendors to implement the pilots. This multi-pronged program explores concepts such as accelerating active transportation improvements and the adoption of e-bike programs, Universal Basic Mobility, adoption of openloop fare payment systems, and the improvement and expansion of mobility hubs across the region, among other priorities.

TASK: 325.4950.01 TASK BUDGET: \$2,845,061

TASK NAME: Regional Pilot Initiative (RPI)

Carryover

Ongoing

PROJECT MANAGER: Kate Kigongo

SUMMARY OF PROJECT TASK EXPENDITURES

Category	SCAG	Consultant	Consultant TC	Non-Profits/IHL	<u>Total</u>
Salary	203,903	0	0	0	203,903
Benefits	132,609	0	0	0	132,609
Indirect Cost	499,951	0	0	0	499,951
Consultant	0	2,008,598	0	0	2,008,598
Total	\$836,463	\$2,008,598	\$0	\$0	\$2,845,061





SUMMARY OF PROJECT TASK REVENUES

Fund Source	SCAG	Consultant	Consultant TC	Non-Profits/IHL	<u>Total</u>
Federal Other	740,521	1,778,212	0	0	2,518,733
TDA	95,942	230,386	0	0	326,328
Total	\$836,463	\$2,008,598	\$0	\$0	\$2,845,061

PREVIOUS ACCOMPLISHMENTS

This is a new task for FY25.

OBJECTIVES

To demonstrate innovative, next generation technologies and models of regional significance, specifically those with the potential to change transportation and housing paradigms towards building more sustainable communities. RPI relies on partnerships with the public sector (local jurisdictions, transit agencies, County Transportation Commissions, etc.) to permit, construct and operate these pilots, and with private sector vendors to implement the pilots. This multi-pronged program explores concepts such as accelerating active transportation improvements and the adoption of e-bike programs, Universal Basic Mobility, adoption of openloop fare payment systems, and the improvement and expansion of mobility hubs across the region, among other priorities.

This task includes CRP - Other Federal funding and steps/products are reflecting the multi-year effort.

Step No	Step Description	Work Type	Start Date	End Date
1	Develop Pilot Project Concepts	Staff/Consultant	07/01/2024	06/30/2026
2	Deploy Pilot Project Concepts	Staff/Consultant	07/01/2024	06/30/2026

Product No	Product Description	Completion Date
1	Project Management reports	06/30/2026
2	MOUs with public sector partners	06/30/2026
3	Program implementation reports	06/30/2026





Final OVERALL WORK PROGRAM Fiscal Year 2024-25



SECTION IV

BUDGET REVENUE REPORT

	Total	FHWA PL	FHWA PL TC	FHWA PL Carryover	FTA 5303	FTA 5303 TC	FTA 5303 Carryover	FHWA SP&R/P	FTA 5304	Federal Other	TDA	SB1 Competitive	SB1 Formula	SHA	State Other	In-Kind Commits	Cash/Local Other Cre	Total edits Not a revenue
010	SYSTEM F	PLANNING																
010.0170	Regional Tra	ansportation	Plan (RTP)														
010.0170.01	235,636	179,130	0	0	0	0	0	0	0	0	33,297	0	0	0	0	23,209	0	0
RTP Amendm	nents, Manageme	ent and Coordina	tion															
010.0170.09	587,384	520,011	0	0	0	0	0	0	0	0	0	0	0	0	0	67,373	0	0
Performance-	-Based Planning	and Programmir	ng Improvem	nent														
Project Total	823,020	699,141	0	0	0	0	0	0	0	0	33,297	0	0	0	0	90,582	0	0
010.1631	Congestion	MGMT./Trave	el Demand	MGMT.														
010.1631.02	270,287	0	0	0	234,044	0	0	0	0	0	5,470	0	0	0	0	30,773	0	0
Transportatio	on Demand Mana	gement (TDM) Pl	lanning															
010.1631.04	25,491	22,567	0	0	0	0	0	0	0	0	0	0	0	0	0	2,924	0	0
Congestion N	Management Proc	ess (CMP)																
010.1631.08	325,312	287,998	0	0	0	0	0	0	0	0	0	0	0	0	0	37,314	0	0
Transportatio	on System Manag	ement and Oper	ations															
Project Total	621,090	310,565	0	0	234,044	0	0	0	0	0	5,470	0	0	0	0	71,011	0	0
010.2106	System Man	agement and	Preserva	tion														
010.2106.02	298,784	264,513	0	0	0	0	0	0	0	0	0	0	0	0	0	34,271	0	0
System Mana	agement and Pres	servation																
Project Total	298,784	264,513	0	0	0	0	0	0	0	0	0	0	0	0	0	34,271	0	0
Program Total	1,742,894	1,274,219	0	0	234,044	0	0	0	0	0	38,767	0	0	0	0	195,864	0	0

015 TRANSPORTATION FINANCE

	Total	FHWA PL	FHWA PL TC	FHWA PL Carryover	FTA 5303	FTA 5303 TC	FTA 5303 Carryover	FHWA SP&R/P	FTA 5304	Federal Other	TDA	SB1 Competitive	SB1 Formula	SHA	State Other	In-Kind Commits	Cash/Local Other Cre	Total edits Not revenue
015.0159	Transportati	on Finance																
015.0159.01	429,671	275,037	0	0	0	0	0	0	0	0	119,000	0	0	0	0	35,634	0	0
RTP Financial	l Planning																	
Project Total	429,671	275,037	0	0	0	0	0	0	0	0	119,000	0	0	0	0	35,634	0	0
015.4907	Research De	sign Framew	ork for Tr	ansportatio	on Pricing	g and Incer	ntives Pilots	;										
015.4907.01	82,681	0	0	0	0	0	0	0	0	0	82,681	0	0	0	0	0	0	0
Research Des	sign Framework f	or Transportatio	n Pricing an	d Incentives I	Pilots													
Project Total	82,681	0	0	0	0	0	0	0	0	0	82,681	0	0	0	0	0	0	0
015.4909	Regional Tra	nsportation F	Plan Tech	nical Supp	ort													
015.4909.01	235,389	164,124	0	0	0	0	0	0	0	0	50,000	0	0	0	0	21,265	0	0
Regional Tran	nsportation Plan	Technical Suppo	rt															
Project Total	235,389	164,124	0	0	0	0	0	0	0	0	50,000	0	0	0	0	21,265	0	0
Program Total	747,741	439,161	0	0	0	0	0	0	0	0	251,681	0	0	0	0	56,899	0	0
020	ENVIRON	MENTAL PL	.ANNINC	3														
020.0161	Environmen	tal Compliand	е															
020.0161.04	1,181,174	1,045,693	0	0	0	0	0	0	0	0	0	0	0	0	0	135,481	0	0
Environmenta	al Compliance, Co	oordination & Ou	itreach															
020.0161.05	234,404	207,517	0	0	0	0	0	0	0	0	0	0	0	0	0	26,887	0	0
Intergovernme	ental Review (IGI	₹)																
Project Total	1,415,578	1,253,210	0	0	0	0	0	0	0	0	0	0	0	0	0	162,368	0	0
Program Total	1,415,578	1,253,210	0	0	0	0	0	0	0	0	0	0	0	0	0	162,368	0	0

Page 2 of 27

												_						
	Total	FHWA PL	FHWA PL TC	FHWA PL Carryover	FTA 5303	FTA 5303 TC	FTA 5303 Carryover	FHWA SP&R/P	FTA 5304	Federal Other	TDA	SB1 Competitive	SB1 Formula	SHA	State Other	In-Kind Commits		Total redits Not a revenue
025	AIR QUAL	ITY AND C	CONFORM	MITY														
025.0164	Air Quality P	lanning and	l Conformit	:y														
025.0164.01	833,752	738,120	0	0	0	0	0	0	0	0	0	0	0	0	0	95,632	0	0
Air Quality Pl	lanning and Confo	ormity																
Project Total	833,752	738,120	0	0	0	0	0	0	0	0	0	0	0	0	0	95,632	0	0
Program Total	833,752	738,120	0	0	0	0	0	0	0	0	0	0	0	0	0	95,632	0	0
030	FEDERAL	TRANSPO	ORTATIO	N IMPRO	VEMEN [.]	T PROGE	RAM (FTIP)										
030.0146	Federal Tran	sportation I	mproveme	nt Progran	n													
030.0146.02	2,904,266	0	0	0	929,643	500,000	1,190,000	0	0	0	10,000	0	0	0	0	274,623	0	57,350
Federal Trans	sportation Improv	ement Progran	n															
030.0146.03	1,047,497	0	0	0	0	0	0	0	0	0	1,047,497	0	0	0	0	0	0	0
Federal Proje	ect Selection, Mon	itoring, and Ma	anagement															
Project Total	3,951,763	0	0	0	929,643	500,000	1,190,000	0	0	0	1,057,497	0	0	0	0	274,623	0	57,350
Program Total	3,951,763	0	0	0	929,643	500,000	1,190,000	0	0	0	1,057,497	0	0	0	0	274,623	0	57,350
045	GEOGRAP	HIC INFO	RMATION	N SYSTE	M (GIS)													
045.0142	Application I	Developmen	nt															
045.0142.12	3,194,577	816,079	0	0	0	0	0	0	0	0	2,105,812	0	0	0	0	272,686	0	0
Enterprise GI	IS (EGIS) Impleme	entation - Maint	t. & Support															
045.0142.26	181,028	160,264	0	0	0	0	0	0	0	0	0	0	0	0	0	20,764	0	0

	Total	FHWA PL	FHWA PL TC	FHWA PL Carryover	FTA 5303	FTA 5303 TC	FTA 5303 Carryover	FHWA SP&R/P	FTA 5304	Federal Other	TDA	SB1 Competitive	SB1 Formula	SHA	State Other	In-Kind Commits		Total redits Not a revenue
Regional ATDI	B Development	and Enhanceme	ents															
Project Total	3,375,605	976,343	0	0	0	0	0	0	0	0	2,105,812	0	0	0	0	293,450	0	0
045.0694	GIS Develop	ment and Ap	oplications															
045.0694.01	660,264	584,531	0	0	0	0	0	0	0	0	0	0	0	0	0	75,733	0	0
GIS Developm	ent and Applica	tions																
045.0694.03	814,501	721,077	0	0	0	0	0	0	0	0	0	0	0	0	0	93,424	0	0
Professional G	GIS Services Pro	gram Support																
045.0694.04	800,892	665,207	0	0	0	0	0	0	0	0	49,500	0	0	0	0	86,185	0	0
GIS Modeling	and Analytics																	
Project Total	2,275,657	1,970,815	0	0	0	0	0	0	0	0	49,500	0	0	0	0	255,342	0	0
Program Total	5,651,262	2,947,158	0	0	0	0	0	0	0	0	2,155,312	0	0	0	0	548,792	0	0
050	ACTIVE TR	RANSPOR	TATION F	PLANNIN	G													
050.0169	Active Trans	portation Pl	anning															
050.0169.01	307,356	272,102	0	0	0	0	0	0	0	0	0	0	0	0	0	35,254	0	0
Complete Stre	ets: RTP/SCS A	ctive Transport	ation Dev. & I	mplementatio	n (FY25)													
050.0169.06	173,943	153,991	0	0	0	0	0	0	0	0	0	0	0	0	0	19,952	0	0
Complete Stre	ets: Active Tran	sportation Prog	ıram (FY25)															
050.0169.10	122,174	108,160	0	0	0	0	0	0	0	0	0	0	0	0	0	14,014	0	0
RTP/SCS Activ	ve Transportatio	n Dev. & Impler	mentation															
050.0169.11	79,548	65,997	0	0	0	0	0	0	0	0	5,000	0	0	0	0	8,551	0	0

4/14/2024 Page 4 of 27

	Total	FHWA PL	FHWA PL TC	FHWA PL Carryover	FTA 5303	FTA 5303 TC	FTA 5303 Carryover	FHWA SP&R/P	FTA 5304	Federal Other	TDA	SB1 Competitive	SB1 Formula	SHA	State Other	In-Kind Commits	Cash/Local Other	Total Credits Not a revenue
Active Transp	oortation Program	1																
Project Total	683,021	600,250	0	0	0	0	0	0	0	0	5,000	0	0	0	0	77,771	0	0
050.4920	Go Human P	lanning & E	ngagemen	t														
050.4920.01	144,320	127,766	0	0	0	0	0	0	0	0	0	0	0	0	0	16,554	0	0
Go Human Ev	olution																	
Project Total	144,320	127,766	0	0	0	0	0	0	0	0	0	0	0	0	0	16,554	0	0
Program Total	827,341	728,016	0	0	0	0	0	0	0	0	5,000	0	0	0	0	94,325	0	0
055 055.0133 055.0133.06	055.0133 Integrated Growth Forecasts															0		
University Par	rtnership & Collab	poration																
Project Total	242,008	147,852	0	0	0	0	0	0	0	0	75,000	0	0	0	0	19,156	0	0
055.0704	Region Wide	Data Colle	ction & Ana	alysis														
055.0704.02	502,282	143,668	0	0	0	0	0	0	0	0	340,000	0	0	0	0	18,614	0	0
Region-Wide	Data Coordination	n																
Project Total	502,282	143,668	0	0	0	0	0	0	0	0	340,000	0	0	0	0	18,614	0	0
055.1531	Southern Cal	lifornia Eco	nomic Gro	wth Strate	ЭУ													
055.1531.01	430,024	239,052	0	0	0	0	0	0	0	0	160,000	0	0	0	0	30,972	0	0

4/14/2024 Page 5 of 27

Southern California Economic Growth Strategy

	Total	FHWA PL	FHWA PL TC	FHWA PL Carryover	FTA 5303	FTA 5303 TC	FTA 5303 Carryover	FHWA SP&R/P	FTA 5304	Federal Other	TDA	SB1 Competitive	SB1 Formula	SHA	State Other	In-Kind Commits	Cash/Local Other Cro	Total edits Not a revenue
055.1531.02	252,411	188,047	0	0	0	0	0	0	0	0	40,000	0	0	0	0	24,364	0	0
Economic Ana	alysis of Transp	ortation Plannir	ng Activities &	k Investments	i													
Project Total	682,435	427,099	0	0	0	0	0	0	0	0	200,000	0	0	0	0	55,336	0	0
055.4856	Scenario Pla	anning & Lo	cal Input: P	athways to	the 2024	RTP/SCS												
055.4856.01	528,070	423,235	0	0	0	0	0	0	0	0	50,000	0	0	0	0	54,835	0	0
Regional Grov	wth and Policy A	analysis																
Project Total	528,070	423,235	0	0	0	0	0	0	0	0	50,000	0	0	0	0	54,835	0	0
055.4916	Census and	Economic D	Data Coord	ination														
055.4916.01	81,511	72,161	0	0	0	0	0	0	0	0	0	0	0	0	0	9,350	0	0
Census and E	conomic Data C	oordination																
Project Total	81,511	72,161	0	0	0	0	0	0	0	0	0	0	0	0	0	9,350	0	0
Program Total	2,036,306	1,214,015	0	0	0	0	0	0	0	0	665,000	0	0	0	0	157,291	0	0
060	CORRIDO	R PLANNI	NG															
060.0124	Corridor Pla																	
060.0124.01	387,106	340,934	0	0	0	0	0	0	0	0	2,000	0	0	0	0	44,172	0	0
Multimodal Co	orridor Planning																	
060.0124.02	41,226	36,497	0	0	0	0	0	0	0	0	0	0	0	0	0	4,729	0	0
Multimodal Re	esearch and Pla	nning Tools																
Project Total	428,332	377,431	0	0	0	0	0	0	0	0	2,000	0	0	0	0	48,901	0	0
Program Total	428,332	377,431	0	0	0	0	0	0	0	0	2,000	0	0	0	0	48,901	0	0

4/14/2024 Page 6 of 27

	Total	FHWA PL	FHWA PL TC	FHWA PL Carryover	FTA 5303	FTA 5303 TC	FTA 5303 Carryover	FHWA SP&R/P	FTA 5304	Federal Other	TDA	SB1 Competitive	SB1 Formula	SHA	State Other	In-Kind Commits	Cash/Local Other Cre a	Total edits Not revenue
065	SUSTAINA	BILITY PR	ROGRAM															
065.0137	Sustainabilit	y Program																
065.0137.08	203,668	0	0	0	0	0	0	0	0	0	203,668	0	0	0	0	0	0	0
Sustainability	y Recognition Awa	ards																
Project Total	203,668	0	0	0	0	0	0	0	0	0	203,668	0	0	0	0	0	0	0
065.4092	GHG Adapta	tion Framew	vork															
065.4092.01	206,358	164,097	0	0	0	0	0	0	0	0	21,000	0	0	0	0	21,261	0	0
Adaptation A	nalysis																	
Project Total	206,358	164,097	0	0	0	0	0	0	0	0	21,000	0	0	0	0	21,261	0	0
065.4853																		
065.4853.01	8,437	0	0	0	0	0	0	0	0	0	8,437	0	0	0	0	0	0	0
Greenhouse (Gas Reduction Fu	ınd (GGRF) Ted	chnical Assist	tance														
Project Total	8,437	0	0	0	0	0	0	0	0	0	8,437	0	0	0	0	0	0	0
065.4858	Regional Res	siliency Ana	lysis															
065.4858.01	321,403	283,210	0	0	0	0	0	0	0	0	1,500	0	0	0	0	36,693	0	0
Regional Res	siliency Analysis																	
Project Total	321,403	283,210	0	0	0	0	0	0	0	0	1,500	0	0	0	0	36,693	0	0
065.4876	Priority Agric	cultural Lan	ds															
065.4876.01	812,690	144,029	0	0	0	0	0	0	0	0	150,000	0	0	0	500,000	18,661	0	0
Priority Agric	cultural Lands																	
Project Total	812,690	144,029	0	0	0	0	0	0	0	0	150,000	0	0	0	500,000	18,661	0	0

4/14/2024 Page 7 of 27

	Total	FHWA PL	FHWA PL TC	FHWA PL Carryover	FTA 5303	FTA 5303 TC	FTA 5303 Carryover	FHWA SP&R/P	FTA 5304	Federal Other	TDA	SB1 Competitive	SB1 Formula	SHA	State Other	In-Kind Commits	Cash/Local Other C	Total redits Not a revenue
065.4878	Natural & Aç	gricultural L	ands Policy	y Developn	nent & Im	plementati	on											
065.4878.01	340,935	140,394	0	0	0	142,351	0	0	0	0	40,000	0	0	0	0	18,190	0	16,328
Natural & Agr	ricultural Lands F	Policy Develop	ment & Impler	mentation														
Project Total	340,935	140,394	0	0	0	142,351	0	0	0	0	40,000	0	0	0	0	18,190	0	16,328
065.4918	Priority Deve	elopment A	rea Strateg	y Implemer	ntation													
065.4918.01	358,258	. 317,165	0	0	0	0	0	0	0	0	0	0	0	0	0	41,093	0	0
	lopment Area Str		entation															
Project Total		317,165	0	0	0	0	0	0	0	0	0	0	0	0	0	41,093	0	0
Program Total	2,251,749	1,048,895	0	0	0	142,351	0	0	0	0	424,605	0	0	0	500,000	135,898	0	16,328
070	070 MODELING																	
070.0130	Regional Tra	ansp. Model	Developme	ent and Ma	intenance	е												
070.0130.10	1,267,662	525,276	0	525,275	0	0	0	0	0	0	81,000	0	0	0	0	136,111	0	0
Model Enhan	cement and Main	ntenance																
070.0130.12	899,993	0	0	0	615,277	200,000	0	0	0	0	5,000	0	0	0	0	79,716	0	22,940
Heavy Duty T	ruck (HDT) Mode	el Update																
070.0130.13	941,189	228,419	0	602,159	0	0	0	0	0	0	3,000	0	0	0	0	107,611	0	0
Activity-Base	ed Model (ABM) D	Development ar	nd Support															
Project Total	3,108,844	753,695	0	1,127,434	615,277	200,000	0	0	0	0	89,000	0	0	0	0	323,438	0	22,940
070.0132	Regional an	d Subragion	al Madal C	oordinatio	n/Outrood	.h												
				0			0	0	0	0	0	0	0	0	0	10 206	0	0
070.0132.01	168,312	149,006	0		0	0	0	0	U	U	U	0	U	0	U	19,306	0	0
	Model Developmo				2	0	0	0	^	0	0	2	0	0	0	26.054	0	2
070.0132.04	314,329	278,275	0	0	0	0	0	0	0	0	0	0	0	0	0	36,054	0	0

Page 8 of 27

	Total	FHWA PL	FHWA PL TC	FHWA PL Carryover	FTA 5303	FTA 5303 TC	FTA 5303 Carryover	FHWA SP&R/P	FTA 5304	Federal Other	TDA	SB1 Competitive	SB1 Formula	SHA	State Other	In-Kind Commits	Cash/Local Other	Total Credits Not a revenue
Regional Mod	deling Coordinati	on and Modeling	g Task Force															
070.0132.08	632,029	559,535	0	0	0	0	0	0	0	0	0	0	0	0	0	72,494	0	0
Model Data D	istribution and S	upport																
Project Total	1,114,670	986,816	0	0	0	0	0	0	0	0	0	0	0	0	0	127,854	0	0
070.0147	Model Appli	cation & Ana	ılysis															
070.0147.01	957,581	847,746	0	0	0	0	0	0	0	0	0	0	0	0	0	109,835	0	0
RTP/FTIP Mod	deling, Coordinat	tion and Analysi	is															
070.0147.03	338,523	299,694	0	0	0	0	0	0	0	0	0	0	0	0	0	38,829	0	0
Special Plann	ning Studies Mod	eling and Analy	sis															
Project Total	1,296,104	1,147,440	0	0	0	0	0	0	0	0	0	0	0	0	0	148,664	0	0
070.2665	Scenario Pla	nning and G	rowth Fore	ecasting														
070.2665.01	998,869	881,642	0	0	0	0	0	0	0	0	3,000	0	0	0	0	114,227	0	0
Scenario Plan	nning and Modeli	ng																
070.2665.02	2,449,978	1,518,517	0	0	0	0	0	0	0	0	659,911	0	0	0	0	271,550	0	0
Growth Forec	asting - Develop	ment, Outreach	, and Collabo	ration														
Project Total	3,448,847	2,400,159	0	0	0	0	0	0	0	0	662,911	0	0	0	0	385,777	0	0
Program Total	8,968,465	5,288,110	0	1,127,434	615,277	200,000	0	0	0	0	751,911	0	0	0	0	985,733	0	22,940
080	PERFORM	IANCE ASS	SESSMEI	NT MON	ITODIN <i>O</i>	2 & STD A	TECV											
080.0153	Performance			•		GUINF	AILUI											
080.0153.04	132,255	117,085	0	0	0	0	0	0	0	0	0	0	0	0	0	15,170	0	0
Regional Ass		,000	Ŭ	J	J	J	J	J	Ŭ	J	J	3	J	Ŭ	Ŭ	13,110	3	Ü
080.0153.05	478,978	424,039	0	0	0	0	0	0	0	0	0	0	0	0	0	54,939	0	0

Page 9 of 27

	Total	FHWA PL	FHWA PL TC	FHWA PL Carryover	FTA 5303	FTA 5303 TC	FTA 5303 Carryover	FHWA SP&R/P	FTA 5304	Federal Other	TDA	SB1 Competitive	SB1 Formula	SHA	State Other	In-Kind Commits	Cash/Local Other C	Total redits Not a revenue
Environmenta	al Justice Outreac	h and Policy Co	ordination															
Project Total	611,233	541,124	0	0	0	0	0	0	0	0	0	0	0	0	0	70,109	0	0
Program Total	611,233	541,124	0	0	0	0	0	0	0	0	0	0	0	0	0	70,109	0	0
090 090.0148	PUBLIC IN				ATIONS													
090.0148.01	4,539,642	0	0	0	1,718,878	542,000	1,731,704	0	0	0	100,000	0	0	0	0	447,060	0	62,168
Public Informa	ation and Commu	nication																
090.0148.02	781,830	0	0	0	478,796	236,000	0	0	0	0	5,000	0	0	0	0	62,034	0	27,070
Media Suppor	rt for Planning Ac	tivities																
Project Total	5,321,472	0	0	0	2,197,674	778,000	1,731,704	0	0	0	105,000	0	0	0	0	509,094	0	89,238
Program Total	5,321,472	0	0	0	2,197,674	778,000	1,731,704	0	0	0	105,000	0	0	0	0	509,094	0	89,238
095	REGIONAL	. OUTREA	CH AND	PUBLIC	PARTIC	IPATION												
095.1533	Regional Tra	nsportation l	Plan Deve	lopment O	utreach													
095.1533.01	708,253	0	0	0	230,136	440,300	0	0	0	0	8,000	0	0	0	0	29,817	0	50,503
Regional Tran	sportation Plan C	Outreach																
095.1533.02	557,200	0	0	0	0	0	0	0	0	0	557,200	0	0	0	0	0	0	0
Regional Plan	ning & Policy Inte	ern Program																
Project Total	1,265,453	0	0	0	230,136	440,300	0	0	0	0	565,200	0	0	0	0	29,817	0	50,503

4/14/2024 Page 10 of 27

	Total	FHWA PL	FHWA PL TC	FHWA PL Carryover	FTA 5303	FTA 5303 TC	FTA 5303 Carryover	FHWA SP&R/P	FTA 5304	Federal Other	TDA	SB1 Competitive	SB1 Formula	SHA	State Other	In-Kind Commits	Cash/Local Other C	Total redits Not a revenue
095.1633	Regional Out	treach and P	Public Part	icipation														
095.1633.01	4,052,686	0	0	0	3,557,742	0	0	0	0	0	34,000	0	0	0	0	460,944	0	0
Public Involve	ement																	
Project Total	4,052,686	0	0	0	3,557,742	0	0	0	0	0	34,000	0	0	0	0	460,944	0	0
095.4906	Tribal Gover	nment Enga	gement															
095.4906.01	125,383	0	0	0	57,883	0	0	0	0	0	60,000	0	0	0	0	7,500	0	0
Tribal Govern	ment Engagemer	nt																
Project Total	125,383	0	0	0	57,883	0	0	0	0	0	60,000	0	0	0	0	7,500	0	0
Program Total	5,443,522	0	0	0	3,845,761	440,300	0	0	0	0	659,200	0	0	0	0	498,261	0	50,503
100	INTELLIGE	INT TO AN	SDODTA	TION SV	CTEMS /	/ITQ\ ANI	N SMADT	CITIES										
100.1630	Intelligent Tr				31 LIVIS	(IIO) ANL	JOWIANI	CITILS										
100.1630.02	69,450	61,484	o oysteins	0	0	0	0	0	0	0	0	0	0	0	0	7,966	0	0
	ansportation Syste			O	U	O	U	O	U	U	U	U	U	U	U	7,900	O	U
100.1630.04	168,813	15,769	0	0	0	0	0	0	0	0	151,000	0	0	0	0	2,044	0	0
	Architecture Upda		U	U	U	U	U	U	U	U	151,000	U	U	U	U	2,044	U	U
_	238,263	77,253	0	0	0	0	0	0	0	0	151,000	0	0	0	0	10,010	0	0
Project Total	230,263	77,253	U	U	U	U	U	U	U	U	151,000	U	Ū	U	U	10,010	U	U
100.4901	Broadband P	Program																
100.4901.01	814,798	453,250	0	0	0	0	0	0	0	0	102,500	0	0	0	0	59,048	200,000	0
Broadband Pl	lanning																	
100.4901.02	480,861	0	0	0	0	0	0	0	0	0	0	0	0	0	480,861	0	0	0

	Total	FHWA PL	FHWA PL TC	FHWA PL Carryover	FTA 5303	FTA 5303 TC	FTA 5303 Carryover	FHWA SP&R/P	FTA 5304	Federal Other	TDA	SB1 Competitive	SB1 Formula	SHA	State Other	In-Kind Commits	Cash/Local Other C	Total Credits Not a revenue
CPUC LATA I	Last Mile Services	3																
Project Total	1,295,659	453,250	0	0	0	0	0	0	0	0	102,500	0	0	0	480,861	59,048	200,000	0
100.4911	Smart Cities	& Mobility I	nnovations	s														
100.4911.01	856,793	244,898	0	0	0	0	0	0	0	510,965	69,201	0	0	0	0	31,729	0	0
Smart Cities	Strategic Plan																	
100.4911.02	476,340	144,754	0	0	0	0	0	0	0	268,097	44,735	0	0	0	0	18,754	0	0
Transportation	on User Fee - Plar	ning Groundw	ork Project F	Phase II														
100.4911.03	417,188	149,414	0	0	0	0	0	0	0	219,921	28,495	0	0	0	0	19,358	0	0
SB743 Mitiga	tion Support																	
100.4911.04	476,443	65,455	0	0	0	0	0	0	0	267,810	34,697	0	0	0	100,000	8,481	0	0
Supporting Ir	nfrastructure for Z	ero-Emission I	Medium and	Heavy-Duty T	ruck Study													
100.4911.05	139,232	0	0	0	0	0	0	0	0	123,261	15,971	0	0	0	0	0	0	0
Express Trav	el Choices Phase	III																
100.4911.06	100,000	0	0	0	0	0	0	0	0	88,530	11,470	0	0	0	0	0	0	0
Innovative Cl	ean Transit Regio	nal Assessmer	nt															
Project Total	2,465,996	604,521	0	0	0	0	0	0	0	1,478,584	204,569	0	0	0	100,000	78,322	0	0
100.4942	SCAG Digital		_															
100.4937.01	265,628	0	0	0	0	0	0	0	0	265,628	0	0	0	0	0	0	0	0
	Equity Program																	
100.4937.02	18,055	0	0	0	0	0	0	0	0	18,055	0	0	0	0	0	0	0	0

	Total	FHWA PL	FHWA PL TC	FHWA PL Carryover	FTA 5303	FTA 5303 TC	FTA 5303 Carryover	FHWA SP&R/P	FTA 5304	Federal Other	TDA	SB1 Competitive	SB1 Formula	SHA	State Other	In-Kind Commits	Cash/Local Other C	Total Credits Not a revenue
SCAG Digital E	Equity Program	(Management ar	nd Administr	ative)														
Project Total	283,683	0	0	0	0	0	0	0	0	283,683	0	0	0	0	0	0	0	0
Program Total	4,283,601	1,135,024	0	0	0	0	0	0	0	1,762,267	458,069	0	0	0	580,861	147,380	200,000	0
115	CLEAN TE	CHNOLOG	Y PROG	RAM														
115.4912	Clean Techn	ology Progra	am															
115.4912.01	425,905	377,053	0	0	0	0	0	0	0	0	0	0	0	0	0	48,852	0	0
Clean Technolo	ogy Program																	
115.4912.03	13,980	0	0	0	0	0	0	0	0	13,980	0	0	0	0	0	0	0	0
Al-Based Mobil	lity Monitoring	System and Ana	llytics Demoi	nstration Pilo	t													
Project Total	439,885	377,053	0	0	0	0	0	0	0	13,980	0	0	0	0	0	48,852	0	0
Program Total	439,885	377,053	0	0	0	0	0	0	0	13,980	0	0	0	0	0	48,852	0	0
120	OWP DEV	ELOPMEN ⁻	T AND A	DMINIST	RATION													
120.0175	OWP Develo	pment & Adr	ministratio	n														
120.0175.01	1,310,058	0	0	0	1,153,577	0	0	0	0	0	7,026	0	0	0	0	149,455	0	0
OWP Developm	nent & Adminis	tration																
Project Total	1,310,058	0	0	0	1,153,577	0	0	0	0	0	7,026	0	0	0	0	149,455	0	0
Program Total	1,310,058	0	0	0	1,153,577	0	0	0	0	0	7,026	0	0	0	0	149,455	0	0

130 GOODS MOVEMENT

4/14/2024 Page 13 of 27

	Total	FHWA PL	FHWA PL TC	FHWA PL Carryover	FTA 5303	FTA 5303 TC	FTA 5303 Carryover	FHWA SP&R/P	FTA 5304	Federal Other	TDA	SB1 Competitive	SB1 Formula	SHA	State Other	In-Kind Commits	Cash/Local Other C	Total redits Not a revenue
130.0162	Goods Move	ement																
130.0162.02	100,167	88,677	0	0	0	0	0	0	0	0	0	0	0	0	0	11,490	0	0
Regional Part	tner Agency Coll	aboration																
130.0162.18	1,134,892	947,175	0	0	0	0	0	0	0	0	65,000	0	0	0	0	122,717	0	0
Goods Mover	ment Planning																	
130.0162.19	54,858	0	0	0	0	0	0	0	0	54,858	0	0	0	0	0	0	0	0
Curb Manage	ement & Integrate	ed Strategies to	Catalyze Mar	ket Adoption	of EVs													
130.0162.20	2,594,100	0	0	0	0	0	0	0	0	2,296,556	297,544	0	0	0	0	0	0	0
Comprehensi	ive Sustainable I	Freight Plan																
130.0162.21	1,229,660	0	0	0	0	0	0	0	0	1,088,618	141,042	0	0	0	0	0	0	0
Last Mile Frei	ight Program Ph	ase 2																
130.0162.22	564,780	0	0	0	0	0	0	0	0	500,000	64,780	0	0	0	0	0	0	0
Alternative Te	echnology Asses	ssment for Freig	ht															
Project Total	5,678,457	1,035,852	0	0	0	0	0	0	0	3,940,032	568,366	0	0	0	0	134,207	0	0
Program Total	5,678,457	1,035,852	0	0	0	0	0	0	0	3,940,032	568,366	0	0	0	0	134,207	0	0
140		AND RAIL		NG														
140.0121	Transit and	Rail Planning	g															
140.0121.01	597,012	0	0	0	524,108	0	0	0	0	0	5,000	0	0	0	0	67,904	0	0
Transit Plann	ning																	
140.0121.02	471,839	0	0	0	417,719	0	0	0	0	0	0	0	0	0	0	54,120	0	0
Passenger Ra	ail Planning																	
140.0121.08	173,688	0	0	0	60,142	0	0	0	0	0	105,753	0	0	0	0	7,793	0	0

4/14/2024 Page 14 of 27

	Total	FHWA	FHWA	FHWA PL	FTA 5303	FTA 5303	FTA 5303	FHWA	FTA 5304	Federal	TDA	SB1	SB1 Formula	SHA	State	In-Kind	Cash/Local	Total
		PL	PL TC	Carryover		тс	Carryover	SP&R/P		Other		Competitive			Other	Commits		redits Not a revenue
Transit Perfor	rmance Monitoring	and Target So	etting															
Project Total	1,242,539	0	0	0	1,001,969	0	0	0	0	0	110,753	0	0	0	0	129,817	0	0
Program Total	1,242,539	0	0	0	1,001,969	0	0	0	0	0	110,753	0	0	0	0	129,817	0	0
156	CLIMATE A	DAPTATI	ON PLA	NNING														
156.4944	The Soboba T	ribal Clima	te Change	Adaptation	on Plan													
156.4939.01	306,058	0	0	0	0	0	0	0	0	0	6,099	0	0	299,959	0	0	0	0
The Soboba T	Γribal Climate Char	ige Adaptatio	n Plan															
Project Total	306,058	0	0	0	0	0	0	0	0	0	6,099	0	0	299,959	0	0	0	0
Program Total	306,058	0	0	0	0	0	0	0	0	0	6,099	0	0	299,959	0	0	0	0
225	SPECIAL G	RANT PR	OJECTS	3														
225.3564	SO. CALIF. Ad	tive Trans	portation S	Safety & E	ncourager	ment Camp	aign											
225.3564.14	53,443	0	0	0	0	0	0	0	0	0	53,443	0	0	0	0	0	0	0
SCAG 2019 L	ocal Demonstration	n Initiative																
225.3564.19	740,007	0	0	0	0	0	0	0	0	533,805	206,202	0	0	0	0	0	0	0
FY24 OTS - Po	edestrian and Bicy	cle Safety Pro	gram															
225.3564.20	47,958	0	0	0	0	0	0	0	0	47,958	0	0	0	0	0	0	0	0
SCAG Transp	ortation Safety Pre	edictive Model	ling and Ana	lysis Platforr	n													
Project Total	841,408	0	0	0	0	0	0	0	0	581,763	259,645	0	0	0	0	0	0	0

	Total	FHWA PL	FHWA PL TC	FHWA PL Carryover	FTA 5303	FTA 5303 TC	FTA 5303 Carryover	FHWA SP&R/P	FTA 5304	Federal Other	TDA	SB1 Competitive	SB1 Formula	SHA	State Other	In-Kind Commits	Cash/Local Other	Total Credits Not a revenue
225.4955	Safe Streets	and Roads f	or All															
225.4955.01	12,000,000	0	0	0	0	0	0	0	0	12,000,000	0	0	0	0	0	0	0	0
Safe Streets a	and Roads for All																	
Project Total	12,000,000	0	0	0	0	0	0	0	0	12,000,000	0	0	0	0	0	0	0	0
Program Total	12,841,408	0	0	0	0	0	0	0	0	12,581,763	259,645	0	0	0	0	0	0	0
230	REGIONAL	. AVIATION	N AND A	IRPORT (GROUNI	D ACCES	S PLANN	IING										
230.0174	Aviation Sys	tem Planning	9															
230.0174.05	615,879	487,693	0	0	0	0	0	0	0	0	65,000	0	0	0	0	63,186	0	0
Regional Avia	ation Program Dev	elopment and l	Implementati	on in suppor	of RTP/SC	s												
Project Total	615,879	487,693	0	0	0	0	0	0	0	0	65,000	0	0	0	0	63,186	0	0
Program Total	615,879	487,693	0	0	0	0	0	0	0	0	65,000	0	0	0	0	63,186	0	0
235	LOCAL INF	ORMATIO	N SERVI	ICES PRO	OGRAM													
235.4900	Local Informa	ation Service	es Team(L	IST)														
235.4900.01	427,038	378,056	0	0	0	0	0	0	0	0	0	0	0	0	0	48,982	0	0
LIST - Genera	al Plan Technical /	Assistance, RDI	P Technical A	Assistance, o	Local Data	Exchange Te	echnical Assis	stance										
235.4900.02	268,688	0	0	0	0	0	0	0	0	0	268,688	0	0	0	0	0	0	0
Local Technic	cal Assistance and	d Toolbox Tues	days															
Project Total	695,726	378,056	0	0	0	0	0	0	0	0	268,688	0	0	0	0	48,982	0	0
Program Total	695,726	378,056	0	0	0	0	0	0	0	0	268,688	0	0	0	0	48,982	0	0

267 CLEAN CITIES PROGRAM

4/14/2024 Page 16 of 27

	Total	FHWA PL	FHWA PL TC	FHWA PL Carryover	FTA 5303	FTA 5303 TC	FTA 5303 Carryover	FHWA SP&R/P	FTA 5304	Federal Other	TDA	SB1 Competitive	SB1 Formula	SHA	State Other	In-Kind Commits	Cash/Local Other Cr	Total edits Not a revenue
267.1241	Clean Cities (Coalition																
267.1241.04	106,190	0	0	0	0	0	0	0	0	106,190	0	0	0	0	0	0	0	0
SCAG and Do	OE/NETL Clean Cit	ies Coalition C	oordination															
Project Total	106,190	0	0	0	0	0	0	0	0	106,190	0	0	0	0	0	0	0	0
Program Total	106,190	0	0	0	0	0	0	0	0	106,190	0	0	0	0	0	0	0	0
275	SUSTAINA	BLE COMI	MUNITIE	S PROG	RAM													
275.4823	Sustainability	Planning G	rant Prog	ram														
275.4823.08	1,834,442	0	0	0	0	0	0	0	0	0	236,951	0	1,593,540	0	0	3,951	0	0
Connect SoC	Cal Implementation	Call for Project	ts (SCP Call	4) (FY24 SB	1 Formula)													
275.4823.09	564,780	0	0	0	0	0	0	0	0	0	64,780	0	500,000	0	0	0	0	0
2024 Sustain	able Communities	Program (FY25	SB 1 Form	ula)														
Project Total	2,399,222	0	0	0	0	0	0	0	0	0	301,731	0	2,093,540	0	0	3,951	0	0
275.4882	Sustainable C	Communities	s Program	(SCP) - Pr	oject Deli	very												
275.4882.03	282,391	0	0	0	0	0	0	0	0	0	0	0	250,000	0	0	32,391	0	0
Sustainable (Communities Prog	ram (SCP) - Pro	ject Deliver	y (FY24 SB 1	Formula)													
275.4882.04	441,401	0	0	0	0	0	0	0	0	0	0	0	390,772	0	0	50,629	0	0
Sustainable (Communities Prog	ram (SCP) - Pro	ject Deliver	y (FY25 SB 1	Formula)													
Project Total	723,792	0	0	0	0	0	0	0	0	0	0	0	640,772	0	0	83,020	0	0
275.4892	Sustainable C	Communities	s Program	- 2020 Cal	II 1 (FY22	SB 1 Form	ula)											
275.4892.02	1,597,212	0	0	0	0	0	0	0	0	0	113,542	0	0	0	1,483,670	0	0	0

4/14/2024 Page 17 of 27

	Total	FHWA PL	FHWA PL TC	FHWA PL Carryover	FTA 5303	FTA 5303 TC	FTA 5303 Carryover	FHWA SP&R/P	FTA 5304	Federal Other	TDA	SB1 Competitive	SB1 Formula	SHA	State Other	In-Kind Commits		Total redits Not a revenue
Sustainable C	ommunities Progr	am - 2020 Call	1 (ATP Cycle	÷ 5)														
Project Total	1,597,212	0	0	0	0	0	0	0	0	0	113,542	0	0	0	1,483,670	0	0	0
275.4893	Mobility as a \$	Service (Maa	aS) and Tr	ansit Pilot	Feasibilit	ty (FY 23 S	B 1 Formula	a)										
275.4893.01	70,000	0	0	0	0	0	0	0	0	0	8,029	0	61,971	0	0	0	0	0
Mobility as a S	Service (MaaS) and	l Transit Pilot F	Feasibility (F	Y 23 SB 1 Fo	rmula)													
Project Total	70,000	0	0	0	0	0	0	0	0	0	8,029	0	61,971	0	0	0	0	0
275.4895	Sustainable C	ommunities	Program	- 2020 Cal	I 3													
275.4895.02	100,000	0	0	0	0	0	0	0	0	0	11,470	0	88,530	0	0	0	0	0
Sustainable C	ommunities Progr	am - 2020 Call	3 (FY23 SB 1	Formula)														
Project Total	100,000	0	0	0	0	0	0	0	0	0	11,470	0	88,530	0	0	0	0	0
275.4923	Highways to E	Boulevards I	Regional S	Study														
275.4923.01	396,000	0	0	0	0	0	0	0	0	316,800	9,084	0	70,116	0	0	0	0	0
Highways to E	Boulevards Region	al Study (FY23	SB 1 Formu	la)														
Project Total	396,000	0	0	0	0	0	0	0	0	316,800	9,084	0	70,116	0	0	0	0	0
			_	-		_	_					-		-				
Program Total	5,286,226	0	0	0	0	0	0	0	0	316,800	443,856	0	2,954,929	0	1,483,670	86,971	0	0

280 FUTURE COMMUNITIES INITIATIVE

	Total	FHWA PL	FHWA PL TC	FHWA PL Carryover	FTA 5303	FTA 5303 TC	FTA 5303 Carryover	FHWA SP&R/P	FTA 5304	Federal Other	TDA	SB1 Competitive	SB1 Formula	SHA	State Other	In-Kind Commits		Total redits Not a revenue
280.4832	Regional Data	a Platform																
280.4832.08	178,319	0	0	0	0	0	0	0	0	0	8,602	0	157,866	0	0	11,851	0	0
Regional Data	a Platform Manage	ement and Enha	ncement (F	Y25 SB 1 For	mula)													
Project Total	178,319	0	0	0	0	0	0	0	0	0	8,602	0	157,866	0	0	11,851	0	0
280.4945	Activity-Base	d Model (AB	BM) Develo	opment and	d Support	: (FY25 SB	1 Formula)											
280.4945.01	75,000	0	0	0	0	0	0	0	0	0	8,602	0	66,398	0	0	0	0	0
Activity-Base	d Model (ABM) De	velopment and	Support (F)	/25 SB 1 Forr	mula)													
Project Total	75,000	0	0	0	0	0	0	0	0	0	8,602	0	66,398	0	0	0	0	0
Program Total	253,319	0	0	0	0	0	0	0	0	0	17,204	0	224,264	0	0	11,851	0	0
290	RESEARCH	I, PLANNI	NG AND	ENGAG	EMENT	FOR SUS	STAINABL	E COMI	MUNITIES	6								
290.4827	Mobility Inno	vations & Inc	centives -	- Revealed	Preference	ce Demons	tration Stud	dy										
290.4827.03	1,097,309	0	0	0	0	0	0	0	0	612,550	484,759	0	0	0	0	0	0	0
Mobility Inno	vations & Incentiv	es Study																
Project Total	1,097,309	0	0	0	0	0	0	0	0	612,550	484,759	0	0	0	0	0	0	0
290.4862	Open Space S	Strategic Pla	ın															
290.4862.04	60,000	0	0	0	0	0	0	0	0	0	15,735	0	44,265	0	0	0	0	0
Regional Adv	ance Mitigation ar	nd Conservation	n Planning (FY24 SB 1 Fo	ormula)													
290.4862.05	498,077	0	0	0	0	0	0	0	0	0	0	0	440,947	0	0	57,130	0	0
Regional Adv	ance Mitigation ar	nd Conservation	n Planning (FY25 SB 1 Fo	ormula)													
Project Total	558,077	0	0	0	0	0	0	0	0	0	15,735	0	485,212	0	0	57,130	0	0

4/14/2024 Page 19 of 27

	Total	FHWA PL	FHWA PL TC	FHWA PL Carryover	FTA 5303	FTA 5303 TC	FTA 5303 Carryover	FHWA SP&R/P	FTA 5304	Federal Other	TDA C	SB1 competitive	SB1 Formula	SHA	State Other	In-Kind Commits	Cash/Local Other Cr	Total edits Not a revenue
290.4871	Connect SoCa	al Implemen	itation															
290.4871.04	564,781	0	0	0	0	0	0	0	0	0	0	0	500,000	0	0	64,781	0	0
Connect SoC	al Implementation ((FY24 SB 1 Fo	rmula)															
290.4871.05	1,495,983	0	0	0	0	0	0	0	0	0	0	0	1,324,393	0	0	171,590	0	0
Connect SoC	al Implementation (FY25 SB 1 Fo	rmula)															
Project Total	2,060,764	0	0	0	0	0	0	0	0	0	0	0	1,824,393	0	0	236,371	0	0
290.4896	Regional Resi	liency Anal	ysis															
290.4896.02	170,000	0	0	0	0	0	0	0	0	0	19,499	0	150,501	0	0	0	0	0
Regional Res	iliency Analysis (F)	Y23 SB 1 Form	nula)															
290.4896.03	146,707	0	0	0	0	0	0	0	0	0	16,402	0	129,879	0	0	426	0	0
Regional Res	iliency Analysis (F)	Y25 SB 1 Form	nula)															
Project Total	316,707	0	0	0	0	0	0	0	0	0	35,901	0	280,380	0	0	426	0	0
290.4913	Civic Spark Cl	limate Fello	ws															
290.4913.02	57,000	0	0	0	0	0	0	0	0	0	6,537	0	50,463	0	0	0	0	0
Civic Spark C	limate Fellows (FY2	24 SB 1 Formu	ula)															
290.4913.03	215,057	0	0	0	0	0	0	0	0	0	10,094	0	190,389	0	0	14,574	0	0
Civic Spark C	limate Fellows (FY2	25 SB 1 Formu	ula)															
Project Total	272,057	0	0	0	0	0	0	0	0	0	16,631	0	240,852	0	0	14,574	0	0
290.4914	Land Use Alte	rnatives De	evelopme	nt														
290.4914.01	300,000	0	0	0	0	0	0	0	0	0	34,410	0	265,590	0	0	0	0	0
Land Use Alt	ernatives Developm	nent (FY23 SB	1 Formula)															
290.4914.02	111,130	0	0	0	0	0	0	0	0	0	0	0	98,383	0	0	12,747	0	0

4/14/2024 Page 20 of 27

	Total	FHWA PL	FHWA PL TC	FHWA PL Carryover	FTA 5303	FTA 5303 TC	FTA 5303 Carryover	FHWA SP&R/P	FTA 5304	Federal Other	TDA	SB1 Competitive	SB1 Formula	SHA	State Other	In-Kind Commits		Total edits Not a revenue
Land Use Alter	natives Developm	ent (FY25 SB	1 Formula)															
Project Total	411,130	0	0	0	0	0	0	0	0	0	34,410	0	363,973	0	0	12,747	0	0
290.4915	Connect SoCa	I - Develop	ment of L	and Use St	rategies													
290.4915.02	50,000	0	0	0	0	0	0	0	0	0	5,735	0	44,265	0	0	0	0	0
Connect SoCal	I - Development of	Land Use Str	ategies (FY	24 SB 1 Form	ula)													
290.4915.03	750,198	0	0	0	0	0	0	0	0	0	22,940	0	664,150	0	0	63,108	0	0
Connect SoCal	I - Development of	Land Use Str	ategies (FY	25 SB 1 Form	ula)													
290.4915.04	181,981	0	0	0	0	0	0	0	0	0	20,873	0	161,108	0	0	0	0	0
Connect SoCal	I-Development of 1	15-Minute Con	nmunity Str	ategies (FY23	SB 1 Formu	ıla)												
Project Total	982,179	0	0	0	0	0	0	0	0	0	49,548	0	869,523	0	0	63,108	0	0
290.4919	Regional Adva	anced Mitig	ation Pro	gram Deve	lopment													
290.4919.01	31,101	0	0	0	0	0	0	0	0	0	0	0	27,533	0	0	3,568	0	0
Regional Adva	nced Mitigation Pr	rogram Develo	opment (FY2	23 SB 1 Formu	ıla)													
Project Total	31,101	0	0	0	0	0	0	0	0	0	0	0	27,533	0	0	3,568	0	0
290.4924	Regional Hous	sing Progra	ım															
290.4924.01	560,356	0	0	0	0	0	0	0	0	0	560,356	0	0	0	0	0	0	0
Regional Hous	ing Program																	
Project Total	560,356	0	0	0	0	0	0	0	0	0	560,356	0	0	0	0	0	0	0
290.4931	SCAG Regiona	al Travel Su	ırvey															
290.4931.01	650,000	0	0	0	0	0	0	0	0	0	17,205	0	132,795	0	0	0	500,000	0

4/14/2024 Page 21 of 27

	Total	FHWA PL	FHWA PL TC	FHWA PL Carryover	FTA 5303	FTA 5303 TC	FTA 5303 Carryover	FHWA SP&R/P	FTA 5304	Federal Other	TDA	SB1 Competitive	SB1 Formula	SHA	State Other	In-Kind Commits	Cash/Local Other C	Total redits Not a revenue
SCAG Region	nal Travel Survey (F	Y24 SB 1 Forr	nula)															
290.4931.02	437,931	0	0	0	0	0	0	0	0	0	25,807	0	387,700	0	0	24,424	0	0
SCAG Region	nal Travel Survey (F	Y25 SB 1 Forr	mula)															
Project Total	1,087,931	0	0	0	0	0	0	0	0	0	43,012	0	520,495	0	0	24,424	500,000	0
290.4946	Connect SoCa	al Performai	nce Meas	urement &	Monitorin	g (FY25 SE	3 1 Formula	1)										
290.4946.01	200,000	0	0	0	0	0	0	0	0	0	22,940	0	177,060	0	0	0	0	0
Connect SoC	al Performance Me	asurement & N	Monitoring (FY25 SB 1 Fo	rmula)													
Project Total	200,000	0	0	0	0	0	0	0	0	0	22,940	0	177,060	0	0	0	0	0
290.4947	Regional Part	ner Agency	Collabor	ation (FY25	SB 1 For	mula)												
290.4947.01	100,000	0	0	0	0	0	0	0	0	0	11,470	0	88,530	0	0	0	0	0
Regional Par	tner Agency Collab	oration (FY25	SB 1 Formu	ıla)														
Project Total	100,000	0	0	0	0	0	0	0	0	0	11,470	0	88,530	0	0	0	0	0
290.4948	Scenario Plan	ning and M	odeling (I	FY25 SB 1 I	Formula)													
290.4948.01	75,000	0	0	0	0	0	0	0	0	0	8,602	0	66,398	0	0	0	0	0
Scenario Plai	nning and Modeling	j (FY25 SB 1 F	ormula)															
Project Total	75,000	0	0	0	0	0	0	0	0	0	8,602	0	66,398	0	0	0	0	0
290.4949	Connect SoCa	al Developm	ent (FY2	5 SB 1 Forr	nula)													
290.4949.01	200,000	0	0	0	0	0	0	0	0	0	22,940	0	177,060	0	0	0	0	0
Connect SoC	al Development (F)	/25 SB 1 Form	ula)															
Project Total	200,000	0	0	0	0	0	0	0	0	0	22,940	0	177,060	0	0	0	0	0

4/14/2024 Page 22 of 27

	Total	FHWA PL	FHWA PL TC	FHWA PL Carryover	FTA 5303	FTA 5303 TC	FTA 5303 Carryover	FHWA SP&R/P	FTA 5304	Federal Other	TDA	SB1 Competitive	SB1 Formula	SHA	State Other	In-Kind Commits	Cash/Local Other	Total Credits Not a revenue
290.4951	CBO Strategy																	
290.4951.01	250,000	0	0	0	0	0	0	0	0	0	28,675	0	221,325	0	0	0	0	0
CBO Strategy	(FY25 SB 1 Formula	n)																
Project Total	250,000	0	0	0	0	0	0	0	0	0	28,675	0	221,325	0	0	0	0	0
Program Total	8,202,611	0	0	0	0	0	0	0	0	612,550	1,334,979	0	5,342,734	0	0	412,348	500,000	0
300 300.4891	REGIONAL E	ration (AE	3 101)		-													
300.4891.01	265,859	0	0	0	0	0	0	0	0	0	0	0	0	0	265,859	0	0	0
Reporting and	d Invoicing (AB 101)																	
Project Total	265,859	0	0	0	0	0	0	0	0	0	0	0	0	0	265,859	0	0	0
Program Total	265,859	0	0	0	0	0	0	0	0	0	0	0	0	0	265,859	0	0	0
303 303.4917	ECONOMIC E				Partnersh	nips												
303.4917.01	291,038	0	0	0	0	0	0	0	0	0	291,038	0	0	0	0	0	0	0
Economic Em	npowerment - New Fu	unding and F	Partnerships															
Project Total	291,038	0	0	0	0	0	0	0	0	0	291,038	0	0	0	0	0	0	0
Program Total	291,038	0	0	0	0	0	0	0	0	0	291,038	0	0	0	0	0	0	0
305	REGIONAL E	ARLY A	CTION F	PLANNIN	G (REAF	P) GRANT	rs prog	RAM - R	EAP 2.0									
305.4925	REAP 2.0 - Prog	grams to A	Accelerate	Transform	native Hou	using (PAT	Ή)											
305.4925.01	90,467,496	0	0	0	0	0	0	0	0	0	0	0	0	0	90,467,496	0	0	0

	Total	FHWA PL	FHWA PL TC	FHWA PL Carryover	FTA 5303	FTA 5303 TC	FTA 5303 Carryover	FHWA SP&R/P	FTA 5304	Federal Other	TDA Co	SB1 ompetitive	SB1 Formula	SHA	State Other	In-Kind Commits		Total edits Not a revenue
REAP 2.0 - Pr	ograms to Accelera	ate Transform	ative Housir	ng (PATH)														
Project Total	90,467,496	0	0	0	0	0	0	0	0	0	0	0	0	0	90,467,496	0	0	0
305.4926	REAP 2.0 - Tra	ansportatio	n Partners	ship Progra	am													
305.4926.01	76,461,754	0	0	0	0	0	0	0	0	0	0	0	0	0	76,461,754	0	0	0
REAP 2.0 - Tra	ansportation Partne	ership Progra	m															
Project Total	76,461,754	0	0	0	0	0	0	0	0	0	0	0	0	0	76,461,754	0	0	0
005 4005	DE4D 0 0 E																	
305.4927	REAP 2.0 - Ea													_				_
305.4927.01	1,000,000	0	0	0	0	0	0	0	0	0	0	0	0	0	1,000,000	0	0	0
	rly Program Initiati		_			_		_	_			_					_	_
305.4927.02	5,276,776	0	0	0	0	0	0	0	0	0	0	0	0	0	5,276,776	0	0	0
	ly Program Initiativ													_				_
305.4927.03	3,970,817	0	0	0	0	0	0	0	0	0	0	0	0	0	3,970,817	0	0	0
	ly Program Initiativ					_		_	_		_					_	_	_
305.4927.04	20,104,340	0	0	0	0	0	0	0	0	0	0	0	0	0	20,104,340	0	0	0
	ly Program Initiativ																	
Project Total	30,351,933	0	0	0	0	0	0	0	0	0	0	0	0	0	30,351,933	0	0	0
305.4928	REAP 2.0 - Pro	ogram Deve	elopment	and Outrea	ch													
305.4928.01	361,492	0	. 0	0	0	0	0	0	0	0	0	0	0	0	361,492	0	0	0
REAP 2.0 - Pr	ogram Developmer	nt and Outread	ch															
Project Total	361,492	0	0	0	0	0	0	0	0	0	0	0	0	0	361,492	0	0	0

4/14/2024 Page 24 of 27

											•	•						
	Total	FHWA PL	FHWA PL TC	FHWA PL Carryover	FTA 5303	FTA 5303 TC	FTA 5303 Carryover	FHWA SP&R/P	FTA 5304	Federal Other	TDA	SB1 Competitive	SB1 Formula	SHA	State Other	In-Kind Commits		Total Credits Not a revenue
305.4929	REAP 2.0 - F	Project Admir	nistration															
305.4929.01	5,361,871	0	0	0	0	0	0	0	0	0	0	0	0	0	5,361,871	0	0	0
REAP 2.0 - P	roject Administra	tion																
Project Total	5,361,871	0	0	0	0	0	0	0	0	0	0	0	0	0	5,361,871	0	0	0
Program Total	203,004,546	0	0	0	0	0	0	0	0	0	0	0	0	0	203,004,546	0	0	0
310	PLANNING	STRATE(SY DEVE	LOPMEN	NT AND	IMPLEMI	ENTATION	N										
310.4874	Planning Sti	ategy Develo	opment an	d Impleme	ntation													
310.4874.01	2,924,284	2,523,110	0	0	0	0	0	0	0	0	74,278	0	0	0	0	326,896	0	0
Connect SoC	al Development																	
310.4874.02	433,358	383,651	0	0	0	0	0	0	0	0	0	0	0	0	0	49,707	0	0
Connect SoC	al 2024 Impleme	ntation Strategie	es															
310.4874.03	1,331,261	1,135,628	0	0	0	0	0	0	0	0	48,500	0	0	0	0	147,133	0	0
Planning Stu	dios																	
310.4874.04	753,018	666,646	0	0	0	0	0	0	0	0	0	0	0	0	0	86,372	0	0
Connect SoC	Cal Performance M	leasurement & l	Monitoring															
Project Total	5,441,921	4,709,035	0	0	0	0	0	0	0	0	122,778	0	0	0	0	610,108	0	0
310.4883	Transportati	on Safety																
310.4883.01	202,125	178,941	0	0	0	0	0	0	0	0	0	0	0	0	0	23,184	0	0
Complete Str	eets: Transporta	tion Safety (FY2	5)															
310.4883.02	56,735	50,227	0	0	0	0	0	0	0	0	0	0	0	0	0	6,508	0	0
Transportation	on Safety																	
Project Total	258,860	229,168	0	0	0	0	0	0	0	0	0	0	0	0	0	29,692	0	0

4/14/2024 Page 25 of 27

	Total	FHWA PL	FHWA PL TC	FHWA PL Carryover	FTA 5303	FTA 5303 TC	FTA 5303 Carryover	FHWA SP&R/P	FTA 5304	Federal Other	TDA	SB1 Competitive	SB1 Formula	SHA	State Other	In-Kind Commits	Cash/Local Other	Total Credits Not a revenue
Program Total	5,700,781	4,938,203	0	0	0	0	0	0	0	0	122,778	0	0	0	0	639,800	0	0
315	LAST MILI	E FREIGHT	r PROGF	RAM														
315.4898	Last Mile Fre																	
315.4898.01	100,780,155	0	0	0	0	0	0	0	0	0	386,180	0	0	0	16,568,914	0	83,825,061	0
Last Mile Frei	ght Program (MS	SRC)																
Project Total	100,780,155	0	0	0	0	0	0	0	0	0	386,180	0	0	0	16,568,914	0	83,825,061	0
Program Total	100,780,155	0	0	0	0	0	0	0	0	0	386,180	0	0	0	16,568,914	0	83,825,061	0
320	INCLUSIV	E ECONON	MIC REC	OVERY S	TRATEC	SY (IERS)	IMPLEM	ENTATIO	ON GRA	NT								
320.4902	Inclusive Ec	onomic Rec	overy Stra	tegy (IERS) Impleme	ntation Gra	ant											
320.4902.01	1,679,455	0	0	0	0	0	0	0	0	0	0	0	0	0	1,679,455	0	0	0
Inclusive Eco	nomic Recovery	Strategy (IERS)) Implementa	tion Grant														
Project Total	1,679,455	0	0	0	0	0	0	0	0	0	0	0	0	0	1,679,455	0	0	0
Program Total	1,679,455	0	0	0	0	0	0	0	0	0	0	0	0	0	1,679,455	0	0	0
325	REGIONA	L PILOT IN	IITIATIVE	S														
325.4950	Regional Pil	ot Initiative (RPI)															
325.4950.01	2,845,061	0	0	0	0	0	0	0	0	2,518,733	326,328	0	0	0	0	0	0	0
Regional Pilo	t Initiative (RPI)																	
Project Total	2,845,061	0	0	0	0	0	0	0	0	2,518,733	326,328	0	0	0	0	0	0	0
Program Total	2,845,061	0	0	0	0	0	0	0	0	2,518,733	326,328	0	0	0	0	0	0	0

Page 26 of 27

	Total	FHWA PL	FHWA PL TC	FHWA PL Carryover	FTA 5303	FTA 5303 TC	FTA 5303 Carryover	FHWA SP&R/P	FTA 5304	Federal Other	TDA C	SB1 Competitive	SB1 Formula	SHA State Other	In-Kind Commits	Cash/Local Other	Total Credits Not a revenue
Grand Total	\$396,060,262 \$24,2	201,340	\$0	\$1,127,434	\$9,977,945	\$2,060,651	\$2,921,704	\$0	\$0 \$	21,852,315	\$10,781,982	\$0	\$8,521,927	\$299,959 \$224,083,305	\$5,706,639	\$84,525,061	\$236,359

Page 27 of 27





Final OVERALL WORK PROGRAM



SECTION V

BUDGET EXPENDITURE REPORT

	3	outiletti C	aiiioiiiia Ass	Sociation C	or Governin	ieiits - F i Z	024 - 2025	Overall W	OIK Flogia	aiii - Piogi	anii Expendi	luies		
	Total	Salary	Benefits	Temp Staff	Indirect Cost	Printing	Travel	Other	Consultant	Consultant TC	Non-Profits/ IHL	In-Kind Commits	Cash/Local Other	Toll Credits Not an expenditure
010	SYSTEM PLA	ANNING												
010.0170	Regional Trans	portation Pla	an (RTP)											
010.0170.01	235,636	43,666	28,399	0	107,065	0	6,000	0	27,297	0	0	23,209	0	0
RTP Amendment	ts, Management and Co	ordination												
010.0170.09	587,384	126,762	82,440	0	310,809	0	0	0	0	0	0	67,373	0	0
Performance-Bas	sed Planning and Progra	mming Improver	nent											
Project Total	823,020	170,428	110,839	0	417,874	0	6,000	0	27,297	0	0	90,582	0	0
010.1631	Congestion MG	MT./Travel D	Demand MGMT											
010.1631.02	270,287	57,898	37,655	0	141,961	0	2,000	0	0	0	0	30,773	0	0
Transportation D	emand Management (TI	DM) Planning												
010.1631.04	25,491	5,501	3,578	0	13,488	0	0	0	0	0	0	2,924	0	0
Congestion Mana	agement Process (CMP)													
010.1631.08	325,312	70,205	45,658	0	172,135	0	0	0	0	0	0	37,314	0	0
Transportation Sy	ystem Management and	Operations												
Project Total	621,090	133,604	86,891	0	327,584	0	2,000	0	0	0	0	71,011	0	0
010.2106	System Manage	ement and P	reservation											
010.2106.02	298,784	64,480	41,935	0	158,098	0	0	0	0	0	0	34,271	0	0
System Manager	ment and Preservation													
Project Total	298,784	64,480	41,935	0	158,098	0	0	0	0	0	0	34,271	0	0
Program Total	1,742,894	368,512	239,665	0	903,556	0	8,000	0	27,297	0	0	195,864	0	0
015	TRANSPORT	TATION FIN	NANCE											
015.0159	Transportation	Finance												
015.0159.01	429,671	67,045	43,603	0	164,389	2,500	6,500	10,000	100,000	0	0	35,634	0	0

Page 1 of 25

	Total	Salary	Benefits	Temp Staff	Indirect Cost	Printing	Travel	Other	Consultant	Consultant TC	Non-Profits/ IHL	In-Kind Commits	Cash/Local Other	Toll Credits Not an expenditure
RTP Financial Pla	nning													
Project Total	429,671	67,045	43,603	0	164,389	2,500	6,500	10,000	100,000	0	0	35,634	0	0
015.4907	Research Desig	gn Framewo	rk for Transpo	rtation Pricin	g and Incen	tives Pilots								
015.4907.01	82,681	20,155	13,108	0	49,418	0	0	0	0	0	0	0	0	0
Research Design	Framework for Transpo	rtation Pricing a	nd Incentives Pilots											
Project Total	82,681	20,155	13,108	0	49,418	0	0	0	0	0	0	0	0	0
015.4909	Regional Trans	portation Pla	an Technical S	upport										
015.4909.01	235,389	40,008	26,020	0	98,096	0	0	0	50,000	0	0	21,265	0	0
Regional Transpo	rtation Plan Technical S	Support												
Project Total	235,389	40,008	26,020	0	98,096	0	0	0	50,000	0	0	21,265	0	0
Program Total	747,741	127,208	82,731	0	311,903	2,500	6,500	10,000	150,000	0	0	56,899	0	0
020	ENVIRONME	NTAL PLA	ANNING											
020.0161	Environmental	Compliance												
020.0161.04	1,181,174	254,907	165,779	0	625,007	0	0	0	0	0	0	135,481	0	0
Environmental Co	mpliance, Coordination	& Outreach												
020.0161.05	234,404	50,586	32,899	0	124,032	0	0	0	0	0	0	26,887	0	0
Intergovernmental	I Review (IGR)													
Project Total	1,415,578	305,493	198,678	0	749,039	0	0	0	0	0	0	162,368	0	0
Program Total	1,415,578	305,493	198,678	0	749,039	0	0	0	0	0	0	162,368	0	0

4/14/2024 Page 2 of 25

Southern California Association of Governments - FY 2024 - 2025 Overall Work Program - Program Expenditur	res
---	-----

				300iation C	or Governin		ULT LULU	O VCI all V	ionk i rogic	iii i iogi	am Expend	itaics		
	Total	Salary	Benefits	Temp Staff	Indirect Cost	Printing	Travel	Other	Consultant	Consultant TC	Non-Profits/ IHL	In-Kind Commits	Cash/Local Other	Toll Credits Not an expenditure
025	AIR QUALIT	Y AND CO	NFORMITY											
025.0164	Air Quality Pla	nning and Co	onformity											
025.0164.01	833,752	179,930	117,018	0	441,172	0	0	0	0	0	0	95,632	0	0
Air Quality Plannii	ng and Conformity													
Project Total	833,752	179,930	117,018	0	441,172	0	0	0	0	0	0	95,632	0	0
Program Total	833,752	179,930	117,018	0	441,172	0	0	0	0	0	0	95,632	0	0
030	FEDERAL T	RANSPOR	TATION IMP	PROVEMEN	IT PROGR	AM (FTIP)								
030.0146	Federal Transp	ortation Imp	provement Pro	gram										
030.0146.02	2,904,266	516,701	336,038	0	1,266,904	0	10,000	0	0	500,000	0	274,623	0	57,350
Federal Transport	tation Improvement Pro	ogram												
030.0146.03	1,047,497	204,155	132,773	0	500,569	0	10,000	0	200,000	0	0	0	0	0
Federal Project Se	election, Monitoring, ar	nd Management												
Project Total	3,951,763	720,856	468,811	0	1,767,473	0	20,000	0	200,000	500,000	0	274,623	0	57,350
Program Total	3,951,763	720,856	468,811	0	1,767,473	0	20,000	0	200,000	500,000	0	274,623	0	57,350
045	GEOGRAPH	IC INFORM	MATION SYS	STEM (GIS))									
045.0142	Application De	velopment												
045.0142.12	3,194,577	513,056	333,667	0	1,257,968	0	0	613,900	203,300	0	0	272,686	0	0
Enterprise GIS (E	GIS) Implementation -	Maint. & Support	t											
045.0142.26	181,028	39,067	25,408	0	95,789	0	0	0	0	0	0	20,764	0	0
Regional ATDB D	evelopment and Enhar	ncements												
Project Total	3,375,605	552,123	359,075	0	1,353,757	0	0	613,900	203,300	0	0	293,450	0	0

4/14/2024 Page 3 of 25

		outiliciti o		ociation .	or Governii	IICIIIG I I Z	024 - 2023	Overall v	tork i rogi	aiii - i iogi	am Expend	ituics		
	Total	Salary	Benefits	Temp Staff	Indirect Cost	Printing	Travel	Other	Consultant	Consultant TC	Non-Profits/ IHL	In-Kind Commits	Cash/Local Other	Toll Credits Not an expenditure
045.0694	GIS Developme	ent and Appli	ications											
045.0694.01	660,264	142,490	92,669	0	349,372	0	0	0	0	0	0	75,733	0	0
GIS Development	and Applications													
045.0694.03	814,501	175,776	114,316	0	430,985	0	0	0	0	0	0	93,424	0	0
Professional GIS	Services Program Supp	port												
045.0694.04	800,892	162,156	105,459	0	397,592	0	9,500	0	40,000	0	0	86,185	0	0
GIS Modeling and	I Analytics													
Project Total	2,275,657	480,422	312,444	0	1,177,949	0	9,500	0	40,000	0	0	255,342	0	0
Program Total	5,651,262	1,032,545	671,519	0	2,531,706	0	9,500	613,900	243,300	0	0	548,792	0	0
050	ACTIVE TRA	NSPORTA	TION PLAN	NING										
050.0169	Active Transpo	ortation Plani	ning											
050.0169.01	307,356	66,330	43,138	0	162,634	0	0	0	0	0	0	35,254	0	0
Complete Streets:	RTP/SCS Active Tran	sportation Dev. 8	Implementation (F	Y25)										
050.0169.06	173,943	37,538	24,413	0	92,040	0	0	0	0	0	0	19,952	0	0
Complete Streets:	: Active Transportation	Program (FY25)												
050.0169.10	122,174	26,366	17,147	0	64,647	0	0	0	0	0	0	14,014	0	0
RTP/SCS Active T	Transportation Dev. & I	mplementation												
050.0169.11	79,548	16,088	10,463	0	39,446	0	5,000	0	0	0	0	8,551	0	0
Active Transportat	tion Program													
Project Total	683,021	146,322	95,161	0	358,767	0	5,000	0	0	0	0	77,771	0	0
050.4920	Go Human Pla	nning & Enga	agement											
050.4920.01	144,320	31,145	20,256	0	76,365	0	0	0	0	0	0	16,554	0	0

4/14/2024 Page 4 of 25

									•	•	•			
	Total	Salary	Benefits	Temp Staff	Indirect Cost	Printing	Travel	Other	Consultant	Consultant TC	Non-Profits/ IHL	In-Kind Commits	Cash/Local Other	Toll Credits Not an expenditure
Go Human Evolu	ution													
Project Total	144,320	31,145	20,256	0	76,365	0	0	0	0	0	0	16,554	0	0
Program Total	827,341	177,467	115,417	0	435,132	0	5,000	0	0	0	0	94,325	0	0
055	REGIONAL	FORECAST	TING, SOCIO	DECONOM	IC TECHN	ICAL & POLI	CY ANAL	YSIS						
055.0133	Integrated Gro	wth Forecast	ts											
055.0133.06	242,008	36,042	23,440	0	88,370	0	0	5,000	70,000	0	0	19,156	0	0
University Partne	ership & Collaboration													
Project Total	242,008	36,042	23,440	0	88,370	0	0	5,000	70,000	0	0	19,156	0	0
055.0704	Region Wide D	ata Collectio	n & Analysis											
055.0704.02	502,282	35,022	22,777	0	85,869	0	0	340,000	0	0	0	18,614	0	0
Region-Wide Dat	ta Coordination													
Project Total	502,282	35,022	22,777	0	85,869	0	0	340,000	0	0	0	18,614	0	0
055.1531	Southern Calif	ornia Econor	nic Growth St	rategy										
055.1531.01	430,024	58,273	37,898	0	142,881	0	0	0	160,000	0	0	30,972	0	0
Southern Californ	nia Economic Growth St	trategy												
055.1531.02	252,411	45,840	29,812	0	112,395	0	0	40,000	0	0	0	24,364	0	0
Economic Analys	sis of Transportation Pla	nning Activities 8	Investments											
Project Total	682,435	104,113	67,710	0	255,276	0	0	40,000	160,000	0	0	55,336	0	0

4/14/2024 Page 5 of 25

	Total	Salary	Benefits	Temp Staff	Indirect Cost	Printing	Travel	Other	Consultant	Consultant TC	Non-Profits/ IHL	In-Kind Commits	Cash/Local Other	Toll Credits Not an expenditure
055.4856	Scenario Plann	ing & Local	Input: Pathway	s to the 202	4 RTP/SCS									
055.4856.01	528,070	103,171	67,098	0	252,966	0	17,500	2,500	30,000	0	0	54,835	0	0
Regional Growth	and Policy Analysis													
Project Total	528,070	103,171	67,098	0	252,966	0	17,500	2,500	30,000	0	0	54,835	0	0
055.4916	Census and Ec	onomic Data	a Coordination											
055.4916.01	81,511	17,591	11,440	0	43,130	0	0	0	0	0	0	9,350	0	0
Census and Ecor	nomic Data Coordination	1												
Project Total	81,511	17,591	11,440	0	43,130	0	0	0	0	0	0	9,350	0	0
Program Total	2,036,306	295,939	192,465	0	725,611	0	17,500	387,500	260,000	0	0	157,291	0	0
060	CORRIDOR I	PLANNING	ì											
060.0124	Corridor Planni	ing												
060.0124.01	387,106	83,109	54,050	0	203,775	0	2,000	0	0	0	0	44,172	0	0
Multimodal Corrid	lor Planning													
060.0124.02	41,226	8,897	5,786	0	21,814	0	0	0	0	0	0	4,729	0	0
Multimodal Resea	arch and Planning Tools	i.												
Project Total	428,332	92,006	59,836	0	225,589	0	2,000	0	0	0	0	48,901	0	0
Program Total	428,332	92,006	59,836	0	225,589	0	2,000	0	0	0	0	48,901	0	0
065	SUSTAINABI	ILITY PRO	GRAM											
065.0137	Sustainability F	Program												
065.0137.08	203,668	49,648	32,289	0	121,731	0	0	0	0	0	0	0	0	0

4/14/2024 Page 6 of 25

Southern Camornia Association of Governments - 1 1 2024 - 2025 Overall Work 1 Togram Experientales														
	Tota	ן Salary	Benefits	Temp Staff	Indirect Cost	Printing	Travel	Other	Consultant	Consultant TC	Non-Profits/ IHL	In-Kind Commits	Cash/Local Other	Toll Credits Not an expenditure
Sustainability Red	cognition Awards													
Project Total	203,668	49,648	32,289	0	121,731	0	0	0	0	0	0	0	0	0
065.4092	GHG Adapts	ation Framewor	·k											
	-				00.000		4.000	•	00.000	•		04.004		
065.4092.01	206,358	40,002	26,015	0	98,080	0	1,000	0	20,000	0	0	21,261	0	0
Adaptation Analy	rsis													
Project Total	206,358	40,002	26,015	0	98,080	0	1,000	0	20,000	0	0	21,261	0	0
065.4853	Greenhouse	Gas Reduction	n Fund (GGRF) Technical A	Assistance									
065.4853.01	8,437	2,057	1,338	0	5,042	0	0	0	0	0	0	0	0	0
Greenhouse Gas	Reduction Fund (G	GRF) Technical Ass	sistance											
Project Total	8,437	2,057	1,338	0	5,042	0	0	0	0	0	0	0	0	0
065.4858	Regional Re	siliency Analys	sis											
065.4858.01	321,403	69,038	44,899	0	169,273	0	1,500	0	0	0	0	36,693	0	0
Regional Resilien	ncy Analysis													
Project Total	321,403	69,038	44,899	0	169,273	0	1,500	0	0	0	0	36,693	0	0
-														
065.4876	Priority Agri	icultural Lands												
065.4876.01	812,690	35,110	22,834	0	86,085	0	0	0	650,000	0	0	18,661	0	0
Priority Agricultur	al Lands													
Project Total	812,690	35,110	22,834	0	86,085	0	0	0	650,000	0	0	18,661	0	0

4/14/2024 Page 7 of 25

		outiloiii o		oooiatioii .	01 00 1011111		OL+ LULU	O voi aii v	ronk i rogn	aiii i i ogi	am Expend	itui 00		
	Total	Salary	Benefits	Temp Staff	Indirect Cost	Printing	Travel	Other	Consultant	Consultant TC	Non-Profits/ IHL	In-Kind Commits	Cash/Local Other	Toll Credits Not an expenditure
065.4878	Natural & Agric	ultural Land	s Policy Deve	lopment & Ir	nplementatio	on								
065.4878.01	340,935	34,224	22,258	0	83,912	0	0	0	40,000	142,351	0	18,190	0	16,328
Natural & Agricultu	ural Lands Policy Deve	opment & Impler	mentation											
Project Total	340,935	34,224	22,258	0	83,912	0	0	0	40,000	142,351	0	18,190	0	16,328
065.4918	Priority Develo	pment Area	Strategy Imple	ementation										
065.4918.01	358,258	77,315	50,282	0	189,568	0	0	0	0	0	0	41,093	0	0
Priority Developme	ent Area Strategy Imple	ementation												
Project Total	358,258	77,315	50,282	0	189,568	0	0	0	0	0	0	41,093	0	0
Program Total	2,251,749	307,394	199,915	0	753,691	0	2,500	0	710,000	142,351	0	135,898	0	16,328
070	MODELING													
070.0130	Regional Trans	p. Model De	velopment and	d Maintenan	ce									
070.0130.10	1,267,662	256,091	166,549	0	627,911	0	6,000	0	75,000	0	0	136,111	0	0
Model Enhanceme	ent and Maintenance													
070.0130.12	899,993	149,985	97,543	0	367,749	0	5,000	0	0	200,000	0	79,716	0	22,940
Heavy Duty Truck	(HDT) Model Update													
070.0130.13	941,189	202,468	131,676	0	496,434	0	3,000	0	0	0	0	107,611	0	0
Activity-Based Mod	del (ABM) Developmer	nt and Support												
Project Total	3,108,844	608,544	395,768	0	1,492,094	0	14,000	0	75,000	200,000	0	323,438	0	22,940
070.0132	Regional and S	ubregional N	Model Coordin	nation/Outrea	ach									
070.0132.01	168,312	36,323	23,623	0	89,060	0	0	0	0	0	0	19,306	0	0
Subregional Model	l Development, Coordi	nation and Outre	ach											
070.0132.04	314,329	67,835	44,116	0	166,324	0	0	0	0	0	0	36,054	0	0
Regional Modeling	Coordination and Mod	deling Task Force	е											

4/14/2024 Page 8 of 25

Council Camorina Association of Covernments 1 1 2024 2020 Overan Work 1 Togram 1 Togram Experientares														
	Total	Salary	Benefits	Temp Staff	Indirect Cost	Printing	Travel	Other	Consultant	Consultant TC	Non-Profits/ IHL	In-Kind Commits	Cash/Local Other	Toll Credits Not an expenditure
070.0132.08	632,029	136,397	88,706	0	334,432	0	0	0	0	0	0	72,494	0	0
Model Data Distri	bution and Support													
Project Total	1,114,670	240,555	156,445	0	589,816	0	0	0	0	0	0	127,854	0	0
070.0147	Model Applica	tion & Analys	sis											
070.0147.01	957,581	206,653	134,398	0	506,695	0	0	0	0	0	0	109,835	0	0
RTP/FTIP Modeli	ng, Coordination and A	nalysis												
070.0147.03	338,523	73,056	47,512	0	179,126	0	0	0	0	0	0	38,829	0	0
Special Planning	Studies Modeling and	Analysis												
Project Total	1,296,104	279,709	181,910	0	685,821	0	0	0	0	0	0	148,664	0	0
070.2665	Scenario Plan	ning and Gro	wth Forecastir	ng										
070.2665.01	998,869	214,916	139,771	0	526,955	0	3,000	0	0	0	0	114,227	0	0
Scenario Planning	g and Modeling													
070.2665.02	2,449,978	510,920	332,278	0	1,252,730	0	7,500	0	75,000	0	0	271,550	0	0
Growth Forecasti	ng - Development, Out	reach, and Collab	oration											
Project Total	3,448,847	725,836	472,049	0	1,779,685	0	10,500	0	75,000	0	0	385,777	0	0
Program Total	8,968,465	1,854,644	1,206,172	0	4,547,416	0	24,500	0	150,000	200,000	0	985,733	0	22,940
080	PERFORMA	NCE ASSE	SSMENT, M	ONITORIN	IG & STRA	TEGY								
080.0153	Performance A	Assessment &	& Monitoring											
080.0153.04	132,255	28,542	18,562	0	69,981	0	0	0	0	0	0	15,170	0	0
Regional Assessr	ment													
080.0153.05	478,978	103,367	67,225	0	253,447	0	0	0	0	0	0	54,939	0	0

4/14/2024 Page 9 of 25

	Southern California Association of Governments - FY 2024 - 2025 Overall Work Program - Program Expenditures													
	Total	Salary	Benefits	Temp Staff	Indirect Cost	Printing	Travel	Other	Consultant	Consultant TC	Non-Profits/ IHL	In-Kind Commits	Cash/Local Other	Toll Credits Not an expenditure
Environmental Ju	ustice Outreach and F	Policy Coordination												
Project Total	611,233	131,909	85,787	0	323,428	0	0	0	0	0	0	70,109	0	0
Program Total	611,233	131,909	85,787	0	323,428	0	0	0	0	0	0	70,109	0	0
090	PUBLIC IN	FORMATIO	N & COMMU	INICATION	IS									
090.0148	Public Inforn	nation and Co	nmunication											
090.0148.01	4,539,642	841,141	547,038	0	2,062,403	0	0	100,000	0	542,000	0	447,060	0	62,168
Public Informatio	on and Communication	n												
090.0148.02	781,830	116,715	75,906	0	286,175	0	0	5,000	0	236,000	0	62,034	0	27,070
Media Support fo	or Planning Activities													
Project Total	5,321,472	957,856	622,944	0	2,348,578	0	0	105,000	0	778,000	0	509,094	0	89,238
Program Total	5,321,472	957,856	622,944	0	2,348,578	0	0	105,000	0	778,000	0	509,094	0	89,238
095	REGIONAL	OUTREAC	H AND PUB	LIC PART	ICIPATION									
095.1533	Regional Tra	nsportation Pl	an Developme	ent Outreach	า									
095.1533.01	708,253	56,100	36,485	0	137,551	0	4,000	4,000	0	440,300	0	29,817	0	50,503
Regional Transp	ortation Plan Outread	h												
095.1533.02	557,200	0	0	200,000	333,037	0	0	24,163	0	0	0	0	0	0
Regional Plannir	ng & Policy Intern Pro	gram												
Project Total	1,265,453	56,100	36,485	200,000	470,588	0	4,000	28,163	0	440,300	0	29,817	0	50,503

4/14/2024 Page 10 of 25

	Total	Salary	Benefits	Temp Staff	Indirect Cost	Printing	Travel	Other	Consultant	Consultant TC	Non-Profits/ IHL	In-Kind Commits	Cash/Local Other	Toll Credits Not an expenditure
095.1633	Regional Outre	ach and Pub	lic Participati	on										
095.1633.01	4,052,686	867,263	564,027	0	2,126,452	0	20,000	14,000	0	0	0	460,944	0	0
Public Involvement														
Project Total	4,052,686	867,263	564,027	0	2,126,452	0	20,000	14,000	0	0	0	460,944	0	0
095.4906	Tribal Governm	ent Engager	ment											
095.4906.01	125,383	14,110	9,177	0	34,596	0	0	0	60,000	0	0	7,500	0	0
Tribal Government	Engagement													
Project Total	125,383	14,110	9,177	0	34,596	0	0	0	60,000	0	0	7,500	0	0
Program Total	5,443,522	937,473	609,689	200,000	2,631,636	0	24,000	42,163	60,000	440,300	0	498,261	0	50,503
100	INTELLIGEN'				S (ITS) AND	SMART CIT	ΓIES							
100.1630	Intelligent Trans	sportation S	-	ing										
100.1630.02	69,450	14,988	9,748	0	36,748	0	0	0	0	0	0	7,966	0	0
Intelligent Transpor	rtation Systems (ITS) F	Planning												
100.1630.04	168,813	3,844	2,500	0	9,425	0	1,000	0	150,000	0	0	2,044	0	0
Regional ITS Archi	tecture Update – Ph 2													
Project Total	238,263	18,832	12,248	0	46,173	0	1,000	0	150,000	0	0	10,010	0	0
100.4901	Broadband Pro	gram												
100.4901.01	814,798	110,488	71,856	0	270,906	0	2,500	0	300,000	0	0	59,048	0	0
Broadband Plannin	g													
100.4901.02	480,861	11,144	7,248	0	27,324	0	0	0	435,145	0	0	0	0	0
CPUC LATA Last N	Mile Services													
Project Total	1,295,659	121,632	79,104	0	298,230	0	2,500	0	735,145	0	0	59,048	0	0

4/14/2024 Page 11 of 25

	Total	Salary	Benefits	Temp Staff	Indirect Cost	Printing	Travel	Other	Consultant	Consultant TC	Non-Profits/ IHL	In-Kind Commits	Cash/Local Other	Toll Credits Not an expenditure
100.4911	Smart Cities &	Mobility Inno	ovations											
100.4911.01	856,793	115,074	74,839	0	282,151	0	3,000	0	350,000	0	0	31,729	0	0
Smart Cities Strat	tegic Plan													
100.4911.02	476,340	35,286	22,949	81,600	207,751	0	0	0	110,000	0	0	18,754	0	0
Transportation Us	ser Fee - Planning Grou	ındwork Project F	Phase II											
100.4911.03	417,188	48,225	31,363	0	118,242	0	0	0	200,000	0	0	19,358	0	0
SB743 Mitigation	Support													
100.4911.04	476,443	40,944	26,628	0	100,390	0	0	0	300,000	0	0	8,481	0	0
Supporting Infrast	tructure for Zero-Emissi	on Medium and I	Heavy-Duty Truck	Study										
100.4911.05	139,232	10,493	6,824	0	25,727	0	0	0	96,188	0	0	0	0	0
Express Travel C	hoices Phase III													
100.4911.06	100,000	0	0	0	0	0	0	0	100,000	0	0	0	0	0
Innovative Clean	Transit Regional Assess	sment												
Project Total	2,465,996	250,022	162,603	81,600	734,261	0	3,000	0	1,156,188	0	0	78,322	0	0
100.4942	SCAG Digital E	quity Progra	m											
100.4937.01	265,628	9,148	5,950	0	22,430	0	600	2,500	225,000	0	0	0	0	0
SCAG Digital Equ	uity Program													
100.4937.02	18,055	0	0	0	0	0	0	18,055	0	0	0	0	0	0
SCAG Digital Equ	uity Program (Managem	ent and Administ	rative)											
Project Total	283,683	9,148	5,950	0	22,430	0	600	20,555	225,000	0	0	0	0	0
Program Total	4,283,601	399,634	259,905	81,600	1,101,094	0	7,100	20,555	2,266,333	0	0	147,380	0	0
115	CLEAN TECI	HNOLOGY	PROGRAM	I										
115.4912	Clean Technolo													
115.4912.01	425,905	91,914	59,776	0	225,363	0	0	0	0	0	0	48,852	0	0

4/14/2024 Page 12 of 25

		Southern Camorina Association of Covernments - 1 1 2024 - 2025 Overall Work 1 Togram - 1 Togram - Experientares												
	Total	Salary	Benefits	Temp Staff	Indirect Cost	Printing	Travel	Other	Consultant	Consultant TC	Non-Profits/ IHL	In-Kind Commits	Cash/Local Other	Toll Credits Not an expenditure
Clean Technology	y Program													
115.4912.03	13,980	3,408	2,217	0	8,355	0	0	0	0	0	0	0	0	0
AI-Based Mobility	/ Monitoring System a	nd Analytics Dem	onstration Pilot											
Project Total	439,885	95,322	61,993	0	233,718	0	0	0	0	0	0	48,852	0	0
Program Total	439,885	95,322	61,993	0	233,718	0	0	0	0	0	0	48,852	0	0
120 OWP DEVELOPMENT AND ADMINISTRATION														
120.0175	OWP Develop	ment & Admi	inistration											
120.0175.01	1,310,058	281,198	182,878	0	689,471	0	0	7,056	0	0	0	149,455	0	0
OWP Developme	ent & Administration													
Project Total	1,310,058	281,198	182,878	0	689,471	0	0	7,056	0	0	0	149,455	0	0
Program Total	1,310,058	281,198	182,878	0	689,471	0	0	7,056	0	0	0	149,455	0	0
420	COODS MC	\\/_BA/_bit												
130	GOODS MC													
130.0162	Goods Moven		44.050		50.004		0	•			•	44.400		•
130.0162.02	100,167	21,617	14,059	0	53,001	0	0	0	0	0	0	11,490	0	0
	Agency Collaboration		450 404	0	500 400	0	5 000	00.000	0	0	0	400 747	0	0
130.0162.18 Goods Movemen	1,134,892	230,891	150,161	0	566,123	0	5,000	60,000	0	0	0	122,717	0	0
130.0162.19	54,858	13,373	8,697	0	32,788	0	0	0	0	0	0	0	0	0
	nt & Integrated Strate				32,700	O	Ü	O	O	O	O	O	O	O
130.0162.20	2,594,100	139,079	90,451	0	341,010	0	0	0	2,023,560	0	0	0	0	0
	Sustainable Freight Pla		33, 13 .	· ·	011,010	v	· ·	v	_,0_0,000	· ·	v	· ·	· ·	· ·
130.0162.21	1,229,660	24,401	15,869	0	59,829	0	0	0	1,129,561	0	0	0	0	0
	Program Phase 2		·		·				•					

4/14/2024 Page 13 of 25

	Southern California Association of Governments - FY 2024 - 2025 Overall Work Program - Program Expenditures																						
	Total	Salary	Benefits	Temp Staff	Indirect Cost	Printing	Travel	Other	Consultant	Consultant TC	Non-Profits/ IHL	In-Kind Commits	Cash/Local Other	Toll Credits Not an expenditure									
130.0162.22	564,780	0	0	0	0	0	0	0	564,780	0	0	0	0	0									
Alternative Techn	ology Assessment for F	reight																					
Project Total	5,678,457	429,361	279,237	0	1,052,751	0	5,000	60,000	3,717,901	0	0	134,207	0	0									
Program Total	5,678,457	429,361	279,237	0	1,052,751	0	5,000	60,000	3,717,901	0	0	134,207	0	0									
140	TRANSIT AN	ID RAIL PL	ANNING																				
140.0121	Transit and Ra	il Planning																					
140.0121.01	597,012	127,761	83,090	0	313,257	0	5,000	0	0	0	0	67,904	0	0									
Transit Planning																							
140.0121.02	471,839	101,827	66,223	0	249,669	0	0	0	0	0	0	54,120	0	0									
Passenger Rail P	lanning																						
140.0121.08	173,688	14,661	9,535	0	35,946	0	0	0	105,753	0	0	7,793	0	0									
Transit Performar	nce Monitoring and Targ	get Setting																					
Project Total	1,242,539	244,249	158,848	0	598,872	0	5,000	0	105,753	0	0	129,817	0	0									
Program Total	1,242,539	244,249	158,848	0	598,872	0	5,000	0	105,753	0	0	129,817	0	0									
156	CLIMATE A	DAPTATIO	N PLANNING	3																			
156.4944	The Soboba Tr	ibal Climate	Change Adapt	ation Plan									Kind mits Cash/Local Other Toll Credits Not an expenditure 0 0 0 ,207 0 0 ,207 0 0 ,304 0 0 ,120 0 0 ,793 0 0 ,817 0 0 ,817 0 0 0 0 0 0 0 0										
156.4939.01	306,058	1,487	967	0	3,645	0	0	0	299,959	0	0	0	0	0									
The Soboba Triba	al Climate Change Adap	otation Plan																					
Project Total	306,058	1,487	967	0	3,645	0	0	0	299,959	0	0	0	0	0									
Program Total	306,058	1,487	967	0	3,645	0	0	0	299,959	0	0	0	0	0									

225 SPECIAL GRANT PROJECTS

	Southern Camornia Association of Governments - 1 1 2024 - 2025 Overall Work 1 rogram Experientales													
	Total	Salary	Benefits	Temp Staff	Indirect Cost	Printing	Travel	Other	Consultant	Consultant TC	Non-Profits/ IHL	In-Kind Commits	Cash/Local Other	Toll Credits Not an expenditure
225.3564	SO. CALIF. Act	ive Transpor	tation Safety	& Encourage	ement Campa	aign								
225.3564.14	53,443	1,073	698	0	2,630	0	0	0	49,042	0	0	0	0	0
SCAG 2019 Loca	al Demonstration Initiative	е												
225.3564.19	740,007	54,118	35,196	0	132,693	0	3,000	17,500	497,500	0	0	0	0	0
FY24 OTS - Pede	estrian and Bicycle Safet	ty Program												
225.3564.20	47,958	2,330	1,516	0	5,712	800	0	600	37,000	0	0	0	0	0
SCAG Transporta	ation Safety Predictive M	lodeling and Ana	llysis Platform											
Project Total	841,408	57,521	37,410	0	141,035	800	3,000	18,100	583,542	0	0	0	0	0
225.4955	Safe Streets an	d Roads for	All											
225.4955.01	12,000,000	0	0	0	0	0	13,000	3,176,098	8,810,902	0	0	0	0	0
Safe Streets and	Roads for All													
Project Total	12,000,000	0	0	0	0	0	13,000	3,176,098	8,810,902	0	0	0	0	0
Program Total	12,841,408	57,521	37,410	0	141,035	800	16,000	3,194,198	9,394,444	0	0	0	0	0
230	REGIONAL A	VIATION A	AND AIRPO	RT GROUI	ND ACCES	S PLANNIN	G							
230.0174	Aviation Syster	n Planning												
230.0174.05	615,879	118,884	77,317	0	291,492	0	0	0	65,000	0	0	63,186	0	0
Regional Aviation	n Program Development	and Implementa	tion in support of R	RTP/SCS										
Project Total	615,879	118,884	77,317	0	291,492	0	0	0	65,000	0	0	63,186	0	0
Program Total	615,879	118,884	77,317	0	291,492	0	0	0	65,000	0	0	63,186	0	0
235	LOCAL INFO	RMATION	SERVICES	PROGRAI	М									
235.4900	Local Informati													
235.4900.01	427,038	92,158	59,935	0	225,963	0	0	0	0	0	0	48,982	0	0

4/14/2024 Page 15 of 25

	Southern Camornia Association of Governments - F1 2024 - 2025 Overall Work Program - Program Expenditures													
	Total	Salary	Benefits	Temp Staff	Indirect Cost	Printing	Travel	Other	Consultant	Consultant TC	Non-Profits/ IHL	In-Kind Commits	Cash/Local Other	Toll Credits Not an expenditure
LIST - General P	Plan Technical Assistance	e, RDP Technica	l Assistance, or Loc	cal Data Exchan	ige Technical Ass	sistance								
235.4900.02	268,688	63,791	41,487	0	156,410	0	5,000	2,000	0	0	0	0	0	0
Local Technical	Assistance and Toolbox	Tuesdays												
Project Total	695,726	155,949	101,422	0	382,373	0	5,000	2,000	0	0	0	48,982	0	0
Program Total	695,726	155,949	101,422	0	382,373	0	5,000	2,000	0	0	0	48,982	0	0
267	CLEAN CITIE	S PROGR	AM											
267.1241	Clean Cities Co	alition												
267.1241.04	106,190	22,717	14,774	0	55,699	0	7,000	6,000	0	0	0	0	0	0
SCAG and DOE/	NETL Clean Cities Coali	tion Coordination	า											
Project Total	106,190	22,717	14,774	0	55,699	0	7,000	6,000	0	0	0	0	0	0
Program Total	106,190	22,717	14,774	0	55,699	0	7,000	6,000	0	0	0	0	0	0
275	SUSTAINABI	LE COMMI	JNITIES PRO	OGRAM										
275.4823	Sustainability P	Planning Gra	nt Program											
275.4823.08	1,834,442	7,433	4,834	0	18,224	0	0	0	1,800,000	0	0	3,951	0	0
Connect SoCal I	mplementation Call for Pr	rojects (SCP Ca	ll 4) (FY24 SB 1 Fo	rmula)										
275.4823.09	564,780	0	0	0	0	0	0	0	564,780	0	0	0	0	0
2024 Sustainable	e Communities Program	(FY25 SB 1 Forr	mula)											
Project Total	2,399,222	7,433	4,834	0	18,224	0	0	0	2,364,780	0	0	3,951	0	0
275.4882	Sustainable Co	mmunities F	Program (SCP)	- Project De	elivery									
275.4882.03	282,391	0	0	0	0	0	0	250,000	0	0	0	32,391	0	0
Sustainable Com	nmunities Program (SCP)	- Project Delive	ry (FY24 SB 1 Forr	nula)										
275.4882.04	441,401	95,258	61,951	0	233,563	0	0	0	0	0	0	50,629	0	0

4/14/2024 Page 16 of 25

		outileiii Ca		Sociation C	or Governin	iciilo - i i Zi	UZ4 - ZUZJ	Overall V	voik i logi	aiii - i rogi	ani Expend	itui es		
	Total	Salary	Benefits	Temp Staff	Indirect Cost	Printing	Travel	Other	Consultant	Consultant TC	Non-Profits/ IHL	In-Kind Commits	Cash/Local Other	Toll Credits Not an expenditure
Sustainable Com	munities Program (SCF	P) - Project Deliver	ry (FY25 SB 1 Forr	mula)										
Project Total	723,792	95,258	61,951	0	233,563	0	0	250,000	0	0	0	83,020	0	0
275.4892	Sustainable Co	ommunities P	rogram - 2020	Call 1 (FY22	2 SB 1 Formu	ıla)								
275.4892.02	1,597,212	27,678	18,001	0	67,863	0	0	0	1,483,670	0	0	0	0	0
Sustainable Com	munities Program - 202	0 Call 1 (ATP Cyc	cle 5)											
Project Total	1,597,212	27,678	18,001	0	67,863	0	0	0	1,483,670	0	0	0	0	0
275.4893	Mobility as a S	ervice (MaaS)	and Transit F	Pilot Feasibil	ity (FY 23 SE	3 1 Formula)								
275.4893.01	70,000	0	0	0	0	0	0	0	70,000	0	0	0	0	0
Mobility as a Serv	vice (MaaS) and Transit	Pilot Feasibility (F	FY 23 SB 1 Formu	la)										
Project Total	70,000	0	0	0	0	0	0	0	70,000	0	0	0	0	0
275.4895	Sustainable Co	ommunities P	rogram - 2020	Call 3										
275.4895.02	100,000	0	0	0	0	0	0	0	100,000	0	0	0	0	0
Sustainable Com	munities Program - 202	0 Call 3 (FY23 SE	3 1 Formula)											
Project Total	100,000	0	0	0	0	0	0	0	100,000	0	0	0	0	0
275.4923	Highways to B	oulevards Re	gional Study											
275.4923.01	396,000	0	0	0	0	0	0	0	396,000	0	0	0	0	0
Highways to Boul	evards Regional Study	(FY23 SB 1 Form	ula)											
Project Total	396,000	0	0	0	0	0	0	0	396,000	0	0	0	0	0
Program Total	5,286,226	130,369	84,786	0	319,650	0	0	250,000	4,414,450	0	0	86,971	0	0

4/14/2024 Page 17 of 25

	30	outile iii C	aiiioiiiia As	Sociation C	dovernii	iciilo - F i Zu	724 - 2023	Overall V	voik Flogia	aiii - Fiogi	ani Expend	itures		
	Total	Salary	Benefits	Temp Staff	Indirect Cost	Printing	Travel	Other	Consultant	Consultant TC	Non-Profits/ IHL	In-Kind Commits	Cash/Local Other	Toll Credits Not an expenditure
280	FUTURE COM	MMUNITIE	S INITIATIVI	E										
280.4832	Regional Data F	Platform												
280.4832.08	178,319	22,297	14,501	0	54,670	0	0	0	75,000	0	0	11,851	0	0
Regional Data Pl	atform Management and	Enhancement (FY25 SB 1 Formula	a)										
Project Total	178,319	22,297	14,501	0	54,670	0	0	0	75,000	0	0	11,851	0	0
280.4945	Activity-Based	Model (ABM) Developmen	t and Suppo	rt (FY25 SB 1	l Formula)								
280.4945.01	75,000	0	0	0	0	0	0	0	75,000	0	0	0	0	0
Activity-Based Mo	odel (ABM) Development	t and Support (F	Y25 SB 1 Formula)										
Project Total	75,000	0	0	0	0	0	0	0	75,000	0	0	0	0	0
Program Total	253,319	22,297	14,501	0	54,670	0	0	0	150,000	0	0	11,851	0	0
290	RESEARCH,							ΠES						
290.4827	Mobility Innova	tions & Ince	ntives – Revea	aled Preferer	ice Demonst	ration Study								
290.4827.03	1,097,309	52,295	34,011	0	128,223	0	0	0	882,780	0	0	0	0	0
Mobility Innovation	ons & Incentives Study													
Project Total	1,097,309	52,295	34,011	0	128,223	0	0	0	882,780	0	0	0	0	0
290.4862	Open Space Str	ategic Plan												
290.4862.04	60,000	0	0	0	0	0	0	10,000	50,000	0	0	0	0	0
Regional Advanc	e Mitigation and Conserv	ation Planning (FY24 SB 1 Formul	a)										
290.4862.05	498,077	107,489	69,906	0	263,552	0	0	0	0	0	0	57,130	0	0
Regional Advanc	e Mitigation and Conserv	ation Planning (FY25 SB 1 Formul	a)										
Project Total	558,077	107,489	69,906	0	263,552	0	0	10,000	50,000	0	0	57,130	0	0

4/14/2024 Page 18 of 25

		Oodinerii C		3300iation (or Coverin		OLT LULU	O V C I C I I	tork i rogi	aiii i iogi	ani Expend	itaics		
	Total	Salary	Benefits	Temp Staff	Indirect Cost	Printing	Travel	Other	Consultant	Consultant TC	Non-Profits/ IHL	In-Kind Commits	Cash/Local Other	Toll Credits Not an expenditure
290.4871	Connect SoC	al Implementa	ntion											
290.4871.04	564,781	0	0	0	0	0	0	500,000	0	0	0	64,781	0	0
Connect SoCal I	mplementation (FY24	SB 1 Formula)												
290.4871.05	1,495,983	284,346	184,925	0	697,191	0	0	157,931	0	0	0	171,590	0	0
Connect SoCal I	mplementation (FY25	SB 1 Formula)												
Project Total	2,060,764	284,346	184,925	0	697,191	0	0	657,931	0	0	0	236,371	0	0
290.4896	Regional Res	iliency Analys	sis											
290.4896.02	170,000	0	0	0	0	0	0	0	170,000	0	0	0	0	0
Regional Resilier	ncy Analysis (FY23 SI	3 1 Formula)												
290.4896.03	146,707	800	520	0	1,961	0	0	0	143,000	0	0	426	0	0
Regional Resilier	ncy Analysis (FY25 SI	3 1 Formula)												
Project Total	316,707	800	520	0	1,961	0	0	0	313,000	0	0	426	0	0
290.4913	Civic Spark C	limate Fellow	s											
290.4913.02	57,000	0	0	0	0	0	0	0	57,000	0	0	0	0	0
Civic Spark Clim	ate Fellows (FY24 SB	1 Formula)												
290.4913.03	215,057	27,420	17,833	0	67,230	0	0	0	88,000	0	0	14,574	0	0
Civic Spark Clim	ate Fellows (FY25 SB	1 Formula)												
Project Total	272,057	27,420	17,833	0	67,230	0	0	0	145,000	0	0	14,574	0	0
		_												
290.4914		ernatives Dev	-											
290.4914.01	300,000	0	0	0	0	0	0	0	300,000	0	0	0	0	0
	atives Development (F													
290.4914.02	111,130	23,983	15,597	0	58,803	0	0	0	0	0	0	12,747	0	0

4/14/2024 Page 19 of 25

	J			ooiation o	or Covering		LULT LULU	O VCI all V	ionk i rogic	aiii i iogi	am Expend	itaics		
	Total	Salary	Benefits	Temp Staff	Indirect Cost	Printing	Travel	Other	Consultant	Consultant TC	Non-Profits/ IHL	In-Kind Commits	Cash/Local Other	Toll Credits Not an expenditure
Land Use Alterna	atives Development (FY2	25 SB 1 Formula)	1											
Project Total	411,130	23,983	15,597	0	58,803	0	0	0	300,000	0	0	12,747	0	0
290.4915	Connect SoCal	- Developme	ent of Land Use	e Strategies										
290.4915.02	50,000	0	0	0	0	0	0	0	50,000	0	0	0	0	0
Connect SoCal -	Development of Land U	se Strategies (FY	'24 SB 1 Formula)											
290.4915.03	750,198	118,737	77,221	0	291,132	0	0	0	200,000	0	0	63,108	0	0
Connect SoCal -	Development of Land U	se Strategies (FY	'25 SB 1 Formula)											
290.4915.04	181,981	0	0	0	0	0	0	0	181,981	0	0	0	0	0
Connect SoCal-D	Development of 15-Minut	te Community Str	ategies (FY23 SB 1	Formula)										
Project Total	982,179	118,737	77,221	0	291,132	0	0	0	431,981	0	0	63,108	0	0
290.4919	Regional Adva	nced Mitigati	on Program De	evelopment										
290.4919.01	31,101	0	0	0	0	0	0	27,533	0	0	0	3,568	0	0
Regional Advanc	ed Mitigation Program D	Development (FY2	23 SB 1 Formula)											
Project Total	31,101	0	0	0	0	0	0	27,533	0	0	0	3,568	0	0
290.4924	Regional Hous	ing Program												
290.4924.01	560,356	134,769	87,647	0	330,440	0	7,500	0	0	0	0	0	0	0
Regional Housing	g Program													
Project Total	560,356	134,769	87,647	0	330,440	0	7,500	0	0	0	0	0	0	0
290.4931	SCAG Regiona	I Travel Surv	еу											
290.4931.01	650,000	0	0	0	0	0	0	0	650,000	0	0	0	0	0
SCAG Regional	Travel Survey (FY24 SB	1 Formula)												

4/14/2024 Page 20 of 25

	Total	Salary	Benefits	Temp Staff	Indirect Cost	Printing	Travel	Other	Consultant	Consultant TC	Non-Profits/ IHL	In-Kind Commits	Cash/Local Other	Toll Credits Not an expenditure
290.4931.02	437,931	45,708	29,727	0	112,072	0	1,000	0	225,000	0	0	24,424	0	0
SCAG Regional	Travel Survey (FY25 SB	1 Formula)												
Project Total	1,087,931	45,708	29,727	0	112,072	0	1,000	0	875,000	0	0	24,424	0	0
290.4946	Connect SoCal	Performance	e Measuremen	t & Monitori	ng (FY25 SB	1 Formula)								
290.4946.01	200,000	0	0	0	0	0	0	0	200,000	0	0	0	0	0
Connect SoCal P	Performance Measureme	nt & Monitoring (FY25 SB 1 Formula	a)										
Project Total	200,000	0	0	0	0	0	0	0	200,000	0	0	0	0	0
290.4947	Regional Partne	er Agency Co	ollaboration (F	Y25 SB 1 Fc	rmula)									
290.4947.01	100,000	0	0	0	0	0	0	0	100,000	0	0	0	0	0
Regional Partner	Agency Collaboration (F	Y25 SB 1 Formu	ıla)											
Project Total	100,000	0	0	0	0	0	0	0	100,000	0	0	0	0	0
290.4948	Scenario Plann	ing and Mod	eling (FY25 SB	3 1 Formula)	1									
290.4948.01	75,000	0	0	0	0	0	0	0	75,000	0	0	0	0	0
Scenario Plannin	ig and Modeling (FY25 S	B 1 Formula)												
Project Total	75,000	0	0	0	0	0	0	0	75,000	0	0	0	0	0
290.4949	Connect SoCal	Developmen	nt (FY25 SB 1 F	ormula)										
290.4949.01	200,000	0	0	0	0	0	0	0	200,000	0	0	0	0	0
Connect SoCal D	Development (FY25 SB 1	Formula)												
Project Total	200,000	0	0	0	0	0	0	0	200,000	0	0	0	0	0
290.4951	CBO Strategy													
290.4951.01	250,000	0	0	0	0	0	0	0	250,000	0	0	0	0	0

4/14/2024 Page 21 of 25

		Southern Ca	alifornia Ass	sociation o	of Governn	nents - FY 20	24 - 2025	Overall W	Vork Progra	am - Progr	am Expend	itures		
	Total	Salary	Benefits	Temp Staff	Indirect Cost	Printing	Travel	Other	Consultant	Consultant TC	Non-Profits/ IHL	In-Kind Commits	Cash/Local Other	Toll Credits Not an expenditure
CBO Strategy (FY	25 SB 1 Formula)													
Project Total	250,000	0	0	0	0	0	0	0	250,000	0	0	0	0	0
Program Total	8,202,611	795,547	517,387	0	1,950,604	0	8,500	695,464	3,822,761	0	0	412,348	0	0
000	DEGIONAL	EADLY AO		IINO (DEA	D) OD ANT	'O DDOOD 44	. AD 404	1						
300		_ EARLY AC		NING (REA	P) GRANI	SPROGRAM	/I - AB 101							
300.4891	REAP Admir	nistration (AB 1	01)											
300.4891.01	265,859	64,808	42,148	0	158,903	0	0	0	0	0	0	0	0	0
Reporting and Inve	oicing (AB 101)													
Project Total	265,859	64,808	42,148	0	158,903	0	0	0	0	0	0	0	0	0
Program Total	265,859	64,808	42,148	0	158,903	0	0	0	0	0	0	0	0	0
202	FCONOMI	C EMPOWER												
303		C EMPOWER												
303.4917	Economic E	mpowerment - I	New Funding a	and Partners	ships									
303.4917.01	291,038	70,946	46,140	0	173,952	0	0	0	0	0	0	0	0	0
Economic Empow	erment - New Fund	ing and Partnerships	3											
Project Total	291,038	70,946	46,140	0	173,952	0	0	0	0	0	0	0	0	0

0

0

0

0

0

0

0

305 REGIONAL EARLY ACTION PLANNING (REAP) GRANTS PROGRAM - REAP 2.0

173,952

0

46,140

70,946

Program Total

291,038

		Oodinoiii O		300iation	01 00101111	1101113 1 1 2	OLT LULU	O VCI all V	ionk i rogic	iii i iogi	am Expend	itaics		
	Total	Salary	Benefits	Temp Staff	Indirect Cost	Printing	Travel	Other	Consultant	Consultant TC	Non-Profits/ IHL	In-Kind Commits	Cash/Local Other	Toll Credits Not an expenditure
305.4925	REAP 2.0 - Pr	ograms to Ac	celerate Trans	sformative H	ousing (PAT	H)								
305.4925.01	90,467,496	886,461	576,512	0	2,173,523	0	6,000	0	86,825,000	0	0	0	0	0
REAP 2.0 - Progr	rams to Accelerate Tra	ansformative Hous	sing (PATH)											
Project Total	90,467,496	886,461	576,512	0	2,173,523	0	6,000	0	86,825,000	0	0	0	0	0
305.4926	REAP 2.0 - Tr	anchortation	Partnorchin P	rogram										
305.4926.01	76,461,754	351,453	228,569	ogram 0	861,732	0	20,000	0	75,000,000	0	0	0	0	0
	76,461,754 sportation Partnership		226,569	U	001,732	U	20,000	U	75,000,000	U	U	0	U	U
Project Total	76,461,754	351,453	228,569	0	861,732	0	20,000	0	75,000,000	0	0	0	0	0
Project rotal	70,401,734	331,433	220,309	Ū	001,732	Ū	20,000	Ū	73,000,000	U	Ū	U	U	U
305.4927	REAP 2.0 - Ea	arly Program I	nitiatives											
305.4927.01	1,000,000	0	0	0	0	0	0	0	1,000,000	0	0	0	0	0
REAP 2.0 - Early	Program Initiatives													
305.4927.02	5,276,776	67,469	43,879	0	165,428	0	0	0	5,000,000	0	0	0	0	0
REAP 2.0 Early F	Program Initiatives - D	MTTA												
305.4927.03	3,970,817	236,654	153,909	0	580,254	0	0	0	3,000,000	0	0	0	0	0
REAP 2.0 Early F	Program Initiatives - S	CP Call 4												
305.4927.04	20,104,340	25,435	16,542	0	62,363	0	0	0	20,000,000	0	0	0	0	0
REAP 2.0 Early F	Program Initiatives - S	RP 2.0												
Project Total	30,351,933	329,558	214,330	0	808,045	0	0	0	29,000,000	0	0	0	0	0
305.4928	REAP 2.0 - Pr	ogram Develo	opment and O	utreach										
305.4928.01	361,492	14,990	9,749	0	36,753	0	0	0	300,000	0	0	0	0	0
	ram Development and		-, -	-	.,	-	-	-	-,	-	-	-	_	-
Project Total	361,492	14,990	9,749	0	36,753	0	0	0	300,000	0	0	0	0	0
-	•	•	•		•				-					

4/14/2024 Page 23 of 25

	Total	Salary	Benefits	Temp Staff	Indirect Cost	Printing	Travel	Other	Consultant	Consultant TC	Non-Profits/ IHL	In-Kind Commits	Cash/Local Other	Toll Credits Not an expenditure
305.4929	REAP 2.0 - Pro	ject Adminis	tration											
305.4929.01	5,361,871	192,162	124,973	0	471,164	0	3,000	4,570,572	0	0	0	0	0	0
REAP 2.0 - Projec	ct Administration													
Project Total	5,361,871	192,162	124,973	0	471,164	0	3,000	4,570,572	0	0	0	0	0	0
Program Total	203,004,546	1,774,624	1,154,133	0	4,351,217	0	29,000	4,570,572	191,125,000	0	0	0	0	0
310	PLANNING S	STRATEGY	DEVELOPI	MENT AND) IMPLEME	NTATION								
310.4874	Planning Strate	egy Developr	ment and Impl	ementation										
310.4874.01	2,924,284	615,053	400,001	0	1,508,056	0	5,000	69,278	0	0	0	326,896	0	0
Connect SoCal Do	evelopment													
310.4874.02	433,358	93,522	60,822	0	229,307	0	0	0	0	0	0	49,707	0	0
Connect SoCal 20	024 Implementation Str	ategies												
310.4874.03	1,331,261	276,830	180,037	0	678,761	0	0	0	48,500	0	0	147,133	0	0
Planning Studios														
310.4874.04	753,018	162,507	105,687	0	398,452	0	0	0	0	0	0	86,372	0	0
Connect SoCal Pe	erformance Measureme	ent & Monitoring												
Project Total	5,441,921	1,147,912	746,547	0	2,814,576	0	5,000	69,278	48,500	0	0	610,108	0	0
310.4883	Transportation	Safety												
310.4883.01	202,125	41,812	27,193	0	102,519	0	0	7,417	0	0	0	23,184	0	0
Complete Streets:	: Transportation Safety	(FY25)												
310.4883.02	56,735	11,996	7,802	0	29,413	0	0	1,016	0	0	0	6,508	0	0
Transportation Sa	afety													
Project Total	258,860	53,808	34,995	0	131,932	0	0	8,433	0	0	0	29,692	0	0
Program Total	5,700,781	1,201,720	781,542	0	2,946,508	0	5,000	77,711	48,500	0	0	639,800	0	0

4/14/2024 Page 24 of 25

		Southern C	Salitornia As	ssociation	of Governi	nents - F f	2024 - 202	o Overall	work Progr	am - Progr	am Expend	itures		
	Total	Salary	Benefits	Temp Staff	Indirect Cost	Printing	Travel	Other	Consultant	Consultant TC	Non-Profits/ IHL	In-Kind Commits	Cash/Local Other	Toll Credits Not an expenditure
315	LAST MILE	FREIGHT	PROGRAM											
315.4898	Last Mile Frei	ight Program												
315.4898.01	100,780,155	80,975	52,662	0	198,543	0	2,000	2,000	16,618,914	0	0	0	83,825,061	0
Last Mile Freight	Program (MSRC)													
Project Total	100,780,155	80,975	52,662	0	198,543	0	2,000	2,000	16,618,914	0	0	0	83,825,061	0
Program Total	100,780,155	80,975	52,662	0	198,543	0	2,000	2,000	16,618,914	0	0	0	83,825,061	0
320	INCLUSIVE	ECONOMI	C RECOVE	RY STRAT	EGY (IERS)	IMPLEME	NTATION	GRANT						
320.4902	Inclusive Eco	nomic Recov	very Strategy (IERS) Imple	mentation Gra	nt								
320.4902.01	1,679,455	135,890	88,376	0	333,189	0	12,000	410,000	700,000	0	0	0	0	0
Inclusive Econom	nic Recovery Strategy	(IERS) Implemen	ntation Grant											
Project Total	1,679,455	135,890	88,376	0	333,189	0	12,000	410,000	700,000	0	0	0	0	0
Program Total	1,679,455	135,890	88,376	0	333,189	0	12,000	410,000	700,000	0	0	0	0	0
325	REGIONAL	. PILOT INIT	FIATIVES											
325.4950	Regional Pilo	t Initiative (R	PI)											
325.4950.01	2,845,061	203,903	132,609	0	499,951	0	0	0	2,008,598	0	0	0	0	0
Regional Pilot Ini	tiative (RPI)													
Project Total	2,845,061	203,903	132,609	0	499,951	0	0	0	2,008,598	0	0	0	0	0
Program Total	2,845,061	203,903	132,609	0	499,951	0	0	0	2,008,598	0	0	0	0	0
Grand Total	\$396,060,262	\$13,776,633	\$8,959,682	\$281,600	\$34,233,267	\$3,300	\$221,100	\$10,454,119	\$236,538,210	\$2,060,651	\$0	\$5,706,639	\$83,825,061	\$236,359

4/14/2024 Page 25 of 25





Final OVERALL WORK PROGRAM Fiscal Year 2024-25



SECTION VI

SUSTAINABLE
TRANSPORTATION
PLANNING GRANT
PROGRAM



Southern California Association of Governments (SCAG)

Clima	te Adaption	Grant			FY24 OW	'P A01		FY24 OW	P A02		FY25 OWF	Final
Grant Year	DEPT. MANAGER	PROJECT/TASK NAME	TASK NO.	Ad	climate aptation nt Award	Match	Ad	limate aptation nt Award	Match	Ad	limate aptation nt Award	Match
			Lapse Date:	4/30/2026								
FY24	Wolfe	The Soboba Tribal Climate Change Adaptation Plan	156-4939.01	\$	299,959	N/A	\$	299,959	N/A	\$	299,959	N/A
WORK	ELEMENT 156	- Climate Adaptation Planning		\$	299,959	N/A	\$	299,959	N/A	\$	299,959	N/A






Final OVERALL WORK PROGRAM Fiscal Year 2024-25



SECTION VIIAPPENDICES





Final OVERALL WORK PROGRAM Fiscal Year 2024-25



Not every provision of every certification will apply to every applicant or award. If a provision of a certification does not apply to the applicant or its award, FTA will not enforce that provision.

Text in italic is guidance to the public. It does not have the force and effect of law, and is not meant to bind the public in any way. It is intended only to provide clarity to the public regarding existing requirements under the law or agency policies.

CATEGORY 1. CERTIFICATIONS AND ASSURANCES REQUIRED OF EVERY APPLICANT.

All applicants must make the certifications in this category.

1.1. Standard Assurances.

The certifications in this subcategory appear as part of the applicant's registration or annual registration renewal in the System for Award Management (SAM.gov) and on the Office of Management and Budget's standard form 424B "Assurances—Non-Construction Programs". This certification has been modified in places to include analogous certifications required by U.S. DOT statutes or regulations.

As the duly authorized representative of the applicant, you certify that the applicant:

- (a) Has the legal authority to apply for Federal assistance and the institutional, managerial and financial capability (including funds sufficient to pay the non-Federal share of project cost) to ensure proper planning, management and completion of the project described in this application.
- (b) Will give the awarding agency, the Comptroller General of the United States and, if appropriate, the State, through any authorized representative, access to and the right to examine all records, books, papers, or documents related to the award; and will establish a proper accounting system in accordance with generally accepted accounting standards or agency directives.
- (c) Will establish safeguards to prohibit employees from using their positions for a purpose that constitutes or presents the appearance of personal or organizational conflict of interest, or personal gain.
- (d) Will initiate and complete the work within the applicable time frame after receipt of approval of the awarding agency.
- (e) Will comply with the Intergovernmental Personnel Act of 1970 (42 U.S.C. §§ 4728–4763) relating to prescribed standards for merit systems for programs funded under one of the 19 statutes or regulations specified in Appendix A of OPM's Standards for a Merit System of Personnel Administration (5 CFR 900, Subpart F).

- (f) Will comply with all Federal statutes relating to nondiscrimination. These include but are not limited to:
 - (1) Title VI of the Civil Rights Act of 1964 (P.L. 88-352) which prohibits discrimination on the basis of race, color or national origin, as effectuated by U.S. DOT regulation 49 CFR Part 21;
 - (2) Title IX of the Education Amendments of 1972, as amended (20 U.S.C. §§ 1681–1683, and 1685–1686), which prohibits discrimination on the basis of sex, as effectuated by U.S. DOT regulation 49 CFR Part 25;
 - (3) Section 5332 of the Federal Transit Law (49 U.S.C. § 5332), which prohibits any person being excluded from participating in, denied a benefit of, or discriminated against under, a project, program, or activity receiving financial assistance from FTA because of race, color, religion, national origin, sex, disability, or age.
 - (4) Section 504 of the Rehabilitation Act of 1973, as amended (29 U.S.C. § 794), which prohibits discrimination on the basis of handicaps, as effectuated by U.S. DOT regulation 49 CFR Part 27;
 - (5) The Age Discrimination Act of 1975, as amended (42 U.S.C. §§ 6101–6107), which prohibits discrimination on the basis of age;
 - (6) The Drug Abuse Office and Treatment Act of 1972 (P.L. 92-255), as amended, relating to nondiscrimination on the basis of drug abuse;
 - (7) The comprehensive Alcohol Abuse and Alcoholism Prevention, Treatment and Rehabilitation Act of 1970 (P.L. 91–616), as amended, relating to nondiscrimination on the basis of alcohol abuse or alcoholism;
 - (8) Sections 523 and 527 of the Public Health Service Act of 1912 (42 U.S.C. §§ 290 dd-3 and 290 ee-3), as amended, relating to confidentiality of alcohol and drug abuse patient records;
 - (9) Title VIII of the Civil Rights Act of 1968 (42 U.S.C. §§ 3601 et seq.), as amended, relating to nondiscrimination in the sale, rental, or financing of housing;
 - (10) Any other nondiscrimination provisions in the specific statute(s) under which application for Federal assistance is being made; and,
 - (11) the requirements of any other nondiscrimination statute(s) which may apply to the application.
- (g) Will comply, or has already complied, with the requirements of Titles II and III of the Uniform Relocation Assistance and Real Property Acquisition Policies Act of 1970 ("Uniform Act") (P.L. 91-646) which provide for fair and equitable treatment of persons displaced or whose property is acquired as a result of Federal or federally-assisted programs. These requirements apply to all interests in real property acquired for project purposes regardless of Federal participation in purchases. The requirements of the Uniform Act are effectuated by U.S. DOT regulation 49 CFR Part 24.

- (h) Will comply, as applicable, with provisions of the Hatch Act (5 U.S.C. §§ 1501–1508 and 7324–7328) which limit the political activities of employees whose principal employment activities are funded in whole or in part with Federal funds.
- (i) Will comply, as applicable, with the provisions of the Davis–Bacon Act (40 U.S.C. §§ 276a to 276a-7), the Copeland Act (40 U.S.C. § 276c and 18 U.S.C. § 874), and the Contract Work Hours and Safety Standards Act (40 U.S.C. §§ 327–333), regarding labor standards for federally assisted construction subagreements.
- (j) Will comply, if applicable, with flood insurance purchase requirements of Section 102(a) of the Flood Disaster Protection Act of 1973 (P.L. 93-234) which requires recipients in a special flood hazard area to participate in the program and to purchase flood insurance if the total cost of insurable construction and acquisition is \$10,000 or more.
- (k) Will comply with environmental standards which may be prescribed pursuant to the following:
 - (1) Institution of environmental quality control measures under the National Environmental Policy Act of 1969 (P.L. 91-190) and Executive Order (EO) 11514;
 - (2) Notification of violating facilities pursuant to EO 11738;
 - (3) Protection of wetlands pursuant to EO 11990;
 - (4) Evaluation of flood hazards in floodplains in accordance with EO 11988;
 - (5) Assurance of project consistency with the approved State management program developed under the Coastal Zone Management Act of 1972 (16 U.S.C. §§ 1451 et seq.);
 - (6) Conformity of Federal actions to State (Clean Air) Implementation Plans under Section 176(c) of the Clean Air Act of 1955, as amended (42 U.S.C. §§ 7401 et seq.);
 - (7) Protection of underground sources of drinking water under the Safe Drinking Water Act of 1974, as amended (P.L. 93-523); and
 - (8) Protection of endangered species under the Endangered Species Act of 1973, as amended (P.L. 93–205).
- (l) Will comply with the Wild and Scenic Rivers Act of 1968 (16 U.S.C. §§ 1271 et seq.) related to protecting components or potential components of the national wild and scenic rivers system.
- (m) Will assist the awarding agency in assuring compliance with Section 106 of the National Historic Preservation Act of 1966, as amended (16 U.S.C. § 470), EO 11593 (identification and protection of historic properties), and the Archaeological and Historic Preservation Act of 1974 (16 U.S.C. §§ 469a-1 et seq.).
- (n) Will comply with P.L. 93-348 regarding the protection of human subjects involved in research, development, and related activities supported by this award of assistance.
- (o) Will comply with the Laboratory Animal Welfare Act of 1966 (P.L. 89-544, as amended, 7 U.S.C. §§ 2131 et seq.) pertaining to the care, handling, and treatment of warm blooded

- animals held for research, teaching, or other activities supported by this award of assistance.
- (p) Will comply with the Lead-Based Paint Poisoning Prevention Act (42 U.S.C. §§ 4801 et seq.) which prohibits the use of lead-based paint in construction or rehabilitation of residence structures.
- (q) Will cause to be performed the required financial and compliance audits in accordance with the Single Audit Act Amendments of 1996 and 2 CFR Part 200, Subpart F, "Audit Requirements", as adopted and implemented by U.S. DOT at 2 CFR Part 1201.
- (r) Will comply with all applicable requirements of all other Federal laws, executive orders, regulations, and policies governing the program under which it is applying for assistance.
- (s) Will comply with the requirements of Section 106(g) of the Trafficking Victims Protection Act (TVPA) of 2000, as amended (22 U.S.C. § 7104) which prohibits grant award recipients or a subrecipient from:
 - (1) Engaging in severe forms of trafficking in persons during the period of time that the award is in effect;
 - (2) Procuring a commercial sex act during the period of time that the award is in effect; or
 - (3) Using forced labor in the performance of the award or subawards under the award.

1.2. Standard Assurances: Additional Assurances for Construction Projects.

This certification appears on the Office of Management and Budget's standard form 424D "Assurances—Construction Programs" and applies specifically to federally assisted projects for construction. This certification has been modified in places to include analogous certifications required by U.S. DOT statutes or regulations.

As the duly authorized representative of the applicant, you certify that the applicant:

- (a) Will not dispose of, modify the use of, or change the terms of the real property title or other interest in the site and facilities without permission and instructions from the awarding agency; will record the Federal awarding agency directives; and will include a covenant in the title of real property acquired in whole or in part with Federal assistance funds to assure nondiscrimination during the useful life of the project.
- (b) Will comply with the requirements of the assistance awarding agency with regard to the drafting, review, and approval of construction plans and specifications.
- (c) Will provide and maintain competent and adequate engineering supervision at the construction site to ensure that the complete work confirms with the approved plans and specifications, and will furnish progressive reports and such other information as may be required by the assistance awarding agency or State.

1.3. Procurement.

The Uniform Administrative Requirements, 2 CFR § 200.325, allow a recipient to self-certify that its procurement system complies with Federal requirements, in lieu of submitting to certain pre-procurement reviews.

The applicant certifies that its procurement system complies with:

- (a) U.S. DOT regulations, "Uniform Administrative Requirements, Cost Principles, and Audit Requirements for Federal Awards," 2 CFR Part 1201, which incorporates by reference U.S. OMB regulatory guidance, "Uniform Administrative Requirements, Cost Principles, and Audit Requirements for Federal Awards," 2 CFR Part 200, particularly 2 CFR §§ 200.317–200.327 "Procurement Standards;
- (b) Federal laws, regulations, and requirements applicable to FTA procurements; and
- (c) The latest edition of FTA Circular 4220.1 and other applicable Federal guidance.

1.4. Suspension and Debarment.

Pursuant to Executive Order 12549, as implemented at 2 CFR Parts 180 and 1200, prior to entering into a covered transaction with an applicant, FTA must determine whether the applicant is excluded from participating in covered non-procurement transactions. For this purpose, FTA is authorized to collect a certification from each applicant regarding the applicant's exclusion status. 2 CFR § 180.300. Additionally, each applicant must disclose any information required by 2 CFR § 180.335 about the applicant and the applicant's principals prior to entering into an award agreement with FTA. This certification serves both purposes.

The applicant certifies, to the best of its knowledge and belief, that the applicant and each of its principals:

- (a) Is not presently debarred, suspended, proposed for debarment, declared ineligible, or voluntarily or involuntarily excluded from covered transactions by any Federal department or agency;
- (b) Has not, within the preceding three years, been convicted of or had a civil judgment rendered against him or her for commission of fraud or a criminal offense in connection with obtaining, attempting to obtain, or performing a public or private agreement or transaction; violation of Federal or State antitrust statutes, including those proscribing price fixing between competitors, allocation of customers between competitors, and bid rigging; commission of embezzlement, theft, forgery, bribery, falsification or destruction of records, making false statements, tax evasion, receiving stolen property, making false claims, or obstruction of justice; or commission of any other offense indicating a lack of business integrity or business honesty;

- (c) Is not presently indicted for or otherwise criminally or civilly charged by a governmental entity (Federal, State, or local) with commission of any offense described in paragraph (b) of this certification;
- (d) Has not, within the preceding three years, had one or more public transactions (Federal, State, or local) terminated for cause or default.

1.5. Coronavirus Response and Relief Supplemental Appropriations Act, 2021, and CARES Act Funding.

The applicant certifies:

- (a) To the maximum extent possible, funds made available under title IV of division M of the Consolidated Appropriations Act, 2021 (Public Law 116–260), and in title XII of division B of the CARES Act (Public Law 116–136; 134 Stat. 599) shall be directed to payroll and operations of public transit (including payroll and expenses of private providers of public transportation); or
- (b) The applicant certifies that the applicant has not furloughed any employees.

1.6. American Rescue Plan Act Funding.

The applicant certifies:

- (a) Funds made available by Section 3401(a)(2)(A) of the American Rescue Plan Act of 2021 (Public Law 117-2) shall be directed to payroll and operations of public transportation (including payroll and expenses of private providers of public transportation); or
- (b) The applicant certifies that the applicant has not furloughed any employees.

CATEGORY 2. PUBLIC TRANSPORTATION AGENCY SAFETY PLANS

This certification is required of each applicant under the Urbanized Area Formula Grants Program (49 U.S.C. § 5307), each rail operator that is subject to FTA's state safety oversight programs, and each State that is required to draft and certify a Public Transportation Agency Safety Plan on behalf of a Small Public Transportation Provider (as that term is defined at 49 CFR § 673.5) pursuant to 49 CFR § 673.11(d).

This certification is required by 49 U.S.C. § 5307(c)(1)(L), 49 U.S.C. § 5329(d)(1), and 49 CFR § 673.13. This certification is a condition of receipt of Urbanized Area Formula Grants Program (49 U.S.C. § 5307) funding.

This certification does not apply to any applicant that only receives financial assistance from FTA under the Formula Grants for the Enhanced Mobility of Seniors Program (49 U.S.C.

§ 5310), the Formula Grants for Rural Areas Program (49 U.S.C. § 5311), or combination of these two programs, unless it operates a rail fixed guideway public transportation system.

If the applicant is an operator, the applicant certifies that it has established a Public Transportation Agency Safety Plan meeting the requirements of 49 U.S.C. § 5329(d)(1) and 49 CFR Part 673; including, specifically, that the board of directors (or equivalent entity) of the applicant has approved, or, in the case of an applicant that will apply for assistance under 49 U.S.C. § 5307 that is serving an urbanized area with a population of 200,000 or more, the safety committee of the entity established under 49 U.S.C. § 5329(d)(5), followed by the board of directors (or equivalent entity) of the applicant has approved, the Public Transportation Agency Safety Plan or any updates thereto; and, for each recipient serving an urbanized area with a population of fewer than 200,000, that the Public Transportation Agency Safety Plan has been developed in cooperation with frontline employee representatives.

If the applicant is a State that drafts and certifies a Public Transportation Agency Safety Plan on behalf of a public transportation operator, the applicant certifies that:

- (a) It has drafted and certified a Public Transportation Agency Safety Plan meeting the requirements of 49 U.S.C. § 5329(d)(1) and 49 CFR Part 673 for each Small Public Transportation Provider (as that term is defined at 49 CFR § 673.5) in the State, unless the Small Public Transportation Provider provided notification to the State that it was opting out of the State-drafted plan and drafting its own Public Transportation Agency Safety Plan; and
- (b) Each Small Public Transportation Provider within the State that opts to use a State-drafted Public Transportation Agency Safety Plan has a plan that has been approved by the provider's Accountable Executive (as that term is defined at 49 CFR § 673.5), Board of Directors or Equivalent Authority (as that term is defined at 49 CFR § 673.5), and, if the Small Public Transportation Provider serves an urbanized area with a population of 200,000 or more, the safety committee of the Small Public Transportation Provider established under 49 U.S.C. § 5329(d)(5).

CATEGORY 3. TAX LIABILITY AND FELONY CONVICTIONS.

If the applicant is a business association (regardless of for-profit, not for-profit, or tax exempt status), it must make this certification. Federal appropriations acts since at least 2014 have prohibited FTA from using funds to enter into an agreement with any corporation that has unpaid Federal tax liabilities or recent felony convictions without first considering the corporation for debarment. E.g., Consolidated Appropriations Act, 2023, Pub. L. 117-328, div. E, tit. VII, §§ 744–745. U.S. DOT Order 4200.6 defines a "corporation" as "any private corporation, partnership, trust, joint-stock company, sole proprietorship, or other business association", and applies the restriction to all tiers of subawards. As prescribed by U.S. DOT

Order 4200.6, FTA requires each business association applicant to certify as to its tax and felony status.

If the applicant is a private corporation, partnership, trust, joint-stock company, sole proprietorship, or other business association, the applicant certifies that:

- (a) It has no unpaid Federal tax liability that has been assessed, for which all judicial and administrative remedies have been exhausted or have lapsed, and that is not being paid in a timely manner pursuant to an agreement with the authority responsible for collecting the tax liability; and
- (b) It has not been convicted of a felony criminal violation under any Federal law within the preceding 24 months.

CATEGORY 4. LOBBYING.

If the applicant will apply for a grant or cooperative agreement exceeding \$100,000, or a loan, line of credit, loan guarantee, or loan insurance exceeding \$150,000, it must make the following certification and, if applicable, make a disclosure regarding the applicant's lobbying activities. This certification is required by $49 \ CFR \ 20.110 and app. A to that part.

This certification does not apply to an applicant that is an Indian Tribe, Indian organization, or an Indian tribal organization exempt from the requirements of 49 CFR Part 20.

4.1. Certification for Contracts, Grants, Loans, and Cooperative Agreements.

The undersigned certifies, to the best of his or her knowledge and belief, that:

- (a) No Federal appropriated funds have been paid or will be paid, by or on behalf of the undersigned, to any person for influencing or attempting to influence an officer or employee of an agency, a Member of Congress, an officer or employee of Congress, or an employee of a Member of Congress in connection with the awarding of any Federal contract, the making of any Federal grant, the making of any Federal loan, the entering into of any cooperative agreement, and the extension, continuation, renewal, amendment, or modification of any Federal contract, grant, loan, or cooperative agreement.
- (b) If any funds other than Federal appropriated funds have been paid or will be paid to any person for influencing or attempting to influence an officer or employee of any agency, a Member of Congress, an officer or employee of Congress, or an employee of a Member of Congress in connection with this Federal contract, grant, loan, or cooperative agreement, the undersigned shall complete and submit Standard Form-LLL, "Disclosure Form to Report Lobbying," in accordance with its instructions.
- (c) The undersigned shall require that the language of this certification be included in the award documents for all subawards at all tiers (including subcontracts, subgrants, and

contracts under grants, loans, and cooperative agreements) and that all subrecipients shall certify and disclose accordingly.

This certification is a material representation of fact upon which reliance was placed when this transaction was made or entered into. Submission of this certification is a prerequisite for making or entering into this transaction imposed by section 1352, title 31, U.S. Code. Any person who fails to file the required certification shall be subject to a civil penalty of not less than \$10,000 and not more than \$100,000 for each such failure.

4.2. Statement for Loan Guarantees and Loan Insurance.

The undersigned states, to the best of his or her knowledge and belief, that:

If any funds have been paid or will be paid to any person for influencing or attempting to influence an officer or employee of any agency, a Member of Congress, an officer or employee of Congress, or an employee of a Member of Congress in connection with this commitment providing for the United States to insure or guarantee a loan, the undersigned shall complete and submit Standard Form-LLL, "Disclosure Form to Report Lobbying," in accordance with its instructions.

Submission of this statement is a prerequisite for making or entering into this transaction imposed by section 1352, title 31, U.S. Code. Any person who fails to file the required statement shall be subject to a civil penalty of not less than \$10,000 and not more than \$100,000 for each such failure.

CATEGORY 5. PRIVATE SECTOR PROTECTIONS.

If the applicant will apply for funds that it will use to acquire or operate public transportation facilities or equipment, the applicant must make the following certification regarding protections for the private sector.

5.1. Charter Service Agreement.

To enforce the provisions of 49 U.S.C. § 5323(d), FTA's charter service regulation requires each applicant seeking assistance from FTA for the purpose of acquiring or operating any public transportation equipment or facilities to make the following Charter Service Agreement. 49 CFR § 604.4.

The applicant agrees that it, and each of its subrecipients, and third party contractors at any level who use FTA-funded vehicles, may provide charter service using equipment or facilities acquired with Federal assistance authorized under the Federal Transit Laws only in compliance with the regulations set out in 49 CFR Part 604, the terms and conditions of which are incorporated herein by reference.

5.2. School Bus Agreement.

To enforce the provisions of 49 U.S.C. § 5323(f), FTA's school bus regulation requires each applicant seeking assistance from FTA for the purpose of acquiring or operating any public transportation equipment or facilities to make the following agreement regarding the provision of school bus services. 49 CFR § 605.15.

- (a) If the applicant is not authorized by the FTA Administrator under 49 CFR § 605.11 to engage in school bus operations, the applicant agrees and certifies as follows:
 - (1) The applicant and any operator of project equipment agrees that it will not engage in school bus operations in competition with private school bus operators.
 - (2) The applicant agrees that it will not engage in any practice which constitutes a means of avoiding the requirements of this agreement, part 605 of the Federal Mass Transit Regulations, or section 164(b) of the Federal-Aid Highway Act of 1973 (49 U.S.C. 1602a(b)).
- (b) If the applicant is authorized or obtains authorization from the FTA Administrator to engage in school bus operations under 49 CFR § 605.11, the applicant agrees as follows:
 - (1) The applicant agrees that neither it nor any operator of project equipment will engage in school bus operations in competition with private school bus operators except as provided herein.
 - (2) The applicant, or any operator of project equipment, agrees to promptly notify the FTA Administrator of any changes in its operations which might jeopardize the continuation of an exemption under § 605.11.
 - (3) The applicant agrees that it will not engage in any practice which constitutes a means of avoiding the requirements of this agreement, part 605 of the Federal Transit Administration regulations or section 164(b) of the Federal-Aid Highway Act of 1973 (49 U.S.C. 1602a(b)).
 - (4) The applicant agrees that the project facilities and equipment shall be used for the provision of mass transportation services within its urban area and that any other use of project facilities and equipment will be incidental to and shall not interfere with the use of such facilities and equipment in mass transportation service to the public.

CATEGORY 6. TRANSIT ASSET MANAGEMENT PLAN.

If the applicant owns, operates, or manages capital assets used to provide public transportation, the following certification is required by 49 U.S.C. § 5326(a).

The applicant certifies that it is in compliance with 49 CFR Part 625.

CATEGORY 7. ROLLING STOCK BUY AMERICA REVIEWS AND BUS TESTING.

7.1. Rolling Stock Buy America Reviews.

If the applicant will apply for an award to acquire rolling stock for use in revenue service, it must make this certification. This certification is required by 49 CFR § 663.7.

The applicant certifies that it will conduct or cause to be conducted the pre-award and post-delivery audits prescribed by 49 CFR Part 663 and will maintain on file the certifications required by Subparts B, C, and D of 49 CFR Part 663.

7.2. Bus Testing.

If the applicant will apply for funds for the purchase or lease of any new bus model, or any bus model with a major change in configuration or components, the applicant must make this certification. This certification is required by 49 CFR § 665.7.

The applicant certifies that the bus was tested at the Bus Testing Facility and that the bus received a passing test score as required by 49 CFR Part 665. The applicant has received or will receive the appropriate full Bus Testing Report and any applicable partial testing reports before final acceptance of the first vehicle.

CATEGORY 8. URBANIZED AREA FORMULA GRANTS PROGRAM.

If the applicant will apply for an award under the Urbanized Area Formula Grants Program (49 U.S.C. § 5307), or any other program or award that is subject to the requirements of 49 U.S.C. § 5307, including the Formula Grants for the Enhanced Mobility of Seniors Program (49 U.S.C. § 5310); "flex funds" from infrastructure programs administered by the Federal Highways Administration (see 49 U.S.C. § 5334(i)); projects that will receive an award authorized by the Transportation Infrastructure Finance and Innovation Act ("TIFIA") (23 U.S.C. §§ 601–609) or State Infrastructure Bank Program (23 U.S.C. § 610) (see 49 U.S.C. § 5323(o)); formula awards or competitive awards to urbanized areas under the Grants for Buses and Bus Facilities Program (49 U.S.C. § 5339(a) and (b)); or low or no emission awards to any area under the Grants for Buses and Bus Facilities Program (49 U.S.C. § 5339(c)), the applicant must make the following certification. This certification is required by 49 U.S.C. § 5307(c)(1).

The applicant certifies that it:

- (a) Has or will have the legal, financial, and technical capacity to carry out the program of projects (developed pursuant 49 U.S.C. § 5307(b)), including safety and security aspects of the program;
- (b) Has or will have satisfactory continuing control over the use of equipment and facilities;

11

- (c) Will maintain equipment and facilities in accordance with the applicant's transit asset management plan;
- (d) Will ensure that, during non-peak hours for transportation using or involving a facility or equipment of a project financed under this section, a fare that is not more than 50 percent of the peak hour fare will be charged for any—
 - (1) Senior;
 - (2) Individual who, because of illness, injury, age, congenital malfunction, or any other incapacity or temporary or permanent disability (including an individual who is a wheelchair user or has semi-ambulatory capability), cannot use a public transportation service or a public transportation facility effectively without special facilities, planning, or design; and
 - (3) Individual presenting a Medicare card issued to that individual under title II or XVIII of the Social Security Act (42 U.S.C. §§ 401 et seq., and 1395 et seq.);
- (e) In carrying out a procurement under 49 U.S.C. § 5307, will comply with 49 U.S.C. § 5323 (general provisions) and 5325 (contract requirements);
- (f) Has complied with 49 U.S.C. § 5307(b) (program of projects requirements);
- (g) Has available and will provide the required amounts as provided by 49 U.S.C. § 5307(d) (cost sharing);
- (h) Will comply with 49 U.S.C. §§ 5303 (metropolitan transportation planning) and 5304 (statewide and nonmetropolitan transportation planning);
- (i) Has a locally developed process to solicit and consider public comment before raising a fare or carrying out a major reduction of transportation;
- (j) Either—
 - (1) Will expend for each fiscal year for public transportation security projects, including increased lighting in or adjacent to a public transportation system (including bus stops, subway stations, parking lots, and garages), increased camera surveillance of an area in or adjacent to that system, providing an emergency telephone line to contact law enforcement or security personnel in an area in or adjacent to that system, and any other project intended to increase the security and safety of an existing or planned public transportation system, at least 1 percent of the amount the recipient receives for each fiscal year under 49 U.S.C. § 5336; or
 - (2) Has decided that the expenditure for security projects is not necessary;
- (k) In the case of an applicant for an urbanized area with a population of not fewer than 200,000 individuals, as determined by the Bureau of the Census, will submit an annual report listing projects carried out in the preceding fiscal year under 49 U.S.C. § 5307 for associated transit improvements as defined in 49 U.S.C. § 5302; and
- (l) Will comply with 49 U.S.C. § 5329(d) (public transportation agency safety plan).

CATEGORY 9. FORMULA GRANTS FOR RURAL AREAS.

If the applicant will apply for funds made available to it under the Formula Grants for Rural Areas Program (49 U.S.C. § 5311), it must make this certification. Paragraph (a) of this certification helps FTA make the determinations required by 49 U.S.C. § 5310(b)(2)(C). Paragraph (b) of this certification is required by 49 U.S.C. § 5311(f)(2). Paragraph (c) of this certification, which applies to funds apportioned for the Appalachian Development Public Transportation Assistance Program, is necessary to enforce the conditions of 49 U.S.C. § 5311(c)(2)(D).

- (a) The applicant certifies that its State program for public transportation service projects, including agreements with private providers for public transportation service—
 - (1) Provides a fair distribution of amounts in the State, including Indian reservations; and
 - (2) Provides the maximum feasible coordination of public transportation service assisted under 49 U.S.C. § 5311 with transportation service assisted by other Federal sources; and
- (b) If the applicant will in any fiscal year expend less than 15% of the total amount made available to it under 49 U.S.C. § 5311 to carry out a program to develop and support intercity bus transportation, the applicant certifies that it has consulted with affected intercity bus service providers, and the intercity bus service needs of the State are being met adequately.
- (c) If the applicant will use for a highway project amounts that cannot be used for operating expenses authorized under 49 U.S.C. § 5311(c)(2) (Appalachian Development Public Transportation Assistance Program), the applicant certifies that—
 - (1) It has approved the use in writing only after providing appropriate notice and an opportunity for comment and appeal to affected public transportation providers; and
 - (2) It has determined that otherwise eligible local transit needs are being addressed.

CATEGORY 10. FIXED GUIDEWAY CAPITAL INVESTMENT GRANTS AND THE EXPEDITED PROJECT DELIVERY FOR CAPITAL INVESTMENT GRANTS PILOT PROGRAM.

If the applicant will apply for an award under any subsection of the Fixed Guideway Capital Investment Program (49 U.S.C. § 5309), including an award made pursuant to the FAST Act's Expedited Project Delivery for Capital Investment Grants Pilot Program (Pub. L. 114-94, div. A, title III, § 3005(b)), the applicant must make the following certification. This certification is required by 49 U.S.C. § 5309(c)(2) and Pub. L. 114-94, div. A, title III, § 3005(b)(3)(B).

The applicant certifies that it:

- (a) Has or will have the legal, financial, and technical capacity to carry out its Award, including the safety and security aspects of that Award,
- (b) Has or will have satisfactory continuing control over the use of equipment and facilities acquired or improved under its Award.
- (c) Will maintain equipment and facilities acquired or improved under its Award in accordance with its transit asset management plan; and
- (d) Will comply with 49 U.S.C. §§ 5303 (metropolitan transportation planning) and 5304 (statewide and nonmetropolitan transportation planning).

CATEGORY 11. GRANTS FOR BUSES AND BUS FACILITIES AND LOW OR NO EMISSION VEHICLE DEPLOYMENT GRANT PROGRAMS.

If the applicant is in an urbanized area and will apply for an award under subsection (a) (formula grants), subsection (b) (buses and bus facilities competitive grants), or subsection (c) (low or no emissions grants) of the Grants for Buses and Bus Facilities Program (49 U.S.C. § 5339), the applicant must make the certification in Category 8 for Urbanized Area Formula Grants (49 U.S.C. § 5307). This certification is required by 49 U.S.C. § 5339(a)(3), (b)(6), and (c)(3), respectively.

If the applicant is in a rural area and will apply for an award under subsection (a) (formula grants), subsection (b) (bus and bus facilities competitive grants), or subsection (c) (low or no emissions grants) of the Grants for Buses and Bus Facilities Program (49 U.S.C. § 5339), the applicant must make the certification in Category 9 for Formula Grants for Rural Areas (49 U.S.C. § 5311). This certification is required by 49 U.S.C. § 5339(a)(3), (b)(6), and (c)(3), respectively.

Making this certification will incorporate by reference the applicable certifications in Category 8 or Category 9.

If the applicant will receive a competitive award under subsection (b) (buses and bus facilities competitive grants), or subsection (c) (low or no emissions grants) of the Grants for Buses and Bus Facilities Program (49 U.S.C. § 5339) related to zero emissions vehicles or related infrastructure, it must make the following certification. This certification is required by 49 U.S.C. § 5339(d).

The applicant will use 5 percent of grants related to zero emissions vehicles (as defined in subsection (c)(1)) or related infrastructure under subsection (b) or (c) to fund workforce development training as described in section 49 U.S.C. § 5314(b)(2) (including registered apprenticeships and other labor-management training programs) under the recipient's plan to address the impact of the transition to zero emission vehicles on the applicant's current workforce; or the applicant certifies a smaller percentage is necessary to carry out that plan.

14

CATEGORY 12. ENHANCED MOBILITY OF SENIORS AND INDIVIDUALS WITH DISABILITIES PROGRAMS.

If the applicant will apply for an award under the Formula Grants for the Enhanced Mobility of Seniors and Individuals with Disabilities Program (49 U.S.C. § 5310), it must make the certification in Category 8 for Urbanized Area Formula Grants (49 U.S.C. § 5307). This certification is required by 49 U.S.C. § 5310(e)(1). Making this certification will incorporate by reference the certification in Category 8, except that FTA has determined that (d), (f), (i), (j), and (k) of Category 8 do not apply to awards made under 49 U.S.C. § 5310 and will not be enforced.

In addition to the certification in Category 8, the applicant must make the following certification that is specific to the Formula Grants for the Enhanced Mobility of Seniors and Individuals with Disabilities Program. This certification is required by 49 U.S.C. § 5310(e)(2).

The applicant certifies that:

- (a) The projects selected by the applicant are included in a locally developed, coordinated public transit-human services transportation plan;
- (b) The plan described in clause (a) was developed and approved through a process that included participation by seniors, individuals with disabilities, representatives of public, private, and nonprofit transportation and human services providers, and other members of the public;
- (c) To the maximum extent feasible, the services funded under 49 U.S.C. § 5310 will be coordinated with transportation services assisted by other Federal departments and agencies, including any transportation activities carried out by a recipient of a grant from the Department of Health and Human Services; and
- (d) If the applicant will allocate funds received under 49 U.S.C. § 5310 to subrecipients, it will do so on a fair and equitable basis.

CATEGORY 13. STATE OF GOOD REPAIR GRANTS.

If the applicant will apply for an award under FTA's State of Good Repair Grants Program (49 U.S.C. § 5337), it must make the following certification. Because FTA generally does not review the transit asset management plans of public transportation providers, the asset management certification is necessary to enforce the provisions of 49 U.S.C. § 5337(a)(4). The certification with regard to acquiring restricted rail rolling stock is required by 49 U.S.C. § 5323(u)(4). Note that this certification is not limited to the use of Federal funds.

The applicant certifies that the projects it will carry out using assistance authorized by the State of Good Repair Grants Program, 49 U.S.C. § 5337, are aligned with the applicant's most recent transit asset management plan and are identified in the investment and prioritization section of such plan, consistent with the requirements of 49 CFR Part 625.

If the applicant operates a rail fixed guideway service, the applicant certifies that, in the fiscal year for which an award is available to the applicant under the State of Good Repair Grants Program, 49 U.S.C. § 5337, the applicant will not award any contract or subcontract for the procurement of rail rolling stock for use in public transportation with a rail rolling stock manufacturer described in 49 U.S.C. § 5323(u)(1).

CATEGORY 14. INFRASTRUCTURE FINANCE PROGRAMS.

If the applicant will apply for an award for a project that will include assistance under the Transportation Infrastructure Finance and Innovation Act ("TIFIA") Program (23 U.S.C. §§ 601–609) or the State Infrastructure Banks ("SIB") Program (23 U.S.C. § 610), it must make the certifications in Category 8 for the Urbanized Area Formula Grants Program, Category 10 for the Fixed Guideway Capital Investment Grants program, and Category 13 for the State of Good Repair Grants program. These certifications are required by 49 U.S.C. § 5323(o).

Making this certification will incorporate the certifications in Categories 8, 10, and 13 by reference.

CATEGORY 15. ALCOHOL AND CONTROLLED SUBSTANCES TESTING.

If the applicant will apply for an award under FTA's Urbanized Area Formula Grants Program (49 U.S.C. § 5307), Fixed Guideway Capital Investment Program (49 U.S.C. § 5309), Formula Grants for Rural Areas Program (49 U.S.C. § 5311), or Grants for Buses and Bus Facilities Program (49 U.S.C. § 5339) programs, the applicant must make the following certification. The applicant must make this certification on its own behalf and on behalf of its subrecipients and contractors. This certification is required by 49 CFR § 655.83.

The applicant certifies that it, its subrecipients, and its contractors are compliant with FTA's regulation for the Prevention of Alcohol Misuse and Prohibited Drug Use in Transit Operations, 49 CFR Part 655.

CATEGORY 16. RAIL SAFETY TRAINING AND OVERSIGHT.

If the applicant is a State with at least one rail fixed guideway system, or is a State Safety Oversight Agency, or operates a rail fixed guideway system, it must make the following certification. The elements of this certification are required by 49 CFR §§ 672.31 and 674.39.

The applicant certifies that the rail fixed guideway public transportation system and the State Safety Oversight Agency for the State are:

- (a) Compliant with the requirements of 49 CFR Part 672, "Public Transportation Safety Certification Training Program"; and
- (b) Compliant with the requirements of 49 CFR Part 674, "Sate Safety Oversight".

16

CATEGORY 17. DEMAND RESPONSIVE SERVICE.

If the applicant operates demand responsive service and will apply for an award to purchase a non-rail vehicle that is not accessible within the meaning of 49 CFR Part 37, it must make the following certification. This certification is required by 49 CFR § 37.77.

The applicant certifies that the service it provides to individuals with disabilities is equivalent to that provided to other persons. A demand responsive system, when viewed in its entirety, is deemed to provide equivalent service if the service available to individuals with disabilities, including individuals who use wheelchairs, is provided in the most integrated setting appropriate to the needs of the individual and is equivalent to the service provided other individuals with respect to the following service characteristics:

- (a) Response time;
- (b) Fares;
- (c) Geographic area of service;
- (d) Hours and days of service;
- (e) Restrictions or priorities based on trip purpose;
- (f) Availability of information and reservation capability; and
- (g) Any constraints on capacity or service availability.

CATEGORY 18. INTEREST AND FINANCING COSTS.

If the applicant will pay for interest or other financing costs of a project using assistance awarded under the Urbanized Area Formula Grants Program (49 U.S.C. § 5307), the Fixed Guideway Capital Investment Grants Program (49 U.S.C. § 5309), or any program that must comply with the requirements of 49 U.S.C. § 5307, including the Formula Grants for the Enhanced Mobility of Seniors Program (49 U.S.C. § 5310), "flex funds" from infrastructure programs administered by the Federal Highways Administration (see 49 U.S.C. § 5334(i)), or awards to urbanized areas under the Grants for Buses and Bus Facilities Program (49 U.S.C. § 5339), the applicant must make the following certification. This certification is required by 49 U.S.C. §§ 5307(e)(3) and 5309(k)(2)(D).

The applicant certifies that:

- (a) Its application includes the cost of interest earned and payable on bonds issued by the applicant only to the extent proceeds of the bonds were or will be expended in carrying out the project identified in its application; and
- (b) The applicant has shown or will show reasonable diligence in seeking the most favorable financing terms available to the project at the time of borrowing.

CATEGORY 19. CYBERSECURITY CERTIFICATION FOR RAIL ROLLING STOCK AND OPERATIONS.

If the applicant operates a rail fixed guideway public transportation system, it must make this certification. This certification is required by 49 U.S.C. § 5323(v). For information about standards or practices that may apply to a rail fixed guideway public transportation system, visit https://www.nist.gov/cyberframework and https://www.nist.gov/cyberframework and https://www.cisa.gov/.

The applicant certifies that it has established a process to develop, maintain, and execute a written plan for identifying and reducing cybersecurity risks that complies with the requirements of 49 U.S.C. § 5323(v)(2).

CATEGORY 20. PUBLIC TRANSPORTATION ON INDIAN RESERVATIONS FORMULA AND DISCRETIONARY PROGRAM (TRIBAL TRANSIT PROGRAMS).

Before FTA may provide Federal assistance for an Award financed under either the Public Transportation on Indian Reservations Formula or Discretionary Program authorized under 49 U.S.C. § 5311(c)(1), as amended by the FAST Act, (Tribal Transit Programs), the applicant must select the Certifications in Category 21, except as FTA determines otherwise in writing. Tribal Transit Program applicants may certify to this Category and Category 1 (Certifications and Assurances Required of Every Applicant) and need not make any other certification, to meet Tribal Transit Program certification requirements. If an applicant will apply for any program in addition to the Tribal Transit Program, additional certifications may be required.

FTA has established terms and conditions for Tribal Transit Program grants financed with Federal assistance appropriated or made available under 49 U.S.C. § 5311(c)(1). The applicant certifies that:

- (a) It has or will have the legal, financial, and technical capacity to carry out its Award, including the safety and security aspects of that Award.
- (b) It has or will have satisfactory continuing control over the use of its equipment and facilities acquired or improved under its Award.
- (c) It will maintain its equipment and facilities acquired or improved under its Award, in accordance with its transit asset management plan and consistent with FTA regulations, "Transit Asset Management," 49 CFR Part 625. Its Award will achieve maximum feasible coordination with transportation service financed by other federal sources.
- (d) With respect to its procurement system:
 - (1) It will have a procurement system that complies with U.S. DOT regulations, "Uniform Administrative Requirements, Cost Principles, and Audit Requirements for Federal Awards," 2 CFR Part 1201, which incorporates by reference U.S. OMB regulatory guidance, "Uniform Administrative Requirements, Cost

18

- Principles, and Audit Requirements for Federal Awards," 2 CFR Part 200, for Awards made on or after December 26, 2014,
- (2) It will have a procurement system that complies with U.S. DOT regulations, "Uniform Administrative Requirements for Grants and Cooperative Agreements to State and Local Governments," 49 CFR Part 18, specifically former 49 CFR § 18.36, for Awards made before December 26, 2014, or
- (3) It will inform FTA promptly if its procurement system does not comply with either of those U.S. DOT regulations.
- (e) It will comply with the Certifications, Assurances, and Agreements in:
 - (1) Category 05.1 and 05.2 (Charter Service Agreement and School Bus Agreement),
 - (2) Category 06 (Transit Asset Management Plan),
 - (3) Category 07.1 and 07.2 (Rolling Stock Buy America Reviews and Bus Testing),
 - (4) Category 09 (Formula Grants for Rural Areas),
 - (5) Category 15 (Alcohol and Controlled Substances Testing), and
 - (6) Category 17 (Demand Responsive Service).

CATEGORY 21. EMERGENCY RELIEF PROGRAM.

An applicant to the Public Transportation Emergency Relief Program, 49 U.S.C. § 5324, must make the following certification. The certification is required by 49 U.S.C. § 5324(f) and must be made before the applicant can receive a grant under the Emergency Relief program.

The applicant certifies that the applicant has insurance required under State law for all structures related to the emergency relief program grant application.

FEDERAL FISCAL YEAR 2024 CERTIFICATIONS AND ASSURANCES FOR FTA ASSISTANCE PROGRAMS

(Signature pages alternate to providing Certifications and Assurances in TrAMS.)

Name of Applicant: Southern California Association of Governments

The Applicant certifies to the applicable provisions of all categories: (check here) X .

Or,

The Applicant certifies to the applicable provisions of the categories it has selected:

Category		Certification
01	Certifications and Assurances Required of Every Applicant	
02	Public Transportation Agency Safety Plans	
03	Tax Liability and Felony Convictions	
04	Lobbying	
05	Private Sector Protections	
06	Transit Asset Management Plan	
07	Rolling Stock Buy America Reviews and Bus Testing	
08	Urbanized Area Formula Grants Program	
09	Formula Grants for Rural Areas	
10	Fixed Guideway Capital Investment Grants and the Expedited Project Delivery for Capital Investment Grants Pilot Program	
11	Grants for Buses and Bus Facilities and Low or No Emission Vehicle Deployment Grant Programs	

CERTIFICATIONS AND ASSURANCES SIGNATURE PAGE

AFFIRMATION OF APPLICANT

Southern California Association of Governments

Name of the Applicant:

Emergency Relief Program

21

BY SIGNING BELOW, on behalf of the Applicant, I declare that it has duly authorized me to make these Certifications and Assurances and bind its compliance. Thus, it agrees to comply with all federal laws, regulations, and requirements, follow applicable federal guidance, and comply with the Certifications and Assurances as indicated on the foregoing page applicable to each application its Authorized Representative makes to the Federal Transit Administration (FTA) in the federal fiscal year, irrespective of whether the individual that acted on his or her Applicant's behalf continues to represent it.

The Certifications and Assurances the Applicant selects apply to each Award for which it now seeks, or may later seek federal assistance to be awarded by FTA during the federal fiscal year.

The Applicant affirms the truthfulness and accuracy of the Certifications and Assurances it has selected in the statements submitted with this document and any other submission made to FTA, and acknowledges that the Program Fraud Civil Remedies Act of 1986, 31 U.S.C. § 3801 et seq., and implementing U.S. DOT regulations, "Program Fraud Civil Remedies," 49 CFR part 31, apply to any certification, assurance or submission made to FTA. The criminal provisions of 18 U.S.C. § 1001 apply to any certification, assurance, or submission made in connection with a federal public transportation program authorized by 49 U.S.C. chapter 53 or any other statute

In signing this document, I declare under penalties of perjury that the foregoing Certifications and Assurances, and any other statements made by me on behalf of the Applicant are true and accurate.

Cindy Giraldo Digitally signed by Cindy Giraldo DN: cn=Cindy Giraldo, c=SCAG, ou=SCAG, email=giraldo@scagov, c=US Date: 2024.03.25 10:58:55 -07'00'	March 25, 2024 Date:		
Name Cindy Giraldo	_ Authorized Representative of Applicant		
AFFIRMATION OF APPLICANT'S ATTORNEY			
For (Name of Applicant): Southern California Association	of Governments		
As the undersigned Attorney for the above-named Applicant, I hereby affirm to the Applicant that it has authority under state, local, or tribal government law, as applicable, to make and comply with the Certifications and Assurances as indicated on the foregoing pages. I further affirm that, in my opinion, the Certifications and Assurances have been legally made and constitute legal and binding obligations on it.			
I further affirm that, to the best of my knowledge, there is no legislation or litigation pending or imminent that might adversely affect the validity of these Certifications and Assurances, or of the performance of its FTA assisted Award.			
Signature Digitally signed by Jeffery Elder DN: cn=Jeffery Elder, o=SCAG, ou=Legal Services, email=elder@scag.ca.gov, c=US Date: 2024.03.28 14:28:34 -07'00'	March 28, 2024		
Jeffery Elder, Esq.	_ Attorney for Applicant		

Each Applicant for federal assistance to be awarded by FTA must provide an Affirmation of Applicant's Attorney pertaining to the Applicant's legal capacity. The Applicant may enter its electronic signature in lieu of the Attorney's signature within TrAMS, provided the Applicant has on file and uploaded to TrAMS this hard-copy Affirmation, signed by the attorney and dated this federal fiscal year.

Fiscal Year 2024/2025 California Department of Transportation Debarment and Suspension Certification

As required by U.S. DOT regulations on governmentwide Debarment and Suspension (Nonprocurement), 49 CFR 29.100:

- 1) The Applicant certifies, to the best of its knowledge and belief, that it and its contractors, subcontractors and subrecipients:
 - a) Are not presently debarred, suspended, proposed for debarment, declared ineligible, or voluntarily excluded from covered transactions by any Federal department or agency;
 - b) Have not, within the three (3) year period preceding this certification, been convicted of or had a civil judgment rendered against them for commission of fraud or a criminal offense in connection with obtaining, attempting to obtain, or performing a public (Federal, state, or local) transaction or contract under a public transaction, violation of Federal or state antitrust statutes, or commission of embezzlement, theft, forgery, bribery, falsification or destruction of records, making false statements, or receiving stolen property;
 - c) Are not presently indicted for or otherwise criminally or civilly charged by a governmental entity (Federal, state, or local) with commission of any of the offenses listed in subparagraph (1)(b) of this certification; and
 - d) Have not, within the three (3) year period preceding this certification, had one or more public transactions (Federal, state, and local) terminated for cause or default.
- 2) The Applicant also certifies that, if Applicant later becomes aware of any information contradicting the statements of paragraph (1) above, it will promptly provide that information to the State.
- 3) If the Applicant is unable to certify to all statements in paragraphs (1) and (2) of this certification, through those means available to Applicant, including the General Services Administration's *Excluded Parties List System (EPLS)*, Applicant shall indicate so in its applications, or in the transmittal letter or message accompanying its annual certifications and assurances, and will provide a written explanation to the State.

CALIFORNIA DEPARTMENT OF TRANSPORTATION DEBARMENT AND SUSPENSION CERTIFICATION FISCAL YEAR 2024/2025

SIGNATURE PAGE

In signing this do	cument, I declare u	nder penalties	of perjury that	the foregoing	certifications	and
assurances, and ar	ny other statements	made by me or	n behalf of the	Applicant are	true and corre	ect.

Signature Cindy Giraldo Ditario Cindo Cind

As the undersigned Attorney for the above named Applicant, I hereby affirm to the Applicant that it has the authority under state and local law to make and comply with the certifications and assurances as indicated on the foregoing pages. I further affirm that, in my opinion, these certifications and assurances have been legally made and constitute legal and binding obligations of the Applicant.

I further affirm to the Applicant that, to the best of my knowledge, there is no legislation or litigation pending or imminent that might adversely affect the validity of these certifications and assurances or of the performance of the described project.

AFFIRMATION OF APPLICANT'S ATTORNEY

For Southern California Association of Governments	(Name of Applicant)
Signature Jeffery Elder Diplaty signed by Jeffery Eigen Open Signature Diplaty Services, online 2004, 001-14, 1972 Signature Diplaty Services, online 2004, 002-14, 1972 Signature Diplaty Services, online 2004,	Date March 28, 2024
Printed Name of Applicant's Attorney Jeffery Eld	er, Esq.

FY 2024/2025 FHWA and FTA Metropolitan Transportation Planning Process Self-Certification

In accordance with 23 CFR part 450, the California Department of Transportation and Southern California Association of Governments ____, the designated Metropolitan Planning Organization for the ______ counties of Imperial, Los Angeles, Orange, Riverside, San Bernardino, and Ventura ____ urbanized area(s), herby certify that the transportation planning process is being carried out in accordance with all applicable requirements including:

- 1) 23 U.S.C. 134, 49 U.S.C. 5303, and subpart C of 23 CFR part 450;
- 2) In nonattainment and maintenance areas, sections 174 and 176(c) and (d) of the Clean Air Act, as amended (42 U.S.C. 7504, 7506(c) and (d)) and 40 CFR part 93;
- 3) Title VI of the Civil Rights Act of 1964, as amended (42 U.S.C. 2000d-1) and 49 CFR part 21;
- 4) 49 U.S.C. 5332, prohibiting discrimination on the basis of race, color, creed, national origin, sex, or age in employment or business opportunity;
- 5) Section 1101(b) of the FAST Act (Pub. L. 114-94) and 49 CFR part 26 regarding the involvement of disadvantaged business enterprises in USDOT funded projects;
- 6) 23 CFR part 230, regarding the implementation of an equal employment opportunity program on Federal and Federal-aid highway construction contracts;
- 7) The provisions of the Americans with Disabilities Act of 1990 (42 U.S.C. 12101 et seq.) and 49 CFR parts 27, 37, and 38;
- 8) The Older Americans Act, as amended (42 U.S.C. 6101), prohibiting discrimination on the basis of age in programs or activities receiving Federal financial assistance;
- 9) Section 324 of title 23 U.S.C. regarding the prohibition of discrimination based on gender; and
- 10) Section 504 of the Rehabilitation Act of 1973 (29 U.S.C. 794) and 49 CFR part 27 regarding discrimination against individuals with disabilities.

Cindy Giraldo	Digitally signed by Cindy Giraldo Ott: cn+Cindy Giraldo, c+9CAG, cu+8CAG, email+giraldo@scag, ca.gov, c+US Diale: 2024.03.25 10:59:35-07007			
MPO Authorizing Signature Chief Financial Officer		Caltrans District Approval Signature		
Title		Title		
3/25/24				
Date		Date		

Disclosure of Lobbying Activities

Complete this form to disclose lobbying activities pursuant to 31 U.S.C. 1352


(See reverse for public burden disclosure)

1. Type of Federal Action: a. contract b. grant c. cooperative agreement d. loan e. loan guarantee f. loan insurance	2. Status of Federal Action: a. bid/offer/application b. initial award c. post-award		3. Report Type: a. initial filing a. b. material change For material change only: Year quarter Date of last report	
4. Name and Address of Reporting F Prime x Subawardee Tier, if Souther California Association of Gove 900 Wilshire Blvd., 17th Floor Los Angeles, CA 90017	Known:	 If Reporting Entity in No. 4 is Subawardee, Enter Name and Address of Prime: CA Department of Transportation 1120 N St. Sacramento, CA 95814 		
Congressional District, if known: 6. Federal Department/Agency: Federal Highway Administration Federal Transit Administration 8. Federal Action Number, if known:		Congressional District, if known: 7. Federal Program Name/Description: FHWA Metropolitan Planning (PL) 20.205 FHWA Metropolitan Planning Section 5303 20.505 FTA State Planning and Research Section 5304 20.505 CFDA Number, if applicable: 9. Award Amount, if known: \$ \$		
N/A 10. a. Name and Address of Lobbying (if individual, last name, first name) Holland & Knight, LLP 800 17th Street N.W. Suite 1100 Washington, District of Columbia 20006	ne, MI):	b. Individuals I different from No (last name, fir Ms. Leslie Po Senior Policy	rst name, MI): llner,	
11. Information requested through this form is authorized by title 31 U.S.C. section 1352. This disclosure of lobbying activities is a material representation of fact upon which reliance was placed by the tier above when this transaction was made or entered into. This disclosure is required pursuant to 31 U.S.C. 1352. This information will be reported to the Congress semi-annually and will be available for public inspection. Any person who fails to file the required disclosure shall be subject to a civil penalty of not less than \$10,000 and not more than \$100,000 for each such failure.		Signature: Kome Ajise Print Name: Kome Ajise Title: Executive Director Telephone No.: (213) 236-1835 Date: 03/27/20		
Federal Use Only		Authorized for L Standard Form -	ocal Reproduction LLL (Rev. 7-97)	






Final OVERALL WORK PROGRAM Fiscal Year 2024-25







Final OVERALL WORK PROGRAM Fiscal Year 2024-25



Glossary

Activity Based Model (ABM)

Assembly Bill 101

(AB 101)

ABM is a newly developed travel demand model by SCAG. The model is to analyze traffic patterns by land use strategies and transportation investment for SCAG's main plans and projects,

including Connect SoCal.

ACP Affordable Connectivity Program

AQMP

Air Quality Management Plan – regional plan for air quality improvement in compliance with federal and State requirements.

ARB Air Resource Board

A legislation passed in 2019 that makes several changes to housing-related provisions of State law and establishes several housing-related grant programs administered by the State. Grant programs established by AB 101 include the Regional Early Action Planning (REAP) grant available to councils of governments such as SCAG and the Local Early Action Planning (LEAP) grant available to local

jurisdictions.

ATAC Aviation Technical Advisory Committee

ATDB Active Transportation Database

ATP Active Transportation Program

AVO

Average Vehicle Occupancy – calculated by dividing the total number of travelers by the total number of vehicles.

1

Clean Air Act (CAA) – 1970 federal act that authorized EPA to establish air quality standards to limit levels of pollutants in the air. EPA has promulgated such standards (or NAAQS) for six criteria pollutants: sulfur dioxide (SO2), nitrogen dioxide (NO2), carbon monoxide (CO), ozone, lead, and particulate matter (PM10). All CAA areas of the United States must maintain ambient levels of these pollutants below the ceilings established by the NAAQS; any area that does not meet these standards is a "nonattainment" area. States must develop SIPs to explain how they will comply with the CAA. The act was amended in 1977 and again in 1990. HCD is the State agency responsible for Statewide housing California programs and policies. They are involved with SCAG's RHNA process **Department of** and review housing elements of jurisdictions. HCD oversees the **Housing and** Regional Early Action Planning (REAP) and LEAP grants and other Community housing-related funds statewide. **Development (HCD)** California Department of Transportation – State agency responsible **Caltrans** for the design, construction, maintenance, and operation of the California State Highway System, as well as that portion of the Interstate Highway System within the State's boundaries. California Air Resources Board – State agency responsible for attaining and maintaining healthy air quality through setting and **CARB** enforcing emissions standards, conducting research, monitoring air quality, providing education and outreach, and overseeing/assisting local air quality districts. **CBO** Community Based Organization **CEHD** Community, Economic, and Human Development Committee California Environmental Quality Act – State law providing certain **CEQA** environmental protections that apply to all transportation projects funded with State funds. C.F.R. Code of Federal Regulations Congestion Mitigation and Air Quality Program – federal program initiated by ISTEA to provide funding for surface transportation and **CMAQ** other related projects that contribute to air quality improvements and reduce congestion.

CMP Congestion Management Process Council of Governments – under State law, a single or multi-county COG council created by a Joint Powers agreement. User fee imposed on vehicles during peak demand periods on **Congestion pricing** congested roadways. The 2024-2050 Regional Transportation Plan/Sustainable Communities Strategy is a long-range visioning plan that balances future mobility and housing needs with economic, environmental, and public health goals. Connect SoCal embodies a collective vision Connect SoCal for the region's future and is developed with input from local governments, county transportation commissions (CTCs), tribal governments, non-profit organizations, businesses, and local stakeholders within the counties of Imperial, Los Angeles, Orange, Riverside, San Bernardino, and Ventura. In planning, a broad geographical band that follows a general Corridor directional flow or connects major sources of trips. It may contain several streets and highways, and transit lines and routes. **CPUC** California Public Utilities Commission The Infrastructure Investment and Jobs Act created the Carbon Reduction Program (CRP) to provide federal funding to projects that decrease transportation emissions, defined as the carbon dioxide **CRP** (CO2) emissions that result from on-road, highway sources. California receives annual apportionments of CRP over five years. California Transportation Commission – a nine-member board appointed by the governor to oversee and administer State and CTC

delivery.

federal transportation funds and provides oversight on project

Curb Space Management Study (CSMS) The primary purpose of the Curb Space Management Study (CSMS), is to take a comprehensive and multimodal review of some of the most congested and complicated curb space locations within the six-county SCAG region

DOE

United States Department of Energy

EAC

Executive and Administration Committee

EEC

Energy and Environment Committee

EIR

Environmental Impact Report – an informational document, required under CEQA, which will inform public agency decision-makers and the public generally of the significant environmental effects of a project, possible ways to minimize significant effects, and reasonable alternatives to the project.

EJ

Environmental Justice

EMFAC

Emission Factor – model that estimates on-road motor vehicle emission rates for current year as well as back-casted and forecasted inventories.

Enhanced
Infrastructure
Financing District
(EIFD)

A legally constituted governmental entity separate and distinct from the city or county that established it for the sole purpose of financing public facilities or other projects as authorized.

ESRI

Esri is an international supplier of Geographic Information System software, web GIS and geodatabase management applications. The company is headquartered in Redlands, California.

EV Electric Vehicle

EVCSS Electric Vehicle Charging Station Study

EWG Equity Working Group

GNP

Federal Aviation Administration – federal agency responsible for issuing and enforcing safety regulations and minimum standards, **FAA** managing air space and air traffic, and building and maintaining air navigation facilities. Federal Highway Administration – federal agency responsible for administering the Federal-Aid Highway Program, which provides **FHWA** federal financial assistance to the states to construct and improve the National Highway System, urban and rural roads, and bridges. Federal Transit Administration – the federal agency responsible for administering federal transit funds and assisting in the planning and **FTA** establishment of area wide urban mass transportation systems. As opposed to FHWA funding, most FTA funds are allocated directly to local agencies, rather than Caltrans. Federal Transportation Improvement Program – a six-year list of all **FTIP** transportation projects proposed for federal transportation funding within the planning area of an MPO. Fiscal Year – period beginning July 1 and ending the following June FY 30. GA **General Assembly** Greenhouse Gas – Gases that trap heat in the atmosphere, causing **GHG** climate change. Enterprise Geographic Information System – powerful mapping software that links information about where things are with information about what things are like. GIS allows users to examine **GIS / EGIS** relationships between features distributed unevenly over space,

seeking patterns that may not be apparent without using advanced

and services produced in any specified country in a given year. GNP

Gross National Product – an estimate of the total value of goods

can be measured as a total amount or an amount per capita.

techniques of query, selection, analysis, and display.

5

Grade crossing

A crossing or intersection of highways, railroad tracks, other guideways, or pedestrian walks, or combinations of these at the same level or grade.

Greenhouse Gas Reduction Fund (GGRF)

HDT

The GGRF receives Cap-and-Trade auction proceeds and defines how the auction proceeds are administered. The Legislature appropriates money from the GGRF to agencies to administer California Climate Investments programs that facilitate greenhouse gas (GHG) emission reductions and provide additional economic, environmental, and public health benefits.

GRI Green Region Initiative

GRRA Green Region Resource Areas

Heavy Duty Truck – truck with a gross vehicle weight of 8,500

pounds or more.

HIN High Injury Network

HQTA High Quality Transit Areas

ICTC Imperial County Transportation commission

IERS Inclusive Economic Recovery Strategy

Inter-Governmental Review – review of regionally significant local plans, projects, and programs for consistency with SCAG's adopted

regional plans. SCAG is the authorized regional agency for IGR.

IHL Institutes for Higher Learning

Infrastructure

The basic facilities, equipment, services, and installations needed for

the growth and functioning of a community.

Integrated Climate Adaptation and F

A program established by the Governor's Office of Planning and Research pursuant to Senate Bill 246 (Wieckowski) designed to

Resilience Program (ICARP)

develop a cohesive and coordinated response to the impacts of climate change, and to develop holistic strategies to coordinate climate activities at the state, regional and local levels, while advancing social equity.

IT

Information Technologies – support or management of computer-based information systems

ITS

Intelligent Transportation Systems – systems that use modern detection, communications, and computing technology to collect data on system operations and performance, communicate that information to system managers and users, and use that information to manage and adjust the transportation system to respond to changing operating conditions, congestion, or accidents. ITS technology can be applied to arterials, freeways, transit, trucks, and private vehicles. ITS include Advanced Traveler Information Systems (ATIS), Advanced Public Transit Systems (APTS), Advanced Traffic Management Systems (ATMS), Advanced Vehicle Control Systems (AVCS) and Commercial Vehicle Operations (CVO).

JPA

Joint Powers Authority – two or more agencies that enter into a cooperative agreement to jointly wield powers that are common to them. JPAs are a vehicle for the cooperative use of existing governmental powers to finance and provide infrastructure and/or services in a cost-efficient manner.

LACMTA

Los Angeles County Metropolitan Transportation Authority, more commonly referred to as the MTA or Metro – agency responsible for planning and funding countywide transportation improvements, administering the county's transportation sales tax revenues, and operating bus and rail transit service.

LATA

The Local Agency Technical Assistance grants support tribes and local agencies in their efforts to expand broadband service to unserved and underserved Californians.

Last Mile Freight Program (LMFP)

SCAG has partnered with the Mobile Source Air Pollution Reduction Review Committee (MSRC) to establish the Last Mile Freight Program (LMFP). Key goals include achieving immediate greenhouse gas emission and criteria air pollutant (NOx and PM2.5) reductions, informing the future of ZE/NZE scalability for the SCAG region, and providing insights on cutting edge ZE/NZE technology return-on-investment (ROI) and performance through vehicle/equipment and infrastructure operations, maintenance, and reliability.

LCMC

Legislative/Communications and Membership Committee

LDX

Local Data Exchange

LIST

Local Information Services Team

Los Angeles-San Diego-San Luis Obispo (LOSSAN) Rail Corridor A 351-mile LOSSAN Rail Corridor between San Luis Obispo and San Diego which carries Amtrak Pacific Surfliner, Metrolink commuter rail, and freight service. The Pacific Surfliner service is managed by the LOSSAN Rail Corridor Agency, which is a joint powers authority (JPA) governed by a board of directors and member agencies including county transportation commissions, Amtrak and the Southern California Association of Governments.

LOSSAN

Los Angeles-San Diego Rail Corridor Agency – a Joint Powers Authority operating in Los Angeles, Orange, and San Diego counties, created to improve the rail system between San Diego and Los Angeles.

Metrolink

Regional commuter rail system connecting Los Angeles, Orange, Riverside, San Bernardino, and Ventura Counties and operated by SCRRA.

Mode

A particular form of travel (e.g., walking, traveling by automobile, traveling by bus, or traveling by train).

OCTA

OWP

MOU Memorandum of Understanding

Metropolitan Planning Organization – A federally required planning **MPO**

body responsible for transportation planning and project selection

in a region.

MSRC Mobile Source Air Pollution Reduction Review Committee

MTA Metropolitan Transportation Authority – see LACMTA

Metropolitan Transportation System – regional network of roadways **MTS**

and transit corridors.

A mixture of the several modes of transportation, such as transit, Multi-modal

highways, non-motorized, etc.

National Aviation Systems Plan - the master planning document **NASP**

containing the strategic direction of a State for the management of

aviation safety for a set period.

Orange County Transportation Authority – agency responsible for

planning and funding countywide transportation improvements, administering the county's transportation sales tax revenues, and

operating bus transit service.

OTS Office of Traffic Safety

Overall Work Program – SCAG develops an OWP annually,

describing proposed transportation planning activities for the

upcoming fiscal year, including those required by federal and State

law.

PATH Programs to Accelerate Transformative Housing

PEIR Program Environmental Impact Report

PMP Project Management Plan

Particulate Matter – a mixture of solid particles and liquid droplets found in the air, 10 micrometers or less in size (a micrometer is onemillionth of a meter). These coarse particles are generally emitted **PM10** from sources such as vehicles traveling on unpaved roads, materials handling, and crushing and grinding operations, as well as windblown dust Particulate Matter – a mixture of solid particles and liquid droplets found in the air, 2.5 micrometers or less in size (a micrometer is one-PM2.5 millionth of a meter). These fine particles result from fuel combustion from motor vehicles, power generation, and industrial facilities, as well as from residential fireplaces and wood stoves. Public Private Partnership – public agencies partner with private **PPP** companies to finance and work on public infrastructure projects. **Priority Growth Area** Designated areas prioritized for new development in Connect SoCal (PGA) based on established criteria (e.g., infrastructure, location, market). RC Regional Council Riverside County Transportation Commission – agency responsible **RCTC** for planning and funding countywide transportation improvements and administering the county's transportation sales tax revenues. **RDIR** Regional Data and Information Repository **RDP** Regional Data Platform Regional Early Action Planning Grant Program – provides one-time grant funding to regional governments and regional entities for **REAP** planning activities that will accelerate housing production and facilitate compliance in implementing the sixth cycle of the RHNA. REAP 2.0 builds on the success of REAP 1.0, but expands the program **REAP 2.0** focus by integrating housing and climate goals, and allowing for broader planning and implementation investments, including

infrastructural investments that support future housing development.

REMI Regional Economic Model, Incorporated

> Regional Housing Needs Assessment – quantifies the need for housing within each jurisdiction of the SCAG Region based on population growth projections. Communities then address this need through the process of completing the housing elements of their general plans.

RPI Regional Pilot Initiatives

> Regional Transportation Improvement Program – refers to the share of capital outlay improvement funds controlled by regional agencies (75 percent of STIP funds). (Note: The FTIP is locally referred to as the RTIP.)

Regional Transportation Monitoring Information System – internetbased transportation monitoring system. The RTMS will be the source for real-time and historical transportation data collected from local, regional, and private data sources.

Regional Transportation Plan (RTP) – federally required 20-year plan prepared by metropolitan planning organizations and updated every three years. Includes projections of population growth and travel demand, along with a specific list of proposed projects to be funded.

Regional Transportation Planning Agency – planning body responsible for transportation planning and project selection in a region.

Regional Transit Technical Advisory Committee

RHNA

RTIP

RTMS / RTMIS

RTP

RTPA

RTTAC

SCP

Sustainable Communities Program – A SCAG's proven, recognized, and effective framework for deploying essential planning resources throughout the SCAG region.

Senate Bill 375 (SB 375)

Established to implement the state's greenhouse gas (GHG) emission-reduction goals, as set forth by AB 32, in the sector of cars and light trucks. This mandate requires the California Air Resources Board to determine per capita GHG emission-reduction targets for each metropolitan planning organization (MPO) in the state at two points in the future—2020 and 2035. In turn, each MPO must prepare a Sustainable Communities Strategy (SCS) that demonstrates how the region will meet its GHG reduction target through integrated land use, housing, and transportation planning.

SALC

The SALC (Sustainable Agricultural Lands Conservation) Program supports agricultural land conservation, economic growth, and sustainable development by providing grants for land use grants, agricultural conservation acquisition grants, and capacity and project development grants.

SANDAG

San Diego Association of Governments

SB

Senate Bill

SB1

Senate Bill 1 (SB1) – The Road Repair and Accountability Act of 2017, was signed into law on April 28, 2017. This legislative package invests \$54 billion over the next decade to fix roads, freeways and bridges in communities across California and puts more dollars toward transit and safety. These funds will be split equally between state and local investments.

SBCTA

San Bernardino County Transportation Authority –SBCTA is the council of governments and transportation planning agency for San Bernardino County. SBCTA is responsible for cooperative regional planning and developing an efficient multi-modal transportation system countywide.

SCAQMD

SCRRA

SHA

SCAG

Southern California Association of Governments – the metropolitan planning organization (MPO) for six counties including Los Angeles,

Orange, San Bernardino, Riverside, Ventura, and Imperial.

South Coast Air Quality Management District – the air pollution control agency for Orange County and major portions of Los

Angeles, San Bernardino, and Riverside Counties in Southern

California.

SCMI Smart Cities and Mobility Innovations

> Southern California Regional Rail Authority – formed in August 1991, the SCRRA plans, designs, constructs and administers the

operation of regional passenger rail lines (Metrolink) serving the

counties of Los Angeles, Orange, Riverside, San Bernardino, and

Ventura.

SCS Sustainable Communities Strategies

Socioeconomic Data – population, employment, and housing **SED**

forecast.

State Highway Account – the major State transportation account for

highway purposes. Revenues include the State excise taxes on

gasoline and diesel fuel and truck weight fees.

SHSP Strategic Highway Safety Plan

State Implementation Plan - State air quality plan to ensure compliance with State and federal air quality standards. To be SIP

eligible for federal funding, projects must demonstrate conformity

with the SIP.

A \$10 billion package of capital improvements that will expand the capacity of the Metrolink system to provide more regular and Southern California frequent service. Includes additional track capacity, new and improved signaling systems, upgraded and enlarged maintenance facilities, grade crossing treatments and separations, fencing and

safety features, and state-of-good-repair asset rehabilitation.

Optimized Rail Expansion (SCORE) **STIP**

STP

Southern California Regional **Information System** (SCRIS)

The Southern California Regional Information System (SCRIS) is a tool of the Regional Data Platform that orchestrates prominent SCAG geospatial data layers which local jurisdictions will be able to access.

SOW Scope of Work

SPM Scenario Planning Model

Safe Routes to Schools **SRTS**

The Safe Streets and Roads for All (SS4A) program funds regional, SS4A

local, and Tribal initiatives through grants to prevent roadway

deaths and serious injuries.

STBG Surface Transportation Block Grant

> State Transportation Improvement Program – a four-year capital outlay plan that includes the cost and schedule estimates for all transportation projects funded with any amount of State funds. The STIP is approved and adopted by the CTC and is the combined

result of the ITIP and the RTIP.

Surface Transportation Program – provides flexible funding that may be used by states and localities for projects on any federal-aid

highway, bridge projects on any public road, transit capital projects, and intracity and intercity bus terminals and facilities. A portion of

funds reserved for rural areas may be spent on rural minor

collectors.

TAC **Technical Advisory Committee**

Traffic Analysis Zone – zone system used in travel demand TAZ

forecasting.

TC **Transportation Committee**

TCA Transportation Corridor Agencies

Transportation Control Measure – a project or program that is **TCM**

designed to reduce emissions or concentrations of air pollutants

from transportation sources. TCMs are referenced in the State Implementation Plan (SIP) for the applicable air basin and have priority for programming and implementation ahead of non-TCMs.

TCWG Transportation Conformity Working Group

Transit-dependent

Transit Priority Area

(TPA)

more efficient use of transportation resources, such as ridesharing, telecommuting, park and ride programs, pedestrian improvements,

promotes pedestrian-friendly environments and supports transit use

condition of transit assets to achieve or maintain transit networks in

Individual(s) dependent on public transit to meet private mobility needs (e.g., unable to drive, not a car owner, not licensed to drive, etc.).


An area within half a mile of major transit stop that is existing or planned.

Transportation Development Act – State law enacted in 1971 that provided a 0.25 percent sales tax on all retail sales in each county **TDA** for transit, bicycle, and pedestrian purposes. In non-urban areas, funds may be used for streets and roads under certain conditions. Transportation Demand Management – strategies that result in **TDM** and alternative work schedules. Transportation Improvement Programs – a capital listing of all transportation projects proposed for a region during some period. The projects include highway improvements, transit, rail and bus **TIPs** facilities, high occupancy vehicle lanes, signal synchronization, intersection improvements, freeway ramps, etc. Transit-Oriented Development – a land-use planning tool that **TOD** and ridership. TOD focuses on high-density housing and commercial land-uses around bus and rail stations. **TPP** Transportation Partnership Programs A business model that prioritizes funding based on the actual **Transit Asset** Management (TAM) a state of good repair.

15

TSM

Transportation System Management





Final OVERALL WORK PROGRAM Fiscal Year 2024-25



2020-2024 Caltrans Strategic Plan

Goals

SAFETY FIRST

STRATEGIES:

- Leverage proven practices.
- Accelerate advanced technology.
- Lead safety culture change.
- Partner to reduce speeding-related fatalities and serious injuries.
- Increase collaboration with external organizations to identify and implement best practices, technology, and lessons learned.
- Advance delivery of safety enhancements in, and that are responsive to, the priorities of underserved communities.

CULTIVATE EXCELLENCE

STRATEGIES:

- Foster a work environment that welcomes everyone and resembles the communities we serve.
- Support career progression through professional and leadership development.
- Inspire a values-based culture through an innovative performance-driven workforce.
- Clearly communicate and align expectations at all levels.
- Improve internal and external relationships to create beneficial solutions aligned with Statewide Goals and Objectives.
- Improve, update, or adopt new strategies to advance equity in recruitment, hiring, and promotions.

ENHANCE AND CONNECT THE MULTIMODAL TRANSPORTATION NETWORK

STRATEGIES:

- Use operational strategies and incentives to reduce vehicle miles traveled (VMT) through increased high occupancy modes, active transportation, and other Transportation Demand Management (TDM) methods.
- Improve network operations and invest in networks for walking, cycling, transit, and multimodal trips.
- Better utilize technology and data to create a seamless multimodal travel experience and improve travel demand management.
- Optimize and expand equitable pricing.

STRENGTHEN STEWARDSHIP AND DRIVE EFFICIENCY

STRATEGIES:

- Standardize and modernize our equipment, facilities, technology, and supporting work practices.
- Enhance asset management and decision support tools.
- Develop and implement a methodology to allocate resources to support strategic priorities.
- Promote and implement innovative and creative solutions.
- Enhance diversity, equity, and inclusion for contracting and procurement.

LEAD CLIMATE ACTION

STRATEGIES:

- Develop and start implementing a Caltrans Climate Action Plan that incorporates the CalSTA Climate Action Plan for Transportation Investments.
- Accelerate sustainable freight sector transformation.
- Establish a robust Climate Action program of education, training, and outreach.
- Partner and collaborate to lead on climate action.
- Establish a vehicle-miles traveled (VMT) monitoring and reduction program.
- Engage with communities most vulnerable to climate change impacts to inform development and implementation of Climate Action activities.

ADVANCE EQUITY AND LIVABILITY IN ALL COMMUNITIES

STRATEGIES:

- Avoid, and work to address, transportation-related disparities in underserved communities on all new projects.
- Plan and design transportation facilities to support vibrant livable places, with a focus on addressing the needs and concerns of underserved communities.
- · Collaborate with partner agencies to make equity and inclusion central in funding decisions.

AIR QUALITY/CLIMATE CHANGE

Purpose: To provide guidance and coordinate Department activities in support of the goals and objectives of the Federal and State

Clean Air Acts.

Responsibilities: To work with the federal, state, and local agencies, the public and private sector to reduce congestion and improve air

quality. Participate in the development of air quality conformity, congestion management, and emissions reduction plans.

Activity Description	Work Performed (District)	Product	Funding Source	Completion Date
Participate in SCAG/SANDAG Technical Working Groups (TWG) and other committees with local and regional agency partners that focus on RTP/RTIP/SCS development and strategies.	7, 8, 11, 12	Regional Transportation Plan/Sustainable Communities Strategy (RTP/scs) ultimately the Air Quality Management Plan (AQMP) and the Regional Transportation Improvement Program (RTIP).	SP&R	On-going
Participate in Regional Transportation Plan (RTP) Transportation Conformity analysis.	7, 8, 11, 12	Federally approved RTP/RTIP and amendments.	SP&R	On-going
Participate in SCAG Transportation Control Measures (TCM) Subgroup.	7, 8, 11, 12	Federally approved TCM strategies and approved substitutions, ultimately the AQMP.	SP&R	On-going
Participate in the Transportation Conformity Working Group (TCWG) and the Climate Change Working Group.	7, 8, 11, 12, HQ	Interagency coordination resolving regional conformity issues.	SP&R	On-going
Statewide Air quality conformity coordination.	7, 8, 11, 12, HQ	Share updated requirements, plans.	SP&R	On-going
Track and implement air quality, greenhouse gas policy, & climate change policy and legislation impacts to the State Highway System.	7, 8, 11, 12, HQ	Planning & Project delivery support for air quality conformity and greenhouse gas analysis.	SP&R	On-going
Project specific list for entire region (D8, D11, D12)	7, 11	RTP/SCS ultimately the AQMP and TIP.	SP&R	On-going
Statewide climate change risk assessments to the State Highway System.	7, 8, 11, 12, HQ	Produce Statewide Climate change Vulnerability Assessments and create overall Climate Change Adaptation Plan for the state in relation to the SHS.	SP&R	On-going

FREIGHT TRANSPORTATION SYSTEM

Purpose: To advocate for projects, programs and strategies that will maximize the efficiency of the statewide and regional

multimodal freight transportation system including truck, rail, rail-yards, airports, and seaports and minimize

environmental impacts on affected communities.

Responsibilities: To Identify Districts' priority freight transportation projects, programs, and strategies. Represent Caltrans District on

statewide and interagency freight transportation projects, forums and studies. Manage District freight studies. Build partnerships with internal and external agencies and freight transportation industry. Review and comment on freight-

related capital outlay projects, other planning areas, internal and external plans and studies.

Activity Description	Performed by (District)	Product/Outcome	Funding Source	Completion Date
Participate and/or otherwise contribute to region-based planning efforts that include a focus on freight.	7, 8, 11, 12	Identification of Caltrans interests and priorities.	Various	Ongoing
Communication of freight transportation-related information pertinent to agencies in the SCAG region.	7, 8, 11, 12, HQ.	Provide Caltrans expertise and guidance to agencies in the SCAG region.	various	Ongoing
Assist with coordination and outreach to agencies in the SCAG region with respect to the CaliforniaFreight Mobility Plan (CFMP) and California Sustainable Freight Action Plan (CSFAP)	7, 8, 11, 12, HQ	District based components of Statewide mobility and sustainability plans focused on freight transportation system are supported.	various	Ongoing
Assess inclusion of freight elements in various district-wide and SCAG region-wide documents	7, 8, 11, 12	Up-to-date major freight elements contained in major planning documents of Caltrans and external agencies – DSMP and TSDP.	various	Ongoing
Attend freight-focused meetings/efforts, including but not limited to: CARB Freight Initiative, Joint Regional Counciland Policy Committee Workshop on Cap and Trade Funding, support County-Wide Zero-Based Emission Truck Collaborative	7, 8, 11, 12	CARB Freight Initiative, Cap and Trade Funding, Zero-Based Emission Trucks, CNG, truck technology at seaports, regional warehousing	various	Ongoing
Identify and map priority freight transportation corridors, freight infrastructures, projects and studies.	7, 8, 11, 12	District priority project list, district priority study lists for project initiation documents and district Major Freight Transportation Fact Sheets. Up-to-date displays (maps) on the district freight transportation system.	various	Ongoing
Development and use of big data efforts applied to goods movement.	7,8,11,12, HQ	Use of big-data outputs in various planning and other efforts.	various	Ongoing

LOCAL DEVELOPMENT REVIEW / CALIFORNIA ENVIRONMENTAL QUALITY ACT (LDR/CEQA)

Purpose: To review federal, state, and local planning & proposed development activity which is required of California Department

of Transportation as a legally mandated Local Development Review (LDR) program and pursuant to CEQA Statutes and Guidelines The review is intended to identify potential impacts to state transportation facilities or resources, and to recommend conditions of project approval that mitigate those impacts. These recommendations include sustainable strategies such as housing near employment, a healthy "climate change sensitive" environment, and equally safe access

for both motorized and non-vehicular transportation users.

Responsibilities: To review in a timely and consistent manner all local development proposals and projects. To provide early coordination

of local land use and development with lead agencies which include cities, counties, school districts, redevelopment agencies, utility districts etc. To coordinate these reviews with all appropriate internal functional units such as traffic

operations, design engineers, permits, etc.

Activity Description	Performed by (District)	Product	Funding Source	Completion Date
Coordination meetings with external and internal partners.	7, 8, 11, 12	Early scoping comments.	SP&R	On-Going
Review environmental documents of local development projects for areas of opportunity and impact nexus to State Highway System (SHS).	7, 8, 11, 12	LDR Comment letters and meetings.	SP&R	On Going
Provide Caltrans policy-driven recommendations for local development projects to integrate transportation and land use, such as incorporating multi-modal, complete street, and Active Transportation elements that reduces Vehicle Miles Traveled (VMT) and Greenhouse Gas (GHG)	7, 8, 11, 12	LDR Comment letters and meetings.	SP&R	On-Going
Geo-based Tracking System.	7, 8, 11, 12	GIS based software to track development.	SP&R	On-Going
Review General, Specific, and community plans, Tract Map Plans, RTP.	7, 8, 11, 12	Consistency with Caltrans Guidelines & requirements.	SP&R	On-Going
Develop 'Fair Share' Traffic Mitigation Agreements for cumulative impacts to the SHS.	7, 8, 11, 12	Mitigation dollars for future SHS improvement in project area.	SP&R	On- Going

LOCAL DEVELOPMENT REVIEW (LDR) / HIGH SPEED RAIL (HSR)

Purpose:

The California High-Speed Rail Project is a high-speed rail system in the state of California headed by California High-Speed Rail Authority (CHSRA). Initial funding for the project was approved by California voters On November 4, 2008, with the passage of Proposition 1A authorizing \$9.95 billion in general obligation bonds for the project. Additionally, federal funds for HSR were approved for California with the stipulation that the construction of the project would begin in the Central Valley. The CHSRA is currently tasked with planning, design, environmental review, construction and operation of the project. Upon completion, high-speed trains capable of 200 mph are anticipated to link San Francisco and Los Angeles in as little as two and one-half hours. The planned system would also serve other major California cities, such as Sacramento, San Jose, Fresno, Bakersfield Orange County, the Inland Empire and San Diego.

Responsibilities:

To review high-speed rail project design/engineering documents and actively engage and coordinate with CHSRA in high-speed rail planning project process. Caltrans will perform LDR on all HSR projects to ensure the identification and mitigation of HSR impacts to Caltrans facilities as required under CEQA and NEPA for locations within Caltrans Right of Way.

Activity Description	Performed by (District)	Product	Funding Source	Completion Date
Participate in technical working groups, HSR coordination meetings with Districts 7, 8, 11, and 12 and Caltrans Statewide	7, 8, 11, 12	EIR/EIS Development and Coordination.	State of California Bond	On -going
HighSpeed Train Project meetings where the High-Speed Train System (HSTS) is concerned.		Provide oversight on all work performed by the High-Speed Rail Authority for locations within Caltrans Right of Way.	funds, Federal funds, and TBD.	
California HSR Project (Bakersfield to Palmdale section). California HSR Project (Palmdale to Union Station section). California HSR Project (Union Station to Anaheim section).	6, 7 7 7, 12	Coordinate & Review Maglev System studies & documents.	Private	On-going
California HSR Project (Union Station to San Diego section via the Inland Empire).	7, 8, 11	Participate in Technical Working Groups, public engagement and mitigation monitoring and reporting where the HSTS is concerned.	TBD	TBD

MASS TRANSPORTATION

Purpose:

To assist local agencies in securing state and federal capital grant funds to construct public transportation projects, and administer those grants to ensure proper use of state and federal funds and successful delivery of those transit projects. Mass Transportation also works to promote improved bus service on the State Highway System, transit connectivity, traveler information/trip planning and transit oriented infill development to reduce traffic congestion and greenhouse gas emissions.

Responsibilities:

To implement State Transit Grants Programs (SB-1, STIP, Traffic Congestion Relief Program, Prop. 116, Prop. 1A High Speed Rail and Prop. 1B/State-Local Partnership bonds, federal 5311 rural transit grants; Transportation Development Act (TDA) Program; coordinate Bus Rapid Transit (BRT) and Transit Oriented Development (TOD) proposals with other Caltrans Divisions (Right of Way, Maintenance, Operations, Design); provide planning input on new transit systems under development by partner agencies; provide information on transit-related technologies such as 21st Century streetcars, congestion pricing strategies and transit mitigations for proposed developments that impact state highway facilities.

Activity Description	Performed by (District)	Product	Funding Source	Completion Date
Administer state & federal grants transit capital projects such as SB-1, 5311, STIP, TCRP, Prop. 116, Prop. 1A High Speed Rail and Prop. 1B State Local Partnership bonds, General Fund allocations; TDA Unmet Transit Needs process & other TDA Program duties. Work with the MPOs and RTPAs, as well as the other transit stakeholders, to provide technical assistance and guidance	7, 8, 11, 12	Review project applications, assist grantees with CTC agenda requests, attend quarterly project review meetings, prepare project progress reports, prepare MA/PS for grant administration, review & approve invoices payments, project closeout/audits.	HQ Mass Transportation EA/E-FIS PID: Grants/general Public Trans activities; TCRP; 5311; TDA.	On-going
during the transit project development and nomination process Various Regional and Transit Agency TAC and Board/Commission Meetings. Prepare briefing notes/ minutes for management or represent Caltrans on stakeholder committees for transit opportunities within the State Highway System.	7, 8, 11, 12	CTC, VCTC, Metro, SCRRA, LOSSAN, High Speed Rail, SCAG Transit TAC, PE/Santa Ana Branch R/W TAC, FTA, OCTA, MTS, NCTD, ICTC, SANDAG, TDA, Exposition Construction Authority, Omnitrans, briefing + actions taken notes.		On Going

MASS TRANSPORTATION - continued

Activity Description	Performed by (District)	Product	Funding Source	Completion Date
Transit Innovation Research & Support.	7, 11, 12	Propose/participate in new TOD, BRT, Congestion Pricing transit elements or strategies in the region.		On-Going
Monitor all transit issues and activities in the district region to inform District Programs, plans and projects.	7, 8, 11, 12	Transit strategies analysis at the local and regional level.		On-Going
Review and comment on transit issues during District Local Development Review process.	7, 8, 11, 12	LDR reviews [transit elements/projects], Transit grant program guidelines, TOD projects on State R/W, legislation analysis		On-Going
Park and Ride – Coordination with District Traffic Ops Mobility and Regional Transit Agencies Rideshare Programs to provide alternate transportation strategies within the State Highway System. Operate, maintain, and plan Park and Ride lots within the County. Develop a long range Park and Ride plan that defines strategy to efficiently utilize existing properties.	7, 8, 11, 12,	Strategies to reduce congestion, enhance ridesharing and improve air quality in the regions by operating and maintaining park & ride lots.	Partially funded by Traffic Ops.	On-Going

MODELING

Purpose:

To evaluate the impacts of plans, programs and projects using the SCAG Travel Demand Model and other approved State and Regional Transportation Models. Provide detailed local and region-wide statistics on project impacts for assorted planning documents including traffic studies, environmental reviews and project design. Run simulation programs to assess design alternatives small scale studies.

Responsibilities:

To support the planning activities and project delivery of Caltrans Districts by maintaining, evaluating and running the SCAG Travel Demand Model and other approved State & Regional Transportation Models. Respond to requests for statistics related to the current and future performance of the regional transportation system. Participate in regional activities related to the development, maintenance and improvement of the regional models.

Activity Description	Performed by (District)	Product	Funding Source	Completion Date
Provide oversight to consultants engaged in traffic studies associated with Caltrans Projects as well as traffic studies associated with land development studies for LDR/CEQA.	7, 8, 11, 12,	Evaluate, and confirm that methodologies and underlying assumptions meet standards of practice, are reasonable, and conform to FHWA guidelines for such studies.		On-going
Evaluate needs of new interchanges resulting from forecasted demand.	7, 8, 11, 12,	Regional, Corridor Plan and Project level support data.		On-going
Participate in SCAG Modeling Task Force Committee.	7, 8, 11, 12,	Quarterly progress report, contracts review, technical issues regarding modeling methodologies and techniques.		On-going
Conduct Model Runs to assess project impacts and changes. Model Analysis.	7, 8, 11, 12,	Analysis tools for project impacts, changes in travel demand, changes in overall system performance such as in Vehicle Miles Traveled (VMT), Vehicle Hours traveled (VHT), & the generation of travel demand data needed to assess the environmental quality and impacts of the projects.		On-going
Model analysis; Model improvement; serving on model related proposal evaluation committees at SCAG, SANDAG, and County Transportation Commissions.	7, 8, 11, 12,	Analysis tools, growth factors on state highways. Evaluate and confirm methodologies of regional model.		On-going
Evaluate project efficiency across all facilities (general purpose, HOV, Toll, Truck climbing, transit/rail)	7, 8, 11, 12,	Performance statistics of the projects.		On-going
Participate in Regional and Local Transportation Advanced Planning Activities.	7, 8, 11, 12	Early technical analysis & review of regional & local transportation plan, and project requirements.		On-going

PROJECT STUDIES

Purpose: To meet the transportation needs of tomorrow by producing high quality Project Initiation Documents and by conducting Special

Studies in cooperation with our Internal and External Partners to provide a safe, sustainable, integrated and efficient transportation

system to enhance California's economy and livability.

Responsibilities: Deliver the 2-year SHOPP PID Workplan. Prepare and provide Caltrans accurate and professional PID Documents. Manage the PID

Workplan and Program resources. Coordinate preparation of the PID with various functional units. Provide Independent Quality Assurance (IQA) for the development of PID by local agencies & private developer's sponsored projects on the State Highway System. Coordinate with Asset Management to develop Workplan which will achieve District performance targets in the SHOPP Ten Year Book.

Coordinate with Programming to ensure PID are complete, accurate and delivered in a timely manner to facilitate programming of

projects into the SHOPP. Prepare feasibility and special studies as needed.

Activity Description	Performed by	Product	Funding Source	Completion
	(District)			Date
Develop Project Initiation Documents (PID) by determining	7, 8, 11, 12	Project Initiation Documents (PID)	SHA or Local	On-going
purpose and need for the project. Develop alternatives,			Reimbursement	
project scope, budget, schedule and programming for				
proposed projects. Provide IQA for the development of PIDs				
for Local & Regional Agencies and Private Developer				
sponsored projects on SHS.				
Program manager for 40.50 Program for the District.	7, 11, 12	Allocation and monitoring of Department	SHA	On-going
		resources under the 40.50 program		
Participate in Regional and Local Transportation Advanced	7, 8, 11, 12	Early technical analysis & review of regional &		On-going
Planning Activities.		local transportation plan, and project		
		requirements.		
Prepare Internal Feasibility Studies and provide IQA of	11, 12	Feasibility Studies	SHA	On-going
feasibility studies developed by others.				
County Transportation Commission Feasibility Studies	8, 11, 12	Evaluate multi-modal options and recommend		On-going
coordination and analysis.	-, ,	strategies.		
Partner with LAMTA, VCTC, OCTA, SANDAG, ICTC, RCTC &	7, 8, 11, 12	Creation of PSRs, PRs, PSSRs and others as		On-going
SANBAG regarding Project Development Initiation and		required		
Coordination Activities				

REGIONAL PLANNING/SMART MOBILITY

Purpose:

To prepare and provide for the region's mobility in a fiscally and environmentally responsible manner that is consistent with the needs and preferences of the communities within the region and promotes community identity.

A departmental initiative that focuses on the integration of land use and transportation planning activities to encourage the incorporation of safe, sustainable, integrated and accessible transportation system values into local and internal planning.

Responsibilities:

To conduct long-range (20+ years), area-wide planning that is developed through a joint effort by the Metropolitan Planning Organization (MPO), state, federal, regional and local agencies, public entities, private and community based organizations, and individuals working together to identify future regional transportation needs. Administer and monitor the MPO's Overall Work Program (OWP); manage and process Grants of both Caltrans and SCAG Compass Blueprint projects; and coordinate Planning Professional Development. To function as the Department's resource center for subjects such as Smart Growth and Livable Communities, and Complete Streets.

Activity Description	Performed by (District)	Product/Outcome	Funding Source	Completion Date
Administer Southern California Association of Government (SCAG) and SANDAG Overall Work Programs (OWP) and their related products.	7, 11	Federally approved OWP that lists projects for the SCAG region.	SP&R, FHWA, 5303	On-going
Manage Statewide Transportation Planning Grant Program for Partnering Grants, & Grant Projects.	7, 8, 11, 12	Sustainable Communities, Strategic Partnership, and Adaptation Planning Grant Proposal Awards.	SB1, FHWA, 5304	On-going
Manage and update District Invoice Tracker to verify fund use eligibility and oversee requests for reimbursement.	7. 12	District Invoice Trackers and verified reimbursements for transportation planning projects.	SP&R	On-going
Contribute to the development of the Regional Transportation Plan (RTP).	7, 8, 11, 12	Regional Transportation Plan and Sustainable Communities Strategic Plan. Air quality conformity and greenhouse gas analysis.	SP&R	On-going
Fiscal year end Overall Work Program (OWP) Final Products	7, 11	End-of-Year contracted project deliverables and District 7 library.	SP&R	On-going

REGIONAL PLANNING/SMART MOBILITY - continued

Activity Description	Performed by (District)	Product/Outcome	Funding Source	Completion Date
Involved with development and maintenance of a Statewide Transportation Projects Inventory (STPI). A multimodal Geographical Information System (GIS) mapping tool that displays planned and programmed transportation projects in California.	7, 8, 11, 12, HQ	Partnership with external agencies for integrated regional and interregional transportation projects. Meets Senate Bill 391.		On-going
Participate in Technical Advisory Committees for Complete Streets, Active Transportation, Bicycle & Pedestrian facilities of various agencies.	7, 8, 11, 12, HQ	A transportation facility that is planned, designed, operated, and maintained to provide safe mobility for multi modal users, pedestrians, transit riders, and motorists.	SP &R	On-going
Promote Livable Communities, Smart growth; Complete Streets, Environmental Justice, and Public Participation strategies in both external and internal Land Use/Transportation planning processes.	7, 8, 11, 12	Improve project & plan delivery; early and continuous stakeholder & partnering; advocatethe integration of strategic planning and livablecommunity concepts; participation in technical advisory committees.	SP&R	On-going
Support Smart Mobility which includes Complete Streets, and Active Transportation Planning	7, 8, 11, 12	Caltrans goal for safe, sustainable, and accessible mobility for all users		
Coordinate development of California Transportation Plan 2050.	7, 8, 11, 12, HQ	California Transportation Plan 2050	SP&R	On-going
Complete Streets, Context Sensitive evaluation of State HighwaySystem transportation issues, locations and opportunities identified by local jurisdiction, region, state and others to develop solutions that improve the system.	7, 8, 11, 12,	Early coordination with regional, local and community group stakeholders. Provide solutionsto issues impacting state and local jurisdictions.	SP&R	Ongoing
Early Analysis of Regional & Local Transit, Bike or PedestrianPlans and Strategies	7, 8, 11, 12,	Strategic Long Range Planning Document & Project Management Development List. DistrictAnalysis determines impacts or opportunities within the State Highway System.		On-going
Preparation of District Caltrans Active Transportation Plan	7, 8, 11, 12	Phased implementation needs-based list for projects		Completed
Quarterly District 11 Bicyclist and Pedestrian (BPAC) meetings	11	Stakeholder engagement and communication for bicycle and pedestrian issues in D-11	SP&R	On-going

SYSTEM PLANNING

Purpose: To provide the basis for an effective transportation decision-making process; this is responsive to the public demand for

mobility of people, goods and information.

Responsibilities: To Identify, analyze and display transportation problems on a consistent statewide basis to enable fully informed decisions

on the programming of system improvements and on system operations and maintenance.

To allow department management to make short-term decisions that are consistent with long term objectives.

Communicate with the public on levels of transportation service, which the State can or cannot provide.

System Planning is Caltrans long-range transportation planning process. Both multi-modal and multi-jurisdictional, the planning process includes evaluating and recommending for programming improvements to the State transportation

system.

Activity Description	Performed by (District)	Product	Funding Source	Completion Date
Priority determination of projects District-wide for major	7, 8, 11, 12	The latest District System Management Plan		Due every
Caltrans documents		(DSMP), State Highway Operations and		alternate year /
		Protection Program (SHOPP). Transportation		On-going
		System Development Plan (TSDP) and		
		Interregional System Management Plans (ITSP),		
		of planned and programmed or partially		
		programmed transportation projects. DSMP		
Consequence to a National del Constitue	0.42	project listing, Monster list etc.		0
Comprehensive Multimodal Corridor	8, 12	Preliminary Planning document that identifies		On-going
		the existing and future route conditions as well as future needs for each route on the SHS.		
Plans (CMCP)	7, 11	The goal of the Comprehensive Multimodal		On-going
Fidils (Civice)	7, 11	Corridor Plan is to develop a strategy and		On-going
		identify a list of transportation projects that will		
		reduce greenhouse gas emissions, improve		
		livability, and reduce congestion through		
		increased multi-modal options, technological		
		advancements, and operational improvements		
		along a transportation corridor. The document is		
		produced in collaboration with internal and		
		external partners, as well as the public via		
		engagement processes.		

CALTRANS PLANNING ACTIVITIES Districts 7, 8, 11, 12

	<u> </u>	13 7, 0, 11, 12		
Conduct System Planning/Transportation Concept Summaries	7, 8	Comprehensive Multimodal Corridor Plan Fact Sheets, Transportation Concept Report Fact Sheets	SP&R	Ongoing
Identify & discuss inter-county planning issues for long-range Eastern California Transportation Corridors.	6, 8, & 9, Kern COG, Inyo & Mono RTPA's & SANBAG	Eastern California Transportation Planning Partnership.	SP&R, local	On-going
Participates in policy implementation and technical advisory committee with outside agency.	7, 8, 11, 12	Southern California System Management Plan (SCSMP).	SP&R	On-going
Regional Corridor Studies analysis.	11, 12, OCTA, local agencies	Analysis and recommendations for transportation strategies that compliment and/or enhance the operation of the State Highway System.		On-going
Participates in policy implementation and technical advisory committee.	7, 8, 11, 12	Southern California System Management Plan (SCSMP).	SP&R	On-going
District 8 Relinquishment Study, Phase 2: Conventional highways that no longer serve regional and inter-regional traffic are being investigated for their potential relinquishment to the local agencies.	8	Initiation of PSSRs for the relinquishment of relevant highways.	SP&R	On-going
	7, 8	Proposed Relinquishment List. Relinquishment Assessment Reports (RAR)		On-going
Participate in development of County Congestion Management Plan policy.	7, 8, 12	Traffic congestion relief policy document	Prop. 1A&1B, STIP, CMIA, MAP- 21	On-going
GIS support for System Planning Documents	7, 11, 12	Maps for all Planning documents		On-going
Contribute information to relinquishment functions in the District	7, 11, 12	Proposed relinquishment list; Relinquishment Assessment Reports (RAR).		On-going
Generate TPSIS forms for SHOPP Projects	7, 8, 11, 12	Planning document that proposes holistic Asset Management-based approach to SHOPP projects, Pre-PID.	SP&R	On-going
Relinquishments	7, 8, 11, 12	Relinquishment of highways that serve local circulation, not interregional or regional trips	SP&R	On-going

CALTRANS PLANNING ACTIVITIES Districts 7, 8, 11, 12

TRANSPORTATION SYSTEM INFORMATION (TSI)

Purpose: To manage and monitor the State Highway Inventory. Act as Caltrans liaison with SCAG, LACMTA, VCTC and local agencies on the

Highway Performance Monitoring System (HPMS) and Functional Classification of The California Road System for Federal funding.

Responsibilities: District 7 California Road System (CRS) Functional Classification coordinators manage the annual update, correction and modification

of the State Highway Inventory. Verify the accuracy of the database and updating the information to include new facility

improvements or deletion of relinquished segments.

Monitor the Highway Performance Monitoring System (HPMS), Interregional Road System (IRRS), Strategic Highway Network (STRAHNET), Truck Routes (TASAS), Scenic Highways, California Freeway and Expressway System, Traversable Routes, and National Highway System (NHS). Review transportation studies, and proposals for compliance with Federal, State, and Local laws and

regulations.

Participate in inter-district and interdisciplinary studies including, but not limited to, the development of alternative corridor plans for

Highway and rapid transit systems.

Activity Description	Performed by (District)	Product	Funding Source	Completion Date
Manage the annual update of the Highway Performance Monitoring System (HPMS) and review local agencies requests for changes to the functional classification of roads.	7, 8, 11, 12	Database and Maps.	SP&R	On-going
Maintain and update data on routes on the State Highway System, including the Freeway and Expressway System, the NHS, IRRS, STRAHNET, Life line Routes, Scenic Highways, and Traversable Routes.	7, 8, 11, 12	Database and Maps.	SP&R	On-going
Update Urban Boundaries, coordinate, recommend and approve revisions to the urban boundaries in the SCAG and SANDAG regions.	7, 8, 11, 12,	Delineation of updated Urban boundaries in the SCAG region, database and maps.	SP&R	On-going
Assist in the development and revision of Information Management Systems.	7, 8, 11, 12	HPMS, BMS, PMS, TMS.	SP&R	On-going
Traffic System Network (TSN): Working with TSI group at HQ to update District As- built input in TSN System.	7, 8, 11, 12	Collect "As-Built" data from various sources and input into HQ System.	HQ TSN	On-going
Assist and process local agencies functional road requests. Advise local agencies on FHWA Functional Classification criteria and procedures.	7, 8, 11, 12	FHWA map (CRS maps) are updated	SP&R	On-going
Title VI Element Updates	7, 8, 11, 12	Caltrans Title VI Annual Element is updated	SP&R	Annually

FY 24 - 25 WORK PROGRAM

For Transportation Planning Activities

FOR Los Angeles County Metropolitan Transportation Authority (LACMTA)

Activity Description	Product(s)	Funding Source	Project Budget (FY25)	Estimated Completion Date (current project phase)
Long Range Transportation Plan Update	Draft Short Range Transportation Plan (SRTP) and technical documents, ongoing stakeholder and public engagement	Measure R/M	\$1,120,381	TBD
Goods Movement Strategic Plan	Freight Corridor/Zero Emission Truck Study	Prop A, C, TDA Admin	\$500,000	varies by projects (2023/2024)
North San Fernando Valley BRT Network Improvements	Advanced conceptual engineering, community outreach, and on-going coordination with Metro's NextGen Bus Plan and LA City	Measure M	\$1,625,000	2025
North Hollywood - Pasadena BRT	Project is now in design and construction. Conduct First/Last Mile Plan for a limited number of BRT stations. Project has transitioned to PMO with the exception of FLM activities which will remain under Planning.	Measure R/M/SB1	\$1,315,000	2024
East San Fernando Valley (ESFV) Shared ROW Study	Study of the shared Railroad Right-of-Way between the terminus of the East San Fernando Valley LRT project at Van Nuys Blvd/San Fernando Road and the Sylmar San Fernando Metrolink Station. Modes being evaluated include LRT extension or enhanced Metrolink service.	Measure R/M	\$1,024,360	2024
Southeast Gateway Line (formerly WSAB)	Final EIS/EIR on the Board identified LPA i.e., Slauson/A Line to Artesia 14.5-mile alignment, advanced conceptual engineering, stakeholder engagement and coordination, executed 10 Master Cooperative Agreements (MCAs) with cities and an initial MOU with Union Pacific (UPRR) and Ports of LA and Long Beach and community outreach; Downtown Alignment i.e., Slauson/A Line to LA Union Station Separate Study	Measure R/M	\$1,850,000	Env completion: Summer of 2024 Project Opening: 2035
Metro C Line (Green) Extension to Torrance LRT	Stakeholder meetings, community outreach, technical analysis, and review of comments on Draft EIR to prepare staff recommendation for Locally Preferred Alternative (LPA). Initiate Final EIR & advance following Board selection of LPA.	Measure R/M	\$10,001,280	2025

Activity Description	Product(s)	Funding Source	Project Budget (FY25)	Estimated Completion Date (current project phase)
Eastside Transit Corridor Phase 2 LRT	Recirculated Final EIR, advanced conceptual engineering (15%), first/last mile planning efforts, community outreach; coordination with FTA to initiate NEPA process	Measure R/M	\$6,869,000	Eastside Phase 2 project FEIR by June 2024 and NEPA by 2025
Sepulveda Transit Corridor	CEQA/NEPA environmental analysis and community outreach	Measure R/M	\$8,152,900	2027
Vermont Transit Corridor	Initiated planning and environmental study in October 2023. Also kicked off Community Based Organizations (CBO) Partnering Strategy, partnering with at least 30 CBOs. Currently meeting with key stakeholders, including community leaders, elected officials, and CBOs. Will hold general public/community meetings in mid to late March.	Measure M	\$13,200,000	2025
K Line Northern Extension	Initiation of environmental clearance process, EIR scoping meetings, community outreach, and conceptual design	Measure R/M	\$16,000,000	2026
Arts District/ 6th Street Station HRT	Continue environmental clearance for EIR, release Draft EIR, conceptual design	City of Los Angeles (TBD)	\$382,000	TBD
LA River Path (central gap)	Continue environmental clearance, select single alternative, community outreach, and stakeholder meetings	Measure M	\$11,091,948	2024 (environmental phase)
Rail-to-River Active Transportation Corridor (Segment B)	Environmental Clearance and 30% design, stakeholder meetings, community outreach.	Local Prop A, C, TDA Admin	\$1,000,000	2024
Rail-to-River Active Transportation Corridor (Segment A)	Design support services during construction of approximately 5.6 miles of bicycle and pedestrian pad Improvements that will include landscaping, fencing, irrigation, lighting, and bioretention planters.	FTA TIGER VII Grant, Measure R, Measure W, LA County ARP Funds, Soil Mitigation Grant, ATP Grant, COLA	\$1,900,000	2024
Active Transportation Policy, Bicycle Program, Bicycle Education Safety Training	Bike locker capital enhancements and bike locker/hub operations and maintenance	Local Prop A, C, TDA Admin	\$2,244,234	2024

Activity Description	Product(s)	Funding Source	Project Budget (FY25)	Estimated Completion Date (current project phase)
Transit to Park Strategic Plan	Strategy for implementation of parks access policy directives; likely to include formation of interagency collaborative for project incubation	Measure M	\$50,000	TBD
Metro Active Transport Program	Metro-Led Conceptual Design for select Metro Active Transport Program (MAT) Cycle 1 projects	Measure R/M	\$250,000	varies by projects (TBD)
First/Last Mile (FLM) planning for planned transit corridors	Complete FLM plans for WSAB, NoHo to Pasadena BRT, and ESP2. Initiate FLM plan for CLET. Negotiate and execute implementation agreements for previously completed plans	Measure M	\$1,000,000	varies by projects (TBD)
Rosecrans Marquardt Grade Separation	Bid documents, design approvals, advance utility relocation and right-of-way certification	Measure M, TIGER, STIP, SB1 TCEP, CPUC Prop 190, CHSR Prop 1A	\$4,541,793	2025
Antelope Valley Line Project	100% Design	Measure M, TIRCP	\$25,000,000	December 2024
1-405 Sepulveda Pass (Phase 1) ExpressLanes Project	PA/ED, 30% design, ConOps, Investment Grade Traffic and Revenue Study, and public engagement	Measure M	\$10,268,000	2024
I-105 ExpressLanes project	Complete design; prepare construction document, begin construction early 2024	Measure M	\$20,000,000	2028
I-10 ExpressLanes Extension Project	PA/ED, 30% design, ConOps, Investment Grade Traffic and Revenue Study, and public engagement	Toll Revenue	\$11,374,000	2024
Brighton to Roxford Double Track	Design submittals for segments 1, 2 and 4; design approvals. Restart of segment 3 design.	Measure M, Measure R, TIRCP, SB1, LCTOP, FRA 5307	\$6,010,000	2026
High Desert Corridor Rail Service Plan	Final Service Development Plan	Measure M	\$10,400,000	2025
Doran Street Grade Separation	Design submittals, design approvals and advance utility relocations	Measure R, SB1	\$5,220,000	2025

Activity Description	Product(s)	Funding Source	Project Budget (FY25)	Estimated Completion Date (current project phase)
Lone Hill to CP White	Design submittals and approvals	Measure R	\$6,093,547	2024
Complete Streets Policy Update (Training)	Complete streets training modules that provide learning opportunities on complete streets best practices, targeted to our public agency partners	Measure M	\$195,389	FY24-FY27 reccurring annual activity
Transportation Demand Management (TDM) Plan Update	TDM Master Plan document; Comprehensive service map; Trip planning/payment application; Interactive Kiosk enhancement; Mode change educational program	Local	\$1,250,000	2028
Comprehensive Multimodal Corridor Plans	Multimodal Corridor advisor for development of new projects for joint partner with Caltrans for State funding in SB 1 Program.	Prop A, C, TDA Admin	\$500,000	varies by projects (2023/2024)
Street Safety Policy	Annual Report detailing progress on Street Safety Action plan elements. Overall data/data sharing framework.	Measure M	\$500,000	2025
Broadway BRT	RFP anticipated to be released in Spring 2024 for the Countywide BRT Technical Study, looking at Broadway, Atlantic, and an option for Venice corridors. Technical Study will look at feasibility of BRT on these corridors.	Measure M	\$2,850,000	TBD
North Hollywood-Burbank Pasadena Rail Feasibility Study	ndena Rail Feasibility Feasibility Study		\$1,000,000	TBD
Long Beach to East LA Corridor (710 South) Task Force	East LA Task Force created to develop a community-supported, regionally significant, multimodal investment plan to address the needs of the corridor.		\$500,000	TBD
Continue the development of the SR-710 North Mobility Improvement Projects (MIPs) development, following the Board's adoption of the Transportation System Management/Transportation Demand Management (TSM/TDM) Alternative in 2017 in lieu of a constructing a tunnel to close the freeway gap and to bring relief to affected SR710 Corridor cities.		Measure R/Fed/State	\$3,000,000	varies by project (TBD)

Activity Description	Product(s)	Funding Source	Project Budget (FY25)	Estimated Completion Date (current project phase)
I-605 Corridor Improvement Project	Improve safety, operations, person throughput. Enhance regional connectivity, multimodal and local connections, and access. Evaluate multi-modal improvement alternatives	Measure R	\$6,000,000	TBD
I-405 from I-110 (Main St) to Wilmington	Improve freeway operations and safety. Spans across both directions of I-405 through construction of auxiliary lanes between on- and off-ramps to improve merging and diverging vehicle movements. Includes mutlimodal/Complete Streets improvements at ramp termini and local streets.	Measure R	\$1,700,000	2025
I-405 Auxiliary Lanes - I- 105 to Artesia	Improve safety and operations by reducing freeway conflicts at high congestion on/off ramp locations. Northbound and Southbound Auxiliary lane improvements between freeway on/off ramps within Caltrans Right of Way	Measure R	\$4,000,000	2025
VMT Study (Metro Vehicle Miles Traveled Mitigation Program)	Metro is developing a framework to mitigate VMT impacts from highway improvement projects on the State Highway System (SHS) in Los Angeles County. SB 743 requires projects to mitigate or reduce total project generated automobile travel to meet the State's emissions reductions goals. Program will identify multimodal elements to incorporate into highway projects or fund alternative projects/programs to reduce VMT and currently correlated greenhouse gas (GHG) emissions.		\$354,000	2024
WB SR-91 Shoemaker to Alondra Improvements	Improve operations and safety along WB-91 and at the SR- 91/I-605 interchange. Include auxiliary lanes, one mixed flow lane, and associated ramp improvements	Measure R /TCEP/RIP	\$200,000	2026
SR-91 Acacia Court to Central Avenue Improvements	Addresses traffic congestion/safety issues caused by closely spaced on/off ramps. Proposed Collector/Distributor Road on both directions of SR-91. Improvements on interchanges & mainline.	Measure R	\$150,000	2024
I-605 Valley Boulevard Interchange Improvements	Improve mobility; reduce congestion, weaving conflicts, ramp queuing, accidents. Reconfigure and modify on/off ramps at interchange to alleviate mobility constraints,		\$1,288,000	2024

Activity Description	vity Description Product(s)		Project Budget (FY25)	Estimated Completion Date (current project phase)
SR-14 Improvements – North County	Address traffic safety concerns (higher than state average accident rates). Improvements may include lane additions (where there are gaps), realigning ramps, widening structures, constructing retaining walls and modifying drainage	Measure R/M	\$2,160,000	2026
Doran Street Grade Separation ATP	Design submittals and approvals	Measure R	\$2,500,000	2025
Chatsworth Station ADA	Design submittals, approvals, advance utility relocation, bid documents, change notices, and submittals	Measure R	\$3,250,000	2025
Ramona Boulevard Grade Separation PSRE	Design submittals and approvals	Measure R	\$500,000	2025
San Gabriel Valley Feasibility Study for SR- 60 Corridor	Completion of the San Gabriel Valley Feasibility Study for SR 60 Corridor	Measure R/M	\$800,000	2025

FOR: Orange County Transportation Authority (Name of Organization/Agency)

Climate Adaptation and Sustainability Plan (Follow up) Zero-Emission Infrastructure & Roll-Out Plan OC Transit Long-term transit plan Transit Service Analysis Chokepoint Study Bus/Rail Interface Plan Human Services Transportation Plan 2028 Olympics Service Plan Harbor BRT Microsimulation Strategic Rail Planning Support Substainability Plan (S150,000 Jun 2026 STIP PPM \$400,000 Jun 2026 STIP PPM \$400,000 Apr 2025 STIP PPM \$350,000 Apr 2025 STIP PPM \$300,000 May 2025 STIP PPM \$300,000 May 2025 STIP PPM \$135,000 Jul 2025 Service Plan Local \$175,000 Jun 2025 Service Plan Local \$250,000 Aug 2025 Strategic Rail Planning Strategic Plan Local \$250,000 Aug 2026 Support Studies South Coast OC LOSSAN Rail Corridor	Activity Description	Product(s)	Funding Source	Estimated Cost	Estimated Completion Date
Adaptation and Sustainability Plan (Follow up) Zero-Emission Infrastructure & Roll-Out Plan OC Transit Long-term transit plan Transit Service Analysis STIP PPM Salon,000 Apr 2025 Chokepoint Study Bus/Rail Human Services Transportation Plan Plan Service Plan Human Service Plan Harbor BRT Microsimulation Strategic Rail Planning Studies Rail Planning Sustainability Fig. 1. Service Plan Local \$350,000 May 2025 Strategic Rail Strategic Plan Local \$350,000 Jul 2025 Strategor Rail Strategic Plan Local \$350,000 Jun 2025 Strategor Rail Strategic Plan Local \$350,000 Aug 2025 Strategor Rail Planning Strategic Plan Local \$350,000 Jul 2026 Studies South Coast OC LOSSAN Rail Study STBG/ Local \$250,000 Apr 2026	•	• • •			
Sustainability Plan (Follow up) Zero-Emission Infrastructure & Roll-Out Plan OC Transit Vision Transit Chokepoint Study Bus/Rail Human Services Transportation Plan 2028 Olympics Service Plan Harbor BRT Microsimulation Strategic Rail Planning Study Sustainability & Roll-Out Plan STIP PPM \$400,000 Jun 2026 STIP PPM \$350,000 Apr 2025 STIP PPM \$300,000 May 2025 STIP PPM \$135,000 Jul 2025 STIP PPM \$135,000 Jul 2025 Service Plan Local \$175,000 Jun 2025 Service Plan Local \$350,000 Aug 2025 Microsimulation Strategic Rail Planning Strategic Plan Rail Planning Studies South Coast OC LOSSAN Rail STIP PPM \$135,000 Jul 2026 Local \$350,000 Aug 2025 Aug 2026 Studies		•	JIIF FFIVI	3130,000	Juli 2020
Plan (Follow up) Zero-Emission Infrastructure Roll-Out Plan OC Transit Vision Transit Chokepoint Study Bus/Rail Human Services Transportation Plan 2028 Olympics Service Plan Harbor BRT Microsimulation Strategic Rail Planning Study Salon,000 STIP PPM Salon,000 Apr 2025 STIP PPM Salon,000 May 2025 STIP PPM Salon,000 Jul 2025 Service Plan Local Salon,000 Aug 2025 Microsimulation Strategic Rail Planning Strategic Plan Rail Planning Studies South Coast OC LOSSAN Rail Study STIP PPM Salon,000 Apr 2026 Studies STIP PPM Salon,000 Aug 2025 Studies STIP PPM Salon,000 Aug 2025 Studies STIP PPM Salon,000 Aug 2025 Studies Salon,000 Aug 2026	•	l lan			
Zero-Emission Infrastructure & Roll-Out PlanInfrastructure & & Roll-Out PlanSTIP PPM\$400,000Jun 2026OC Transit Vision Transit Chokepoint StudyLong-term transit planLocal\$350,000Apr 2025Chokepoint StudyService AnalysisSTIP PPM\$300,000Nov 2026Bus/Rail 	•				
Infrastructure & Roll-Out Plan OC Transit Vision Transit Chokepoint Study Bus/Rail Human Services Transportation Plan 2028 Olympics Service Plan Harbor BRT Microsimulation Strategic Rail Plan Rail Planning Support Sudy R Roll-Out Plan Local S350,000 Apr 2025 STIP PPM S300,000 May 2025 Mov 2026 STIP PPM S135,000 Jul 2025 STIP PPM S135,000 Jul 2025 STIP PPM S135,000 Jun 2025 Service Plan Local S175,000 Jun 2025 Service Plan Local S350,000 Aug 2025 Microsimulation Strategic Rail Plan Rail Planning Support Studies South Coast OC LOSSAN Rail Service Plan Service Plan STIP PPM S135,000 Jul 2025 Jul 2026 Aug 2026 Strategic Plan Strategic Plan Str		Infrastructure	STIP PPM	\$400,000	Jun 2026
OC Transit Vision Transit Chokepoint Study Bus/Rail Human Services Transportation Plan 2028 Olympics Service Plan Harbor BRT Microsimulation Strategic Rail Plan Rail Planning Rail Planning Rail Planning South Coast OC LOSSAN Rail Local STIP PPM \$350,000 Nov 2026 \$300,000 Nov 2026 \$300,000 May 2025 STIP PPM \$135,000 Jul 2025 \$175,000 Jun 2025 \$350,000 Aug 2025 Aug 2025 \$250,000 Aug 2026 \$250,000 Aug 2026 \$350,000 Aug 2026 \$250,000 Aug 2026 \$350,000 Aug 2026 Studies	Infrastructure &	& Roll-Out Plan		,	
Visiontransit planService AnalysisSTIP PPM\$300,000Nov 2026Chokepoint StudyService AnalysisSTIP PPM\$300,000May 2025Bus/Rail Interface PlanService PlanLocal\$300,000May 2025Human Services Transportation PlanTransportation PlanSTIP PPM\$135,000Jul 2025Transportation PlanPlanLocal\$175,000Jun 2025Service PlanLocal\$350,000Aug 2025MicrosimulationStrategic PlanLocal\$350,000Jul 2026Strategic Rail PlanTechnical StudiesLocal\$250,000Aug 2026SupportStudiesSTBG/ Local\$2,100,000Apr 2026LOSSAN RailStudySTBG/ Local\$2,100,000Apr 2026	Roll-Out Plan				
Transit Chokepoint Study Bus/Rail Interface Plan Human Services Transportation Plan 2028 Olympics Service Plan Harbor BRT Microsimulation Strategic Rail Plan Rail Planning Support Sudy Service Analysis Local STIP PPM \$300,000 May 2025 May 2025 STIP PPM \$135,000 Jul 2025 \$175,000 Jun 2025 \$250,000 Aug 2025 Aug 2026 Support Studies STBG/ Local \$250,000 Apr 2026 Apr 2026 Apr 2026	OC Transit	Long-term	Local	\$350,000	Apr 2025
Chokepoint Study Bus/Rail Interface Plan Human Services Transportation Plan 2028 Olympics Service Plan Harbor BRT Microsimulation Strategic Rail Plan Rail Planning Rail Planning South Coast OC LOSSAN Rail Service Plan Local STIP PPM \$135,000 Jul 2025 \$175,000 Jun 2025 \$175,000 Aug 2025 \$350,000 Aug 2025 Aug 2026 \$250,000 Aug 2026	Vision	transit plan			
StudyBus/Rail Bus/Rail Interface PlanService PlanLocal\$300,000May 2025Human Services Transportation PlanTransportation PlanSTIP PPM\$135,000Jul 20252028 Olympics Service PlanService PlanLocal\$175,000Jun 2025Harbor BRT MicrosimulationService AnalysisLocal\$350,000Aug 2025Strategic Rail PlanStrategic PlanLocal\$350,000Jul 2026Rail Planning SupportTechnical StudiesLocal\$250,000Aug 2026South Coast OC LOSSAN RailFeasibility StudySTBG/ Local\$2,100,000Apr 2026	Transit	Service Analysis	STIP PPM	\$300,000	Nov 2026
Bus/Rail Service Plan Local \$300,000 May 2025	Chokepoint				
Interface PlanTransportation PlanSTIP PPM\$135,000Jul 2025Transportation PlanPlan\$175,000Jun 20252028 Olympics Service PlanService PlanLocal\$175,000Jun 2025Harbor BRT MicrosimulationService AnalysisLocal\$350,000Aug 2025Strategic Rail PlanStrategic PlanLocal\$350,000Jul 2026Rail Planning SupportTechnical StudiesLocal\$250,000Aug 2026South Coast OC LOSSAN RailFeasibility StudySTBG/ Local\$2,100,000Apr 2026					
Human Services Transportation PlanTransportation PlanSTIP PPM\$135,000Jul 20252028 Olympics Service PlanService PlanLocal\$175,000Jun 2025Harbor BRT MicrosimulationService AnalysisLocal\$350,000Aug 2025Strategic Rail PlanStrategic PlanLocal\$350,000Jul 2026Rail Planning SupportTechnical StudiesLocal\$250,000Aug 2026South Coast OC LOSSAN RailFeasibility StudySTBG/ Local\$2,100,000Apr 2026	•	Service Plan	Local	\$300,000	May 2025
Transportation Plan 2028 Olympics Service Plan Harbor BRT Service Analysis Local \$350,000 Aug 2025 Microsimulation Strategic Rail Planning Technical Studies South Coast OC LOSSAN Rail Plan Local \$350,000 Aug 2025 Local \$350,000 Jul 2026 Aug 2026 \$250,000 Aug 2026 \$250,000 Aug 2026 \$27,100,000 Apr 2026	Interface Plan				
PlanService PlanLocal\$175,000Jun 2025Service PlanService AnalysisLocal\$350,000Aug 2025Harbor BRT MicrosimulationStrategic Rail PlanLocal\$350,000Jul 2026Rail Planning SupportTechnical StudiesLocal\$250,000Aug 2026South Coast OC LOSSAN RailFeasibility StudySTBG/ Local\$2,100,000Apr 2026			STIP PPM	\$135,000	Jul 2025
2028 Olympics Service PlanService PlanLocal\$175,000Jun 2025Harbor BRT MicrosimulationService Analysis MicrosimulationLocal\$350,000Aug 2025Strategic Rail PlanStrategic PlanLocal\$350,000Jul 2026Rail Planning SupportTechnical StudiesLocal\$250,000Aug 2026South Coast OC LOSSAN RailFeasibility StudySTBG/ Local\$2,100,000Apr 2026		Plan			
Service Plan Harbor BRT Microsimulation Strategic Rail Plan Rail Planning Support South Coast OC LOSSAN Rail Service Analysis Local \$350,000 Aug 2025 \$350,000 Jul 2026 \$350,000 Aug 2026 \$250,000 Aug 2026 \$250,000 Apr 2026					
Harbor BRT Service Analysis Local \$350,000 Aug 2025 Microsimulation Strategic Rail Planning Technical Studies South Coast OC LOSSAN Rail Service Analysis Local \$350,000 Jul 2026 Local \$250,000 Aug 2026 \$250,000 Aug 2026 \$250,000 Aug 2026 \$250,000 Apr 2026	, .	Service Plan	Local	\$175,000	Jun 2025
Microsimulation Strategic Rail Strategic Plan Local \$350,000 Jul 2026 Plan Rail Planning Technical Studies South Coast OC LOSSAN Rail Strategic Plan Local \$250,000 Aug 2026 \$250,000 Aug 2026 \$250,000 Aug 2026 \$250,000 Aug 2026 \$250,000 Apr 2026					
Strategic Rail Strategic Plan Local \$350,000 Jul 2026 Rail Planning Technical Local \$250,000 Aug 2026 Support Studies STBG/ Local \$2,100,000 Apr 2026 LOSSAN Rail Study STBG/ Local \$2,100,000 Apr 2026		Service Analysis	Local	\$350,000	Aug 2025
PlanLocal\$250,000Aug 2026SupportStudies\$250,000Aug 2026South Coast OC LOSSAN RailFeasibility StudySTBG/ Local STBG/ Local\$2,100,000Apr 2026				40-000	
Rail Planning Technical Local \$250,000 Aug 2026 Support Studies South Coast OC LOSSAN Rail Study STBG/ Local \$2,100,000 Apr 2026	-	Strategic Plan	Local	\$350,000	Jul 2026
Support Studies South Coast OC Feasibility STBG/ Local \$2,100,000 Apr 2026 LOSSAN Rail Study		-		¢252.000	1 2026
South Coast OC Feasibility STBG/ Local \$2,100,000 Apr 2026 LOSSAN Rail Study	_		Local	\$250,000	Aug 2026
LOSSAN Rail Study			CTDC/LassI	¢2.400.000	A 2026
		•	21RG\ rocal	\$2,100,000	Apr 2026
COLLIGO		Study			
Alternatives					
Analysis					

Study ITS Strategic Strategic Plan Local \$150,000 Plan	Jun 2026 Jul 2025
Plan	
	Jul 2025
	Jul 2025
Garden Grove- Active Other Federal / \$3,000,000	
Santa Ana (PE Transportation State Grant	
ROW) Rails to Plan	
Trails Study	1 2027
Active Technical Local \$375,000	Jun 2027
Transportation Studies	
Support Strategie Plan State Crant \$200,000	Fab 2025
Countywide Strategic Plan State Grant, \$200,000	Feb 2025
TDM Strategy STIP PPM Fullerton Park- Joint REAP 2.0 / STIP \$500,000	Dec 2025
, , , , , , , , , , , , , , , , , , , ,	Dec 2025
and-Ride Joint Development PPM Development Evaluation	
·	Doc 2024
	Dec 2024
Transportation Development Center Study Evaluation	
,	Jan 2025
Banning Ranch Network Plan STIP PPM \$100,000 MPAH Network	Jan 2025
Study OC Mobility ConOps Plan REAP 2.0 / STIP \$300,000	Dec 2025
OC Mobility ConOps Plan REAP 2.0 / STIP \$300,000 PPM	Dec 2025
Conceptual Operations	
SR-73 Complete Feasibility Local \$810,000	Jun 2026
Corridor Study	Juli 2020
Feasibility Study	
SR-57 Truck PSR/PDS Local \$770,000	Mar 2025
Climbing Lane	IVIdi 2025
Project	
Initiation	
Document	
Freeway PSR/PDS Local \$1,100,000	Jun 2027
Chokepoint Chokepoint	Juli 2027
Project	
Initiation	
Document	
OC Highway System Plan FHWA STBG \$250,000	Jun 2026
System Study System Flam System Flam System Study	3311 2020

OC Goods	System Plan	STIP PPM	\$200,000	Jun 2026
Movement				
Strategy				
2026 Long-	Long-Range	Local	\$350,000	Aug 2026
Range	Transportation			
Transportation	Plan			
Plan				
Garfield/Gisler	Traffic Study	STIP PPM	\$150,000	Dec 2025
Bridge Traffic				
Study				
On-Call	Technical	STIP PPM	\$250,000	May 2026
Planning	Studies			
Support				

SCAG FY 2024/25 WORK PROGRAM for Transportation Planning Activities Riverside County Transportation Commission (RCTC)

Activity Description	Product(s)	Funding Source	Estimated Cost	Estimated Completion Date
025 – Air Quality and Conformity	Monitor progress of projects in 2020 RTP/SCS; oversee and provide continued support and development of SCS to meet SB 375 goals/targets, prepare and submit RTP amendments. Continue implementation of commuter assistance/multimodal service programs, including Transportation Demand Management (TDM)-based outreach promoting transportation alternatives to commuter and employer markets. Actively participate in SCAG's Transportation Conformity Working Group (TCWG). Monitor timely implementation of Transportation Control Measure (TCM) projects.	Measure A, STIP PPM, LTF, SAFE, state and federal grants	\$4.6M	July 1, 2024 – June 30, 2025 (Ongoing)
030 – Federal Transportation Improvement Program (FTIP)	Facilitate the implementation of the 2024 RTP/SCS and 2023 and 2025 FTIPs by assisting local agencies with project approvals and obligation of federal and state funds for regionally significant projects. Ensure consistency with federal financial constraint requirements for Riverside County projects.	Measure A, STIP PPM, LTF, state and federal grants	\$80k	July 1, 2024 – June 30, 2025 (Ongoing)
050 – Active Transportation Planning	Actively participate in the monitoring of Active Transportation Program (ATP) Cycles 1 through 6 as well as provide support and guidance to local agencies in the delivery of projects. Work with SCAG ATP Subcommittee to review/revise ATP MPO Guidelines for each cycle. Participate in SCAG's Safety and Encouragement	Measure A, STIP PPM and LTF	\$75k	July 1, 2024 – June 30, 2025 (Ongoing)

	Campaign and other related ATP regional efforts.			
080 – Performance Assessment & Monitoring	Continue developing inter/intra regional corridors in accordance with state/federal transportation planning requirements. Continue incident detection, SAFE, and 511 programs. Work with Caltrans to monitor traffic conditions for federal CMP compliance and identify resources for preservation and maintenance of highways.	Measure A, STIP PPM, LTF, SAFE, state and federal grants	\$232k	July 1, 2024 – June 30, 2025 (Ongoing)
095 – Regional Outreach and Public Participation	Maintain outreach efforts to facilitate public input on priority projects and programs. Keep public informed of construction-related impacts, regional programs, habitat conservation, and ongoing funding challenges. Promote working relationships with committees such as the Citizens and Specialized Transit Advisory Committee and news and civic organizations Enhance digital and community engagement delivery methods.	Measure A, STIP PPM, LTF, state and federal grants	\$900k	July 1, 2024 – June 30, 2025 (Ongoing)
130 – Goods Movement	Continue working with partners from the Southern California Consensus Group, SCAG, California Freight Advisory Committee, and the State regarding freight and goods movement issues. Coordinate with partner agencies to apply for funding under the IIJA and SB 1 TCEP programs to improve competitiveness for goods movement projects.	Measure A, STIP PPM, LTF, state and federal grants	\$75k	July 1, 2024 – June 30, 2025
140 – Transit and Rail Planning	Coordinate with transit operators on developing the Short-Range Transit Plans (SRTP) including updating the SRTP process policies and procedures. Integrate all mid- to long-range transit and rail projects and programs into the 2024 RTP/SCS. Coordinate SB 125 allocations and project planning. Coordinate specialized transit	Measure A, LTF, state and federal grants	\$3.5M	July 1, 2024 – June 30, 2025 (Ongoing)

	programs. Continue feasibility studies for additional rail service within Riverside County and advocate for additional rail funding. Continue to work with railroads for additional capacity and increase service frequency. Continue to seek opportunities for reliable operating assistance funds and funding for multimodal plans and projects.			
275 –	Continue work on the Federal	State PPM,	\$950k	July 1, 2024 –
Sustainable Communities	Transit Administration (FTA)	LTF, federal		September 30, 2025
Communities	grant funds for the Transit- Oriented Communities Strategic	grant		2023
	Plan. The Plan will provide			
	corridor-wide policy			
	recommendations, station-level			
	action items, and an update to			
	RCTC's Joint Development			
	Guidelines. It will build off			
	existing planning efforts completed by each city to create			
	a more comprehensive and			
	regional approach to support			
	transit-oriented development			
	throughout the corridor and			
	provide a foundation to guide,			
	and actions to accelerate, public			
	and private investment within a			
	five-mile radius of the stations.			
310 – Planning	Continue advancing southern	Measure A,	\$257k	July 1, 2024 –
Strategy	California's policy interests and	state and		June 30, 2025
Development	planning priorities through	federal grants		(Ongoing)
and	regional, statewide, and national			
Implementation	engagement and advocacy that			
	support funding and regulatory reform for transportation			
	infrastructure project delivery.			
	initiasitacture project derivery.			

FOR: San Bernardino County Transportation Authority (SBCTA)

Activity Description	Product(s)	Funding Source	Estimated Cost	Estimated Completion Date
Growth Forecasting Update – Local Input for 2028 RTP/SCS	Prepare Tier 3 Level Growth Projections for 2028 RTP/SCS	Measure I and Local Transportation Funds	\$25,000	December 2025
Congestion Monitoring Tool Maintenance	Traffic Performance Monitoring System	Measure I and Local Transportation Funds	\$75,000	Ongoing
SBTAM "Plus" Model Update	Finalized Travel Demand Forecasting Model for San Bernardino County	Caltrans Planning Grant	\$25,000	August 2025
Countywide Climate Adaptation Evacuation Route Planning Study	Identify communities with evacuation challenges and start modeling setup	Caltrans Planning Grant	\$400,000	February 2026
Long Range Multimodal Trans Plan (LRMTP)	LRMTP Report Representing SB County's Transportation Vision	Caltrans Planning Grant	\$200,000	August 2025
Countywide Safe Routes to School (SRTS) Program	Program implementation for 57 schools identified in phase II SRTS Plan	ATP, County of San Bernardino SB County Superintendent of Schools, TDA Art 3	\$600,000	June 2025
Smart County Master Plan	Finalize the master plan to better incorporate advanced technology into local services, including transportation.	Funding from County of San Bernardino and Measure I	\$250,000	June 2025
Regional Early Action Program 2.0 (REAP)	Implementation of local housing policies, programs, and projects identified in the housing elements.	Funding from CA Housing and Community Development through SCAG	\$2.3 million	June 2026 (on- hold)
Climate Pollution Reduction Grant (CPRG) Program	Inland Empire MSA lead to develop a climate action plan	US EPA	\$1 million	June 2028

SR-247/62	Coordination with	State-funded	\$1 million	December 2025
Emergency Bypass	Caltrans and	appropriation.		
Study	emergency services to			
	improve response to			
	major incidents in			
	Cajon Pass			
Regional Equity	Implementation of	SBCTA/SBCOG	\$250,000	December 2025
Framework Study	regional equity			
	strategies for San			
	Bernardino County			
TDA Article 3 –	Funding of local active	State	\$3 million	July 2025
SBCTA Bike/Ped	transportation projects			
funding program				
release of call for				
projects				

FY 24-25 WORK PROGRAM

For Transportation Planning Activities

FOR: <u>VENTURA COUNTY TRANSPORTATION COMMISSION</u>

Activity Description	Product(s)	Funding Source	Estimated Cost	Estimated Completion Date
Fare Collection, Automatic Passenger Counting, Automatic Vehicle Locator Data Management	Monthly Fare Usage Report, One-Time Performance Report, Bus Stop Performance Summary	FTA, LTF	\$405,500	June 2026
Regional Transit Planning & Project Prioritization/Evaluation	Financial Constraint Analysis, State of Good Repair Plan, Program Guidelines, SRTP	FTA, LTF	\$1.075,000	June 2026
VCTC Bus System Planning	Monthly Reports, Annual Report, Transfer Point Analysis	FTA, LTF	\$544,000	June 2026
Countywide Transit Outreach	Outreach Informational Products	FTA, LTF	\$636,000	June 2026
Thousand Oaks Transit Planning & Outreach Education	Monthly Performance Reports, Bus Stop Performance Report	FTA, LTF	\$300,000	June 2026

FOR Imperial County Transportation Commission (Name of Organization/Agency)

Activity Description	Product(s)	Funding Source	Estimated Cost	Estimated Completion Date
Planning study for the Forrester Road Corridor & Westmorland Bypass	PSR Forrester Road Corridor	Local Measure D	\$617,500	September, 2024
Operator Audit	Transit	TDA	\$250,000 \$50K Annual	2021-2025
San Diego & Imperial Sustainable Freight Strategy	Freight	STATE	\$315,000	March 2024
Zero- Emission Bus Analysis and Rollout Plan	Transit	TDA Funds	\$125,000	July, 2024
Maintenance Audit	Transit	TDA	\$65,000	Oct 2025
SRTP	Transit	TDA	\$150,000	2025
Comprehensive Operational Analysis	Transit	FTA 5339(a)	\$375,000	2025
Imperial County EV Charging Station Feasibility Study	Planning	CRP	\$150,000	Nov 2025

Los Angeles Department of Transportation (LADOT) Bureau of Transit Programs (Name of Organization/Agency)

Activity Description	Product(s)	Funding Source	Estimated Cost	Estimated Completion Date
130 BYD Battery-Electric DASH Bus Order	130 Battery-electric buses	TIRCP, FTA, Prop A, TCC, LCTOP	\$102,500,000	June 2024
Real-time Arrival Solar Bus Signs	Solar bus signs	FTA, Prop A	\$5,200,000	December 2026
Mobility enhancements and traffic safety in the Los Angeles Promise Zone (ATCMTD)	Bus signal synchronization and prioritization on the DASH Hollywood route, pedestrian safety upgrades	FHWA, Toll Credits, Prop A	\$3,000,000	December 2024
Updated Transit Service Assessment	Revised service routes and schedules	Prop A	\$800,000	June 2026
Washington Bus Maintenance Yard Electrification	Build a microgrid battery storage and charging facility to charge 112 battery electric buses	CEC, Prop A, SB 1 SGR	\$20,000,000	August 2028
Commercial Bus Maintenance Yard Electrification	Install twenty-two (22) DC chargers to charge 44 DC buses	FTA Section 5339 Low No, FTA Section 5307 15%, LCTOP, SB1 SGR, Prop A	\$12,000,000	January 2025
Sylmar Bus Maintenance Yard Electrification	Install fifty (50) DC chargers to charge 100 DC buses	Prop A, SB1 SGR, FTA Section 5307	\$30,000,000	August 2028

Compton Bus Maintenance Yard Electrification	Install (10) AC vehicle chargers	Prop A	\$1,075,000	December 2025
South Yard Purchase and Electrification	Purchase new bus yard and install approx fifty (50) DC chargers to charge 100 DC buses	Unfunded	\$60,000,000	December 2030
Downtown L.A. Layover (AVTA) (16th/Maple) Electrification	Install and operate twenty-four (24) Signet Direct Current (DC) Electric Vehicle (EV) 150kW bus chargers	Section 5307 15% (FY 19), Prop A	N/A - Costs are covered by service Agreement	July 2027
Purchase of electric vans for launch of new LA Now service	Purchase of electric vans to replace cutaway bus fleet.	STEP, Prop A	\$2,200,000	December 2025
Mobility Hubs	Design, construct, operate, and maintain up to thirteen (13) primary mobility hubs and up to eighty-five (85) satellite mobility hubs (this includes bike sharing, car sharing, secure bicycle parking, microtransit service, and interactive kiosks)	FTA Section 5316 JARC, FTA Section 5307 (former CMAQ), Measure M MSP, Bicycle Plan Trust Fund	\$13,000,000	August 2029

FOR: Riverside Transit Agency

Activity Description	Product(s)	Funding Source	Estimated Cost	Estimated Completion Date
A plan to evaluate RTA's service area and identify some of the oldest bus stops that need enhancements to meet ADA requirements.	Phased plan to improve bus stops	To be determined*	\$300,000	To be determined*
In collaboration with Riverside City College and Amalgamated Transit Union, a plan to develop an apprenticeship program for coach operators and mechanics.	Registered apprenticeship program for coach operators and mechanics	To be determined*	\$24,343	To be determined*
A plan to update the Bus Stop Strategic Policy which looks at how to equitably distribute amenities across the service area.	Updated Bus Stop Strategic Policy	FTA, Local	\$300,000	October 2024
A long-term study that reviews RTA's network structure and route-specific performance to provide a comprehensive understanding of market conditions and service performance. Based on the findings, a set of phased recommendations will be developed for the next 10 years. The study will include a bus stop consolidation plan.**	Comprehensive Operational Analysis (COA) – 10 Year Plan	To be determined	\$1,800,00 0	June 2027

^{*}Applied to competitive grants. Pending award announcements. Projects may be postponed until funding sources are identified.
**Bus Stop Consolidation Plan from the FY24 OWP was not completed and will be done with the

COA.

FOR Claremont Dial-a-ride

Activity Description	Product(s)	Funding Source	Estimated Cost	Estimated Completion Date
Update and development of the administrative Strategic Plan	Strategic Plan		30,000	June 2026
Update and development of a 5 year capital plan.	Capital Plan		40,000	June 2026

CITY OF COMMERCE TRANSIT

Activity Description	Product(s)	Funding Source	Estimated Cost	Estimated Completion Date
Update design/	Design and	FTA	\$3,336,725	June 2025
constructions	Construction			
plans for New	Plan			
Zero-Emission				
Transit Facility				
Project				
Update	Route Needs	FTA	\$400,000	June 2028
Comprehensive	Assessment			
Operations	and Bus Shelter			
Analysis plan	Equipment			
	Study			

FOR:	City of Corona
_	(Name of Organization/Agency)

		Funding	Estimated	Estimated Completion
Activity Description	Product(s)	Source	Cost	Date
Expansion and service improvements of Corona Transit's fixed route service.	Service Improvements	FTA & Local (TDA Article 4)	TBD	June 2027
Pilot Microtransit Program	Service Improvements	FTA & Local (TDA Article 4)	\$590,000	June 2027
Bus stop improvement which requires the removal and addition of bus stops for approved service improvements	Bus Stop Improvements & Amenities	FTA, STA, SGR	TBD	June 2027
Installation of technologies to include computer-aided dispatching, automatic vehicle location, automated annunciators, Automated passenger counters, and advance fare payment system	Intelligent Transportation System	FTA & Local (STA)	\$1,300,000	June 2026

FOR	City of Riverside	
·	(1)	

(Name of Organization/Agency)

				Estimated
Activity				Completion
Description	Product(s)	Funding Source	Estimated Cost	Date
Citywide Safe	Individualized	Caltrans	\$790,000	April 2026
Routes To	ped / bike safety	Sustainable		
School Project	action plans &	Transportation		
	reports for each	Planning		
	of the 50 public	Program		
	K-8 schools			
Update to Local	New LRSP or	2023 Safe	\$400,000	TBD
Roadway	Vision Zero Plan	Streets For All		
Safety Plan (or	Document plus	(SS4A) Grant		
develop new	recommendations	Federal Funds		
Vision Zero	to reduce existing	Program		
Plan) +	posted speed			
Citywide Speed	limits citywide			
Limit reduction				
program				
VMT	Develop a VMT	City Funds	\$335,000	December 2024
Mitigation	Mitigation			
Bank, Fees, or	Program to			
Exchanges	streamline			
Program	development			
	projects			
General Plan	Comprehensive	City Funds	\$4,528,446 plus	Summer 2026
Update &	General Plan		15%	
Climate Action	Update including		contingency	
& Adaptation	all			
Plan (CAAP)	required/optional			
	elements and			
	preparation of a			
	new CAAP,			
	associated CEQA			
	documents.			
Update and	Strategic Plan	FHWA, Local	\$300,000	June 2026
development of		Measure A, etc.		
the Strategic				
Plan				

Identify route	Route Needs	FTA	TBD	TBD
needs and	Study			
develop	-			
construction				
strategies				

FOR: CITY OF SIMI VALLEY TRANSIT DIVISION

				Estimated
Activity				Completion
Description	Product(s)	Funding Source	Estimated Cost	Date
Develop	Plan and	CMAQ, TDA	\$80,000	December 2024
implementation	operating rules			
plan for city	for city			
microtransit	microtransit			
demonstration	demonstration			
Support	Analysis of	FTA. TIRCP,	TBD	January 2025
facilities for ZEB	electric charger	TDA		
implementation	needs and site			
	plans for			
	placement of			
	charging facility			
	at bus yard and			
	transit hub			

FOR:	Long Beach Transit – Transit Service Planning	
_	(Name of Organization/Agency)	

Activity Description Examine regional connections in recent expansion area to identify opportunities to refine service to better respond to current	Product(s) Carson Network Integration Study	Funding Source FHWA, Local Measure A, etc.	Estimated Cost \$105,000	Estimated Completion Date September 2023
travel patterns and customer needs. Analysis of post-COVID transit use characteristics and origin-destination travel patterns in conjunction with a passenger survey and community engagement program. A combined data driven, and customer-centric approach will be applied to the study, with special attention to minority and low-income populations and disadvantaged communities.	Comprehensive Operational Analysis (COA) Accompanying community engagement and public outreach program to include surveying and focus groups	FTA 5307	\$600,000	December 2025
Automated Passenger Counter (APC) software replacement is necessary due to APC data processing issues with current aged UTA software. A long-term APC replacement software platform will be procured to streamline APC data processing and quality control. Doing so will ensure accurate and reliable ridership is reported to the FTA in a timely manner while also ensuring we receive ridership data in as timely a fashion as possible.	APC Software Replacement	CA2016-049, CA90-Z053, CA2017-150, CA90-Z232	\$195,100	June 2025

FOR: American Rescue Plan Route Planning Discretionary Grant Funding Selections

CA	City	The City of Culver City will receive funding to analyze its current transit system (Culver CityBus) and develop a roadmap to not only induce post-pandemic ridership recovery, but to build a sustainable bus system that can achieve long term growth.	\$645,750
	Public Transportation	The Long Beach Public Transportation Company will receive funding to study and redesign Long Beach Transit's service routes designed to increase ridership and reduce travel times and to identify opportunities to increase the quality or frequency of service provided to low-income riders and disadvantaged neighborhoods or communities.	\$600,000
CA	Clarita	The City of Santa Clarita will receive funding to analyze pre-pandemic and post-pandemic transit service and develop a plan to restore services to pre-pandemic levels. The proposed plan would identify opportunities to better serve low income and disadvantaged neighborhoods communities while reducing the negative environmental impact to these communities and the region.	\$300,000
	Transit District	The Gold Coast Transit District in Western Ventura County, CA will receive funding to identify areas in Ventura County that were affected by the decrease in service and frequency due to the COVID-19 pandemic, and to benefit disadvantaged or low-income communities and reduce greenhouse gas emissions by developing a plan to increase service frequency and ridership.	\$113,100

^{*} Note: Some projects may not have been presented in the individual transit agency work program.

FY 24-25 WORK PROGRAM

For Planning, Regional Partnership, and Reconnecting Communities & Neighborhoods (RCN) Grant Program

FY 2023 RCN Grant Program Projects

City of Montclair	The City of Montclair will receive funding to design crossings (over/under) for two major barriers that exist along the planned San Antonio Creek Trail: 1) Metrolink Rail line, and 2) at the San Bernardino Freeway (Interstate 10). These barriers exist along the city's planned three-mile San Antonio Creek Multi-Use Trail. The trail will run north to south through the entire length of the city, connecting to the 20-mile regional east-west Pacific Electric (PE) Trail at its northern terminus near the Montclair Transcenter (Transcenter).	\$750,000	
Friends of the Hollywood Cap Park, Inc	The Friends of the Hollywood Central Park (FHCP) will receive funding to propose a cap park over US 101. The Hollywood Central Park (HCP) will rest on an engineered platform that reduces noise, filters vehicle emissions, and captures stormwater while creating a beautiful and accessible green space with amenities selected by the community. The project will build 37.6 acres of park in one of the most park-poor areas of California, bringing the opportunity for safe outdoor play.	\$3,599,760	
County of Los Angeles	The County of Los Angeles will receive funding to include planning efforts to create a freeway cap and green bridge to reconnect bisected Belvedere Park. The proposed project will restore this community asset and create additional open space in this park-poor community.	\$800,000	
City of Los Angeles The City of Los Angeles will receive funding to permanently close Wilshire Blvd. to vehicular traffic from Alvarado St. to Carondelet St., to cede 1.7 acres of park land back to the local community, remove a high injury arterial adjacent to a high concentration of elementary schools, and create new open space in a disadvantaged community.			
City of Long Beach	The City of Long Beach will receive funding to reconnect a community that has long been divided by State Route 91 (SR-91). The Project is a community-driven concept that will transform the SR-91 embankment, underpasses, and nearby streets into a thriving community park space along a two-mile loop that connects both sides of the freeway. The Hamilton Loop will likely include a pedestrian path, protected bike lane, community gardens, carbon-sequestering landscaping, play and fitness equipment, a dog park, picnic areas, and more.	\$1,200,000	
County of Los Angeles	The County of Los Angeles will receive funding to support Metro's Vision 2028 Plan of transforming LA County through regional collaboration. The Project will restore community connectivity by investing in high-quality multimodal transportation options to enable affordable, reliable mobility and access to opportunity.	\$139,000,000	
	The Los Angeles Country Metropolitan Transportation Authority (Metro) in partnership with the California Department of Transportation (Caltrans) and Los Angeles County Department of Public Works, will receive funding to construct a new pedestrian and bicycle overcrossing ("Crossing") of Interstate 710 (I-710) adjacent to the existing Humphreys Avenue vehicle bridge in East Los Angeles, California (East L.A.), in addition to complementary pedestrian safety improvements on roads leading to the Crossing.	\$9,961,500	
Port of Los Angeles	The Port of Los Angeles (POLA), in partnership with the California Department of Transportation (Caltrans) will receive to construct phase of the Port of Los Angeles Rail Mainline/Wilmington Community & Waterfront Pedestrian Grade Separation Bridge. The project consists of a pedestrian bridge over two mainline freight tracks in the Port of Los Angeles. The proposed bridge can accommodate emergency vehicles and connects the Economically Disadvantaged Wilmington community with the Wilmington Waterfront.	\$5,000,000	

^{*} Note: Some projects may not have been presented in the individual transit agency work program.

FY 24-25 WORK PROGRAM For Reconnecting Communities Pilot (RCP) Grant Program

FY 2022 RCP Grant Program Projects

CA	City of	The City of Pasadena will receive funding to support the study of transportation and land use needs	\$2,000,000
	Pasadena	related to the future redevelopment of Pasadena's recently relinquished highway "stub." The three-	
		year planning process, which will include a feasibility analysis and vision planning, will ultimately	
		result in a 710 Northern Stub Site-Specific Plan. The goal is to develop a collaborative plan for the	
		60-acre site that considers redressing historic inequities, while coordinating land use, housing, and	
		transportation needs that are reflective of the city's existing and future population.	

^{*} Note: Some projects may not have been presented in the individual transit agency work program.





900 Wilshire Blvd., Ste. 1700 Los Angeles, CA 90017 Tel: (213) 236-1800 scag.ca.gov

REGIONAL OFFICES

IMPERIAL COUNTY

1503 N. Imperial Ave., Ste. 104 El Centro, CA 92243 Tel: (213) 236-1967

ORANGE COUNTY

OCTA Building 600 S. Main St., Ste. 1143 Orange, CA 92868 Tel: (213) 630-1548

SAN BERNARDINO COUNTY

1170 W. Third St., Ste. 140 San Bernardino, CA 92410 Tel: (213) 630-1499

VENTURA COUNTY

4001 Mission Oaks Blvd., Ste. L Camarillo, CA 93012 Tel: (213) 236-1960

RIVERSIDE COUNTY



The Southern California Association of Governments (SCAG) is the nation's largest metropolitan planning organization and council of governments. To better serve the 19 million residents and 191 cities it represents, SCAG has an office in each of its six member counties: Imperial, Los Angeles, Orange, Riverside, San Bernardino and Ventura. For more information about SCAG call (213) 236-1800 or visit us at scag.ca.gov.